DOCUMENT RESUME

ED 380 000 HE 028 115

AUTHOR Barbett, Samuel F.; And Others

TITLE Basic Student Charges at Postsecondary Institutions:

Academic Year 1993-94. Tuition and Required Fees and Room and Board Charges at 4-Year, 2-Year, and Public Less-than-2-Year Institutions. Statistical Analysis

Report.

INSTITUTION National Center for Education Statistics (ED),

Washington, DC.

REPORT NO ISBN-0-16-045324-0; NCES-94-223

PUB DATE Oct 94

NOTE 165p.; For the 1992-93 report, see ED 365 261.

AVAILABLE FROM U.S. Government Printing Office, Superintendent of

Documents, Mail Stop: SSOP, Washington, DC

20402-9328.

PUB TYPE Statistical Data (110)

EDRS PRICE MF01/PC07 Plus Postage.

DESCRIPTORS Dormitories; *Fees; Food Service; Graduate Study;

Higher Education; In State Students; Out of State Students; Private Colleges; Public Colleges; *Student Costs; *Tuition; Two Year Colleges; Undergraduate

Study

IDENTIFIERS *Integrated Postsecondary Education Data System

ABSTRACT

This report lists the typical tuition and required fees and room and board charges for academic year 1993-94 at more than 5,000 of the 5,700 four-year, two-year, and public less-than-two-year postsecondary institutions in the United States and its outlying areas. Included are tuition and fee charges to in-state and out-of-state students at the undergraduate and graduate levels, along with the costs for room and board and the number of meals per week covered by the board charge. The report includes several tables with national statistics on tuition and required fees. These data are followed by data on tuition and required fees and room and board charges at individual institutions, by state, including: (1) public and private four-year institutions; (2) public and private two-year institutions; and (3) public less-than-two-year institutions. Another table lists tuition and required fees for first-professional degree programs. Data were collected through the 1993-94 "Institutional Characteristics" survey conducted annually as part of the Integrated Postsecondary Education Data System. (JDD)



Reproductions supplied by EDRS are the best that can be made
 from the original document.

NATIONAL CENTER FOR EDUCATION STATISTICS

Statistical Analysis Report

October 1994

Basic Student Charges at Postsecondary Institutions: Academic Year 1993–94

Tuition and required fees and room and board charges at 4-year, 2-year, and public less-than-2-year institutions

U.S. DEPARTMENT OF EDUCATION Of cy of Educational Research and improvement EDUCATIONAL RESOURCES INFORMATION CENTER (ERIC)

- This document has been reproduced as received from the person or organization originating if
- Minor changes have been made to improve reproduction quality
- Points of view or opinions stated in this document do not necessarily represent official OERI position or policy

U.S. Department of Education
Office of Educational Research and Improvement

NCES 94-223



JE 128 115

NATIONAL CENTER FOR EDUCATION STATISTICS

Statistical Analysis Report

October 1994

Basic Student Charges at Postsecondary Institutions: Academic Year 1993–94

Tuition and required fees and room and board charges at 4-year, 2-year, and public less-than-2-year institutions

Samuel F. Barbett
Susan G. Broyles
Martha L. Hollins
Postecondary Education Statistics Division

U.S. Department of Education
Office of Educational Research and Improvement

NCES 94-223



U.S. Department of Education

Richard W. Riley Secretary

Office of Educational Research and Improvement

Sharon P. Robinson Assistant Secretary

National Center for Education Statistics

Emerson J. Elliott Commissioner

National Center for Education Statistics

"The purpose of the Center shall be to collect, analyze, and disseminate statistics and other data related to education in the United States and in other nations."—Section 406(b) of the General Education Provisions Act, as amended (20 U.S.C. 1221e-1).

October 1994

Contact: Susan G. Broyles (202) 219-1359



Foreword

This report lists the typical tuition and required fees and room and board charges for academic year 1993-94 at more than 5,000 of the 5,700 4-year, 2-year, and public less-than-2-year postsecondary institutions in the United States and its outlying areas. Included are tuition and fee charges to in-state and out-of-state students at the undergraduate and graduate levels, along with the costs for room and board, and the number of meals per week covered by the board charge. This information should be especially helpful to students, guidance counselors, and parents in evaluating the basic costs of attending specific postsecondary schools.

Basic Student Charges was prepared by the National Center for Education Statistics (NCES), U.S. Department of Education. The data were collected through the 1993-94 "Institutional Characteristics" survey conducted annually by NCES as part of its Integrated Postsecondary Education Data System.

Paul Planchon
Acting Associate Commissioner
Postsecondary Education Statistics Division

Roslyn A. Korb Chief Institutional Surveys Branch



Acknowledgments

The National Center for Education Statistics (NCES) appreciates the in-depth review of this report by the following adjudication panel members: Charles Andersen, American Council on Education; Marge Machen, National Science Foundation; and the following staff within the Department of Education's Office of Educational Research and Improvement: Norman Brandt, Office of the Deputy Assistant Secretary for Operations (OERI) and Michael Cohen and Charlene Hoffman of NCES. Austin Lin, Systems Analyst (ISB), provided extensive technical support in computer programming and analysis, while Geneva Davis (now retired) added her expertise through maintaining the universe.

Creation of the final database used to generate the institutional listings in this report was accomplished through an interagency agreement with the U.S. Department of Commerce, Bureau of the Census. The staff of the Economic Surveys Division and Governments Division, Bureau of the Census, and a network of state coordinators shared responsibility for data collection and processing, nonresponse followup, and resolution of data inconsistencies. While their names are too numerous to mention here, their time, effort, and commitment toward making this an accurate database are gratefully acknowledged.

The authors of this report are indebted to all the individuals who completed the survey forms and thus provided the information that made this report possible.



Contents

Foreword		Pag
Acknowled	gments	i
Intro :or	1	
Codes Used	I in the Tables	:
Summary S	statistics on Tuition and Required Fees Charged	
by Postsec	condary Institutions	4
Glossary .		16
Introductor	y Tables	
Table A	Tuition and required fees (not weighted by enrollment) charged to full-time, full-year students at public postsecondary institutions, by level of institution, and by student level and residence status: 50 states and the District of Columbia, academic year 1993-94	
		(
Table B	Tuition and required fees (not weighted by enrollment) charged to full-time, full-year students at private, nonprofit postsecondary institutions, by level of institution, and by student level and residence status: 50 states and the District of Columbia, academic year 1993-94	
		(
Table C	Tuition and required fees (not weighted by enrollment) charged to full-time, full-year students at private, for-profit postsecondary institutions, by level of institution, and by student level and residence status: 50 states and the District of Columbia, academic	
	year 1993-94	7
Basic Table	es ·	
Table 1	Basic charges for full-time, full-year students at 4-year postsecondary institutions, by student level and residence status, control of institution, state or other area, and institution: Academic year 1993-94	11
Table 2	Basic charges for full-time, full-year students at 2-year postsecondary institutions, by student residence status, control of institution, state or other area, and institution: Academic year 1993-94	73
m to to a		13
Table 3	Basic charges for full-time, full-year students at public less-than-2-year postsecondary institutions, by student residence status, state or other area, and institution: Academic	
	year 1993-94	133
Table 4	Tuition and required fees for full-time, full-year students in first-professional programs in postsecondary institutions, by program, institution, state or other area, and control of institution.	
	of institution: Academic year 1993-94	145



Introduction

Basic Student Charges at Postsecondary Institutions: Academic Year 1993-94 lists tuition and required fees and room and board charges for academic year 1993-94 at more than 5,000 schools in the United States and its outlying areas. These are the typical charges for these items that a full-time, full-year student should expect to pay to attend the institution. For the benefit of the user, a glossary of terms used in this report appears on page 161.

The student charges listed in this report should be used for reference and comparison purposes only, and not as a quote of actual charges at an institution. Tuition and fees may vary at an institution by student enrollment level or program and allowances should be made for increases that may have taken place since these data were gathered. In addition to these charges, a student should plan for other costs such as books and supplies, laboratory fees, transportation, and personal expenses.

There were 5,691 4-year, 2-year, and public less-than-2-year institutions in the United States and its outlying areas in the 1993-94 Integrated Postsecondary Education Data System (IPEDS) universe; of these, mere than 5,100 responded to the IPEDS 1993-94 "Institutional Characteristics" survey for a response rate of 90 percent. More than 5,000 institutions provided data on basic student charges. The remaining schools either did not respond to the questions or did not offer programs to full-time students and, thus, were not required to respond. Tuition and fees and room and board charges are not imputed for nonrespondents to these items, so all columns are blank for these schools. Nonrespondents are indicated on the listings with a double asterisk (**); schools with no full-time students are also noted (@).

All institutions listed in this report were in operation during the 1993-94 school year. The student charges reported by the institutions were edited for reasonableness and consistency with charges for the previous year (1992-93). Large variations in charges from the previous year were verified with the institution; otherwise, the data were accepted as reported. For institutions that did not remond the previous year, data were accepted as reported although data that appeared questionable were verified with the institution. Zero charges represent actual reported responses.

Organization of this report

Basic Student Charges includes several tables with national statistics on tuition and required fees at postsecondary institutions for academic year 1993-94 (tables A, B, and C). These data are followed by tuition and required fees and room and board charges at individual institutions (tables 1, 2, and 3) and tuition and required fees for first-professional programs (table 4). Table 1 lists public and private 4-year institutions, that is, those offering a bachelor's degree or higher award; table 2 lists public and private 2-year institutions, that is, those offering a postsecondary award of at least 2 but less than 4 academic years; table 3 lists public less-than-2-year institutions, that is, those offering a postsecondary award of less than 2 academic years; and table 4 provides tuition and required fees for first-professional



¹The outlying areas of the United States are American Samoa, Federated States of Micronesia, Guam, Marshall Islands, Northern Mariana Islands, Palau, Puerto Rico, and the Virgin Islands.

programs, by institution.² Private less-than-2-year institutions are not included in this report because the data requested on student charges from these schools are requested by program and thus are not comparable to the academic year data presented in this report.

Schools are listed alphabetically by state in tables 1, 2, 3, and 4 (U.S. Service Schools are listed separately following Wyoming³). Schools in the outlying areas, such as Puerto Rico, follow the state listings. At the beginning of each state and outlying area in tables 1, 2, and 3, the user will note averages for the various student charges. These averages were calculated using data from the respondent institutions only, and no imputations were performed for nonresponse. The state averages reported here may differ from the state averages for all institutions to the degree that respondents are not representative of nonrespondents.⁴ For the convenience of the user, an explanation of the codes used in the tables is provided in the next section of this publication and at the bottom of the last page of each table.

The institutional names in this report were transferred directly from the survey data tape. Thus, names may be abbreviated to accommodate the maximum number of 50 positions for this variable. Branch campuses may be further identified by their city location to aid the user of this report.



²Due to space limitations in this report, private nonprofit and private for-profit institutions are identified only as private institutions in the institutional listings in tables 1, 2, and 3. However, the introductory tables B and C provide selected national statistics on nonprofit and for-profit institutions.

The U.S. Service Schools are listed separately in tables 1 and 2, so that their tuition and fees and room and board charges do not impact on state averages. Their actual locations are as follows: Community College of the Air Force (Alabama); Naval Postgraduate School (California); United States Air Force Academy (Colorado); United States Coast Guard Academy (Connecticut): United States Army Command and General Staff College (Kansas); Uniformed Services University of the Health Sciences and United States Naval Academy (Maryland); United States Merchant Marine Academy and United States Military Academy (New York); and Air Force Institute of Technology (Ohio).

⁴The state/outlying area averages are based on actual institutional charges, that is, they are not weighted by student enrollment at institutions. Combined room and board charges are not included in the calculation of average charges for room and average charges for board.

A small number of institutions provide tuition, room and/or board free of charge. These "zero-dollar charges" were verified with the institution and are included in the calculation of the state/outlying area averages and in the summary statistics in introductory tables A, B, and C. If tuition, room, and/or board data were not provided by an institution (due to voluntary nonresponse or nonapplicability of the item to the institution), these "missing data cases" were not included in the calculation of averages or in the summary statistics.

Codes Used in the Tables

- (H) Found to the left of an institution's name, "(H)" identifies the school as an institution of higher education. That is, the institution is accredited at the college level by an agency or association recognized by the Secretary, U.S. Department of Education.
 - * Many institutions reported a combined room and board charge. The combined charge is listed under "Room" and an asterisk (*) is entered under "Board." Combined charges were not included as part of the calculation of state averages.
- ** Institutions with a double asterisk (**) to the right of their name did not respond to any of the items on student charges. Ninety percent of these institutions were total nonrespondents to the 1993-94 "Institutional Characteristics" survey which collected these data. The remaining ten percent responded to the survey but did not answer any of the items on student charges in this report.
- *** Institutions with a triple asterisk (***) to the right of their name reported tuition and required fees for in-district students that were at least 10 percent lower than the charge to in-state students. Only tables 2 and 3 carry this code, as in-district charges are generally a phenomenon of public 2-year and public less-than-2-year schools.
- (#) Found to the right of a state name or other area, "(#)" indicates that no postsecondary institutions were identified at the 4-year, 2-year, or public less-than-2-year level. Although there may be such institutions in the state or area, they must respond to the "Institutional Characteristics" survey before they can be included in the universe of postsecondary institutions maintained by the National Center for Education Statistics. (Institutions that did not respond to the "Institutional Characteristics" survey were verified to be in operation during the 1993-94 school year.)
- \$\$ Found to the right of the institution's name, "\$\$" indicates that the school has one charge that includes tuition, fees, room, and board.
- V A "V" in the number of meals per week column means that this number varies by student or by meal plan.
- @ Found to the right of the institution's name, the "@" denotes the institution indicated there were no full-time students enrolled, thus no tuition data were to be reported.
- + Indicates that the state average is the average of respondent institutions only. It will differ from the state average for all institutions to the degree that respondents are not representative of nonrespondents.



Summary Statistics on Tuition and Required Fees Charged by Postsecondary Institutions

The summary data on tuition and required fees found in tables A, B, and C are presented to inform prospective students of the wide variation in these charges among different types of institutions. The total cost of attending a postsecondary institution can be significantly reduced by taking tuition charges into consideration when choosing a school. As a general rule, tuition is much lower at public institutions than at private institutions, and public institutions generally offer in-state students lower tuition rates than students attending from out-of-state.

Tuition and required fees at public postsecondary institutions

Public 4-year institutions

Generally speaking, public 4-year institutions charge much lower tuition and required fees to students who attend these schools in the state where they legally reside (table A). For example, in academic year 1993-94 the mean (i.e., average) institutional charge was \$2,479 for an undergraduate student who attended a public 4-year school in the state where he or she legally resided, compared to \$6,366 for an out-of-state student. Average institutional charges to graduate students were also much lower for in-state residents than for out-of-state residents (\$2,735 compared to \$6,246).

The median charge for tuition and fees was \$2,260 for undergraduate, in-state students, falling somewhat below the mean charge. (The median charge lies at the midpoint when charges are arrayed in order from lowest to highest, or highest to lowest). In other words, half of all responding institutions reported tuition and fee charges to undergraduate, in-state students above \$2,260, while half reported charges below this amount. The main charge of \$2,479 was higher than the median charge due to a small number of relatively higher-priced institutions.

There was a broad spread of tuition and fee charges when all public 4-year institutions were considered. For example, while 25 percent of these institutions charged \$2,988 or more to undergraduate, in-state students, the bottom quarter charged \$1,704 or less to such students. In-state tuition and fees charges ranged from \$0 (at 5 institutions) to \$7,426 (at the most expensive institution).

Public 2-year institutions

On average, public 2-year institutions charged in-state residents \$1,372 for tuition and required fees in 1993-94, compared to the average out-of-state charge of \$3,174. The median in-state charge was \$1,121. Twenty-five percent of public 2-year schools charged \$630 or less to in-state students for tuition and fees, while schools in the top quarter charged \$1,855 or more.

Public less-than-2-year institutions

In-state residents attending public less-than-2-year institutions were charged an average tuition and required fees of \$2.070 in 1993-94. However, 25 percent of all such institutions charged \$519 or less to in-state students for tuition and fees, and the top 25 percent charged \$3,450 or more.



Tuition and required fees at private postsecondary institutions

At private institutions, the charges for tuition and required fees seldom vary by a student's instate or out-of-state status; however both charges are presented in this report.

Private 4-year institutions

Undergraduate tuition and fees at private, nonprofit 4-year institutions averaged \$8,419 for instate students (\$8,435 for out-of-state) in academic year 1993-94 (table B), more than three times the average charge of \$2,479 to undergraduate, in-state students at public 4-year institutions. The difference in tuition was much closer for out-of-state undergraduates (\$6,336 at public schools vs. \$8,435 at the private, nonprofit schools). At the graduate level, private, nonprofit schools charged an average of \$6,765 for tuition and fees to in-state students (\$6,782 to those from out-of-state). Again, these charges are noticeably higher than those at public 4-year schools.

Tuition and fees at the 4-year for-profit institutions, although high, varied considerably less than those at private, nonprofit 4-year institutions. For example, undergraduate in-state tuition varied from \$0 to \$24,400 at the 4-year nonprofit schools, while the for-profit institutions varied from \$2,050 to \$12,300. Charges for tuition and fees to graduate students also varied widely.

Private 2-year institutions

Nonprofit 2-year institutions charged in-state students an average of \$3,624 for tuition and required fees in 1993-94 (table B), slightly more than half that charged by for-profit institutions (\$6,256).



Table A.--Tuition and required fees (not weighted by enrollment) charged to full-time, full-year students at public postsecondary institutions, by level of institution, and by student level and residence status: 50 states and the District of Columbia, academic year 1993-94

	Public institutions												
		4-year			2~	year	Less-than-2-yea						
	Undergradua	Graduate	students	Allst	udents	All students							
Selected measures	In-state	Out-of- state	In-state	Out-of- state	In-state	Out-of- state	In-state	Out-of- state					
Total institutions*	599 581	599 581	518 500	518 500	1,212 1,198	1,212 1,198	257 219	25 <i>7</i> 219					
Mean 75th percentile 50th percentile (median) 25th percentile	\$2,479 2,988 2,260 1,704	\$6,366 7 808 6 244 4,652	\$2,735 3,579 2,453 1,763	\$6,246 7,927 5,904 4,394	\$1,372 1,855 1,121 530	\$3,174 4,314 3,136 1,830	\$2,070 3,450 1,676 519	\$2,411 3,800 2,250 840					

^{*}The total number of public 4-year institutions is 631, of which 625 responded (not shown in table); or the 625 respondents, 599 institutions offer undergraduate programs and 518 offer graduate programs. Note that some of the nonrespondents may not offer full-time programs. Since many institutions offered programs at both levels, these numbers for 4-year schools are not additive.

Note: Tuition and required fee charges are not weighted by student enrollment at the institutions. Source: U.S. Department of Education, National Center for Education Statistics, Integrated Postsecondary Education Data System (IPEDS), 1993-94 "Institutional Characteristics" survey.

Table B.--Tuition and required fees (not weighted by enrollment) charged to full-time, full-year students at private, nonprofit postsecondary institutions, by level of institution, and by student level and residence status: 50 states and the District of Columbia, academic year 1993-94

			Nonpr	ofit insti	tutions			
		4-year			2-1	/ear		
	Undergradua	te students	Graduate	students	All students			
Selected measures	In-state	Out-of- state	In-state	Out-of- state	In-state	Out-of- state		
Total institutions*	1,437 1,362	1,437 1,362	1,137 953	1,137 953	577 544	577 544		
Mean 75th percentile 50th percentile (median 25th percentile	\$ 8,419 11,236) 8,290 4,840	\$ 8,435 11,236 8,310 4,040	\$ 6,765 8,856 5,948 3,900	\$6,782 8,880 5,948 3,900	\$3,624 5,510 3,000 1,200	\$3,719 5,598 3,125 1,200		

^{*}The total number of nonprofit 4-year institutions is 1,987, of which 1,804 responded (not shown in table); of the 1,804 that responded, 1,437 institutions offer undergraduate programs and 1,137 offer graduate programs. Note that not all nonrespondents offer programs for full-time students. Since many institutions offered programs at both levels, these numbers for 4-year schools are not additive.

Note: Tuition and required fee charges are not weighted by student enrollment. Source: U.S. Department of Education, National Center for Education Statistics, Integrated Postsecondary Education Data System (IPEDS), 1993-94 "Institutional Characteristics" survey.



Table C.--Tuition and required fees (not weighted by enrollment) charged to full-time, full-year students at private, for-profit postsecondary institutions, by level of institution, and by student level and residence status: 50 states and the District of Columbia, academic year 1993-94

			For• p r	ofi' insti	tutions			
		4-year			2-year All students			
	Undergradua	te students	Graduate	students				
Selected measures	In-state	Out-of- state	In-state	Out-of- state	In-state	Out-of- state		
Total institutions*	114 105	114 105	77 61	77 61	694 618	694 618		
Mean 75th percentile 50th percentile (median) 25th percentile	\$6,296 7,535 6,093 5,189	\$6,305 7,535 6,093 5,189	\$6,332 7,250 5,400 4,111	\$6,364 7,250 5,402 4,111	\$6,256 7,465 5,818 4,698	\$6,256 7,465 5,818 4,698		

^{*}The total number of for-profit 4-year institutions is 172, of which 147 responded to the survey (not shown in table). Of the 147, 114 institutions offer undergraduate programs and 77 offer graduate programs. Note that not all nonrespondents offer programs for full-time students. Since some institutions offered programs at both levels, these numbers for 4-year schools are not additive.

Note: Tuition and required fee charges are not weighted by student enrollment. Source: U.S. Department of Education, National Center for Education Statistics, Integrated Postsecondary Education Data System (IPEDS), 1993-94 "Institutional Characteristics" survey.



4-year institutions



Table 1.—Basic charges for full—time, full—year students at 4—year postsecondary institutions, by student level

and residence status, control of institution, state or other area, and institution: Academic year 1993-94 Tuition and required fees Graduate students Undergraduate students **Public** Public Meals Out Out State or other area and institution -ofper -ofinin-Board week Room Private state state state Private state Dollars Alabama 3,590 1,451 1,695 19 2.037 3,560 4.605 4,971 1,906 State average + 21 1,442 2,136 4,272 1,108 1,600 3.150 (H) Alabama A & M University 900 20 1,638 3,138 1,836 3,540 1,650 (H) Alabama State University **AOH Theological Seminary@** 825 1,485 2,925 (H) Athens State College 1.590 5,400 1,800 1.800 5,400 (H) Auburn University at Montgomery 1,719 1,950 5,850 (H) Auburn University Main Campus 1.950 5.850 1,200 1,200 **Baptist Medical Center** 620 Birmingham Baptist Bible College 14 1,950 2,190 7,500 11,014 (H) Birmingham Southern College 100 Easonian Baptist Seminary 1,200 Faith College 1,450 1.600 19 5.400 (H) Faulkner University 2,440 19 1,320 7,540 (H) Huntingdon College 1,260 2,654 (H) International Bible College 20 2,594 1,100 1,500 1.730 1,680 2,520 (H) Jacksonville State University 1,926 1,284 20 5,560 (H) Judson College 1,728 1,728 1,276 14 975 1,869 1,869 (H) Livingston University 5,150 5,150 M L Cummins School of Nurse Anesthesia 19 1,400 1,000 3,800 Miles College 19 1,578 2,268 6,384 (H) Oakwood College 19 1,838 4,860 1,734 7,770 (H) Samford University 2,200 1,500 21 4,150 (H) Selma University 1,500 15 4,300 700 (H) Southeastern Bible College Southeastern Institute of Technology* 4,095 4,095 (H) Southern Christian University 2,320 2,276 19 3,114 11,425 (H) Spring Hill College 1,683 20 1,071 4,460 (H) Stillman College 1,324 1,340 21 5,166 (H) Talladega College 2,172 5,424 1.930 1,600 15 5,424 2,172 (H) The University of Alabama 1,575 2,583 1,696 2,776 (H) Troy State University at Dothan 3,420 1,260 3,200 1,710 (H) Troy State University in Montgomery 1,696 2,884 1,575 2,677 (H) Troy State University in Phenix City 1,647 20 1,088 2,959 1,650 2,752 (H) Troy State University-Main Campus 1,771 20 6,734 3,394 6,734 (H) Tuskegee University 7,500 (H) United States Sports Academy 4,398 2,432 2,358 4,458 2,598 (H) University of Alabama at Birmingham 1,785 19 1,290 4,836 2,325 4,650 2,418 (H) University of Alabama in Huntsville 3,480 21 5,740 5,850 (H) University of Mobile 2,904 3,030 21 4.500 1,482 2,280 (H) University of Montevallo 1,728 2.328 1,200 1,584 20 2,186 1,586 (H) University of North Alabama 1,835 2,583 21 2,295 2,895 1,983 1,452 (H) University of South Alabama 2,895 1,983 2,583 2,295 (H) University of South Alabama - Baldwin



See footnotes at end of table.

				equired fe					
	Undergr	aduate s		Grad	uate stud		-		
Chair as allow and and to attent a		Put			Put				j
State or other area and institution			Out			Out	•		Meals
	Deivota	In-	-of		ln-	-of			per
	Private	state	state	Private	state	state	Room	Board	Week
Alaska									
State average -	4,367	1,900	5,228	7,330	2,540	4,857	1,820	2.000	- 00
	7,007	1,300	0,220	7,330	2,340	4,007	1,020	2,098	20
(H) Alaska Bible College	3,330						3,400	*	21
(H) Alaska Pacific University	7,330			7,330			1,620	2,500	19
Co renant Life College	35								
Saint Hermans Theological Seminary	2,025						1,100	1,400	21
(H) Sheldon Jackson College	9,116						2,100	2,700	20
(H) University of Alaska Anchorage		1,778	5,106		2,418	4,722	2,600		
(H) University of Alaska Fairbanks		2,224	5,552		2,864	5,168	1,560	1,790	19
(H) University of Alaska Southeast		1,698	5,026		2,338	4,682	1,940		
Arizona									
Old -									
State average+-	5,047	1,815	6,222	6,770	1,815	6,222	1,608	1,636	16
(H) Al Collins Graphic Design School	11,500								
(H) American Graduate School of International Mgmt				21,385			2,645	3,345	19
(H) American Indian Bible College	3,012						1,680	1,120	19
(H) Arizona College of the Bible	4,830						1,450	- 1,120	
(H) Arizona State University - Main Campus		1,844	7,350		1,844	7,350	4,600	*	14
(H) Arizona State University – West		1,794	3,658		1,794	3,658			'
(H) CAD Institute Inc	7,300								
(H) Devry Institute of Technology	5,609								
(H) Frank Lioyd Wright School of Architecture**									
(H) Fuller Theological Seminary in Arizona**									
(H) Grand Canyon University	6,730			4,186			2,800	*	18
(H) Keller Graduate School of Management Inc				5,880					
(H) Northern Arizona University		1,844	6,596		1,844	6,596	1,456	1,520	15
(H) Nova University - Phoenix**									
(H) Ottawa University-Phoenix.	3,600	-		4,920					
(H) Prescott College	9,775			7,150					
Southern Arizona Bible College	2,066						900	1,200	19
(H) Southwestern Conservative Baptist Bible College	5,240						1,650	700	5
Southwestern School of Missions - Indian Bible Coll Sweetwater Bible College**	175						1,192		
(H) University of Arizona									
(H) University of Phoenix - Phoenix Campus		1,773	7,284		1,778	7,284	1,890	1,930	21_
(H) University of Phoenix - Tucson Campus	5,090			5,402					
Western Bible Institute	5,165			5,405					
(H) Western International University	1,110 4,500			4.000					
Western Seminary - Phoenix	4,500			4,200 2,400					
Arkansas						<u> </u>			
State average -	4,738	1,733	3,542	4,017	2,200	4,448	1,472	1,571	19
(H) Arkansas Baptist College	2,025						1,463	*	19
(H) Arkansas College	8,060			··- ·- · · · · · · · · · · · · · · · ·			1,378	2,158	21
(H) Arkansas State University - Main Campus		1,810	3,640		1,728	3,202	2,650	2,730	V V
(H) Arkansas Tech University		1,710	3,360		1,836	3,612	1,260	1,230	20
(H) Central Baptist College	2,630						888	1 264	19

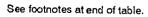
See footnotes at end of table.



and residence status, control of institution, state of	ļ		n and re	quired fee	nt	orte	1		
	Undergra			Gradu	ate stud				
		Pub			Pub				
State or other area and institution		}	Out			Out	1		Meals
		In	–of		ln-	-of-			per
	Private	state	state	Private Dolla	state	state	Room	Board	week
					rg — — — — 				
Arkansas – continued									
	5 700			5,790			1,552	1,806	18
H) Harding University	5,790		0.000	5,790	2,060	4,052	1,136	1,112	1!
H) Henderson State University		1,640	3,200		2,060	4,032	1,200	1,860	2
(H) Hendrix College	8,410						3,360	*	2
(H) John Brown University	6,390			1,100			2,500		
Missionary Baptist Seminary	1,100			1,100			1,160	1,600	20
(H) Ouachita Baptist University	6,230			 			1,188	1,238	19
(H) Philander Smith College	2,898	4 500	0.040	1	1,800	2,664	2,240	*	19
(H) Southern Arkansas University Main Campus		1,500	2,340	 	2,622	5,842	3,375	*	1:
(H) University of Arkansas at Fayetteville		1,946	4,970		2,718	5,694	2,365		
(H) University of Arkansas at Little Rock	_}	2,098	5,074	 	2,110	3,034	780	1,300	19
(H) University of Arkansas at Monticello		1,500	1,300		1,584	3,768	1,150	1,312	2
(H) University of Arkansas at Pine Bluff		1,584	3,504		3,120	6,656	1,752	1,012	
(H) University of Arkansas for Medical Sciences	- 	1,812	4,530		2,334	4,542	1,732	1,160	1
(H) University of Central Arkansas	4 000	1,730	3,304	+	2,334	4,542	1,200	1,650	2
(H) University of the Ozarks	4,920		 	5,160			2.242	*	2
(H) Williams Baptist College	3,662	<u> </u>					6.242	ļ ———	
	 						 -	l	
California				 				t	1 -
	9.000	2,319	9,735	7,210	2,286	9,283	2,613	2,034	1
State average+-	8,062	2,319	9,733	1,210	2,200	5,200	2,313	2,004	† '
A . I	6,000	 	 	6,300			4,900	 	
Academy of Art College	- 6,000		 	0,300		 	1,000	 	
Academy of Chinese Culture and Health Sciences**		 	 -			 			1
Advertising Arts College**			-	 		-			
Agape Bible College**		 		6,045					1
(H) American Baptist Seminary of the West		ļ	-	0,045				 	†
American College of Law@	0.000	ļ	 	8,300		 	 	 	+
American Commonwealth University	8,300		 	7,500			 	 	+
(H) American Conservatory Theater	7,500		ļ	1,500		 	 	1	+
(H) American Film Inst-Ctr Advanced Film & TV Studies**		 	 -		ļ		1	 	+
American Graduate University**		 	 	4.000			 	+	-
American Institute of Hypnotherapy	3,000		 	4,000	ļ	 ;		 	+
American M & N University	2,500	 -	+	3,000		 		+	+
American – Armenian International College**		 	 	-	ļ — —	-	-	 	
Anaheim Christian College**			 	0.700	 	 			
(H) Antioch University - Los Angeles Branch	8,700	 	-	8,700	 	 	+	-	+
(H) Antioch University - Santa Barbara Branch**		-	 		 	+	1	 	+-
Armstrong University	7,980			6,620	+	 			
(H) Art Center College of Design	13,200			13,200		 	· 		+
(H) Art Institute of Southern California	8,850		 	I	ļ	 	1 740	0.45	-
(H) Azusa Pacific University	11,040	<u> </u>	4	4,726		1	1,740	2,150	ч—
Bay Cities Bible Institute**		 			ļ			+	
Berean Bible College**		- 		<u> </u>		-	-	-	
Bernadean University**					 				0
(H) Bethany College of the Assemblies of God	6,941				ļ		1,560	1,79	<u>-</u>
Bethel Theological Seminary West				6,360			 -	 	_
Bethesda Christian University	2,600		<u> </u>	2,600					
Biblical Christian College and Graduate School	3,45	5	ļ	4,130	<u> </u>				-
Biofeedback Institute of Los Angeles@					J				- -
(H) Biola University	11,388	ą (1	11,388	1	1	2,65	2 2,18	4



sale issued batter, control of institution, state	J. Other C			equired fe		<u>year 19:</u>	93-94-	-conun	uea
	Undergr	aduate s			uate stu	donte	-		İ
	J	T	blic	Grau		blic	1		1
State or other area and institution			Out	·		Out	1		Meals
		in-	-of-		In-	-of-			per
	Private	state	state	Prive	state	state	Room	Board	week
California – continued		 	 	Dolla	ars — — -				
				 					
(H) Brooks Institute of Photography	12,300			12,300					
(H) California Baptist College	7,428			7,428		<u> </u>	1,880	2,280	19
California Christian College	1,400		İ				880	1,600	14
California Coast University**						 	- 000		
California College for Health Sciences	6,789								
(H) California College of Arts and Crafts	13,080			13,080		j	2,300		
(H) California College of Podiatric Medicine**				1					
(H) California Family Study Center				10,560					
California Graduate Institute				3,800					
California Graduate School of Psychology				9,920			<u> </u>		
California Graduate School of Theology - Anaheim**								-	
California Graduate School of Theology - Rosemead				3,500					
California Institute for Clinical Social Work				7,000					
(H) California Institute of Integral Studies	10,000			7,750					
(H) California Institute of Technology	16,030			15,949			2,636	2,179	10
(H) California Institute of the Arts	13,910			13,910			2,750	2,650	
California International University	3,420			3,360					<u>-</u>
(H) California Lutheran University**				,					
(H) California Maritime Academy		2,548	8,138				4,770	*	19
California Pacific Medical Center Sch of Med Techn@									
California Pacific University**									
(H) California Polytechnic State Univ-San Luis Obispo		1,674	9,054		1,674	9,054	2,283	2,199	19
(H) California School of Professional Psych-Alameda	7			14,700	- ::::			2,,00	
(H) California School of Professional Psych - Fresno				14,700					•
(H) California School of Professional Psych-LA				14,700					
(H) California School of Professional Psych-San Diego				14,700					
(H) California State Polytechnic University - Pomona		1,674	9,054		1,674	9,054	2,499	2,046	14
(H) California State University - Bakersfield		1,674	9,054		1,674	9,054	1,884	1,826	19
(H) California State University - Chico	7	1,674	9,054		1,674	9,054	2,620	1,744	15
(H) California State University - Dominguez Hills		1,674	9,054		1,674	9,054	3,390	1,/44	15
(H) California State University - Fresno		1,674	9,054		1,674	9,054	2,155	2,097	
(H) California State University - Fullerton		1,674	9,054		1,674	9,054	3,476	2,091	19
(H) California State University - Hayward	7	1,674	9,054		1,674	9,054	2,745		
(H) California State University - Long Beach	1	1,674	9,054		1,674	9,054	3,450	- 411	
(H) California State University - Los Angeles	1	1,674	9,054		1,674	9,054	2,756	1,411	19
(H) California State University - Northridge		1,674	9,054		1,674	9,054	2,560	1.000	
(H) California State University - Sacramento		1,674	9,054		1,674	9,054	2,800	1,900	15
(H) California State University-San Bernardino		1,674	9,054		1,674	9,054	2,372	2,012 1,881	15
(H) California State University - San Marcos		1,674	9,054		1,674	9,054	2,312	1,001	15
(H) California State University - Stanislaus		1,674	9,054		1,674	9,054	2,475	2,418	
California Union University	1,600			1,600	1,074	- 5,054	2,473	2,410	19
(H) California Western School of Law				7,885					
Calvary Chapel Bible College	2,100			7,000			1 200	000	
Capital Bible Institute**				· ··			1,200	300	21
Cathedral Bible College**	·				+				
Center for Psychological Studies				5 040			···-		
Central University of Southern California**				5,940			·		
(H) Chapman University	16,328			6 400					
(H) Chapman University – Academic Centers@	10,020		·	6,480			5,614		14
(H) Charles R Drew University of Medicine and Science	2,400								
Chinese for Christ Theological Seminary		+		2,520	• • •				
V		L	1.						





				quired fe					
	Undergr	aduate s	tudents	Grad	uate stud	dents			ļ
		Pul	olic]	Put	olic			
State or other area and institution	1		Out			Out	ļ		Meals
		In-	-of-		ln-	-of			per
	Private	state	state	Private	sta te	state	Room	Board	week
		~		Dolle					
California - continued			[]					İ
Chong Shim College and Theological Seminary	2,200		T	2,600					
(H) Christ College Irvin. *							<u> </u>		
(H) Christian Heritage College	7,980						1,580	2,380	19
Christian Life College**									
Christian Witness Theological Seminary**									
(H) Church Divinity School of the Pacific				7,100		İ	2,160	1,584	15
City University – Los Angeles and School of Law**	†		<u> </u>	- 1,100			2,100	1,00	<u>·</u>
(H) Claremont Graduate School	·		 -	15,850		ļ			
(H) Claremont McKenna College	16,400		 	10,000		-	2,730	3,020	V
(H) Cleveland Chiropractic College of Los Angeles@	10,400		-	i		-	2,750	3,020	-
(H) Cogswell College	6 600		·	ļ					
	6,600		 	7,000			-		
(H) Coleman College	9,350		 	7,000		}		4 070	
(H) College of Notre Dame	11,750			6,390		-	4,050	1,870	<u>V</u>
(H) College of Osteopathic Medicine of the Pacific	8,780		-	17,380	_	-			
College of Theology and Urban Studies**			<u> </u>	ļ		ļ	ļ	ļ	
(H) Columbia College - Hollywood	5,250		ļ				ļ		
Columbia Pacific University	3,780			3,960			ļ		
Design Institute of San Diego	7,000								<u> </u>
(H) Devry Institute of Technology - Los Angeles	5,609						l		
(H) Dominican College of San Rafael	12,180			9,950		<u></u>	5,680	*	19
(H) Dominican School of Philosophy and Theology	7,050			5,640					
Emmanuel Bible College	3,150								
Emperors College of Traditional Oriental Medicine				7,105					
Empire College School of Law				3,696					
Episcopal Theological School				4,000					
Eubanks Conservatory of Music and Arts	3,500			4,000					
Five Branches Institute**									
(H) Franciscan School of Theology	1			5,690					
Fresno Community Hosp & Med Ctr-Sch of Med Tech**			1						
(H) Fresno Pacific College**	1		T						
(H) Fuller Theological Seminary in California	1			7,596		<u> </u>	6,600	<u> </u>	İ
Glendale University College of Law@			 	.,,					1
(H) Golden Gate Baptist Seminary**	 		 	 			 	 	
(H) Golden Gate University	2,043		 	3,033					
(H) Golden Gate University – Los Altos	5,530			5,948		 	 		
(H) Golden Gate University – Los Angeles	5,530	 	 	5,948		 	 		
(H) Golden Gate University – Monterey	5,530		 	5,948		 	 	 	
(H) Golden Gate University – Monterey (H) Golden Gate University – Sacramento	+		 -	 			 	 -	 -
	5,530			5,948		- 		 	
(H) Golden Gate University – San Francisco	5,530		 	5,948		ļ			
(H) Golden Gate University – Walnut Creek	5,530		 	5,948		-			ļ
Golden State School of Theology**	 					ļ	 		ļ
(H) Graduate Theological Union				9,600		·	ļ		
Great Commission Theological Seminary**		l ——	ļ	ļ		ļ	ļ	ļ	
Great Western University**	<u> </u>		ļ	ļ				<u> </u>	ļ
Grossmont Hospital School of Medical Technology	<u> </u>		<u> </u>	0		<u> </u>	<u> </u>	ļ	<u> </u>
Harbor-UCLA Medical Center School of Medical Techn					0	0		0	
(H) Harvey Mudd College	16,410	L	ļ	16,410			3,160	3,280	
(H) Heald Institute of Technology-Hayward	12,600	L		12,600		L			
(H) Heald Institute of Technology-San Francisco**		İ							
Heartwood: CA College of the Natural Health	1			5,250		1			
(H) Hebrew Union College California Branch**		T		T	T	1	1		



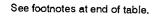
				quired fe			1 1		
	Undergra			Gradi	ate stud				
		Pub		}	Pub				341-
State or other area and institution	1	_	Out			Out			Meals
		in	-of-		In-	-of-	Г.	D = = = = =	per
	Private	state	state	Private Dolle	state	state	Room	Board	week
A str		i i			48				
California - continued	 						 -		·
(IN 11 1 A) O. II	10,634			10,634			2,280	2,596	v
(H) Holy Names College	10,034	1,674	9,054	10,007	1,674	9.054	2.385	1,540	19
(H) Humboldt State University	+	1,074	0,004		1,0, 1				
(H) Humphreys College – Stockton**	 -			4,200					
Immaculate Heart College Center	 			7,500					
Institute for Advanced Study of Human Sexuality	+			7,000					
Institute for Creation Research@	 								
Institute for Medical Studies Inc**				3,600			3,000		
Institute of Buddhist Studies Inc				0,000			0,000		
Institute of Los Angeles@	 -			10,530					
(H) Institute of Transpersonal Psychology	0			10,000		<u> </u>	0	0	21
Instituto Evangelico	 	_					-	<u>-</u>	<u></u> :
Instituto Teologico Nazareno**	7,268								
Interior Designers Institute	1,200								
International Christian Education College**	1 1 1 1 0			1,140					ļ ——
International Christian University and Seminary	1,140			5,850		 	 		
(H) International School of Theology	-			3,830			 -		
International Theological Seminary**				 		 			
International University for Nutrition Education**	6,093		 				-	 	
(H) ITT Technical Institute			-	 		 	 	-	
(H) ITT Technical Institute - West Covina	7,824		-	6 800	_	1	3,556	 	
(H) Jesuit School of Theology at Berkeley	F.00C			6,800			3,330	 	1
(H) John F Kennedy University	5,886	 -		5,931					
Kennedy-Western University**			 	0.005		 		<u> </u>	
Kensington University	2,895	 	<u> </u>	2,995		 -	 		
Kernel University**		 	ļ	0.700			 -	 	· · -
KPCA Presbytericn Theological Seminary	2,240		 	2,700			 -		
La Jolla University**		 		10.000	ļ	 	0.005	1,695	- V
(H) La Sierra University	11,802	ļ	ļ	12,606	ļ	ļ	2,085	1,090	' v
LAREI			ļ	5,500	ļ	ļ	240	*	4.0
(H) Life Bible College	4,390		<u> </u>				2,600	 	18
(H) Lincoln University	4,400		<u> </u>	3,800				-	-
Linda Vista Baptist Bible College and Seminary	2,000	ļ <u> </u>	 	2,000		 	150		-
Living Word Bible College	_	<u> </u>	ļ	1,050		 	ļ	 	
Logos Evangelical Seminary**		ļ	ļ			ļ	<u> </u>	ļ	
(H) Loma Linda University**		_	ļ	ļ		-	 		
(H) Louise Salinger Academy of Fashion	12,180		<u> </u>			ļ	 	 	
(H) Loyola Marymount University	12,933	<u> </u>		4,080	-		3,460	2,550	20
M & N Institutes	3,000			5,000			<u>.</u>		_
Marin Bible College**		<u> </u>		<u> </u>	ļ		.	<u></u>	
Meiji College of Oriental Medicine		<u> </u>	<u> </u>	4,950				ļ	_
(H) Menlo College	14,175						3,100	*	
(H) Mennonite Brethren Biblical Seminary				5,563		ļ		ļ	
(H) Mills College	14,470			8,150			6,000	*	19
Monterey College of Law@						 _ _ _ _			
(H) Monterey Institute of International Studies	13,245			13,245				1	
Montessori Teacher Training Center of North CA			T	5,000					
More University**									
(H) Mount Saint Marys College	11,690			3,600			5,165	*	20
(H) National University	6,075		1	6,345					
New College for Advanced Christian Study - Berkeley**		-	"	T	1				
The second of th									



	Undergra			quired for	luate stu	dents		İ	İ	
	Undergra	Public		Ciac		blic		1	Ì	
	-	Fubili	Out			Oi	nt		}	Meals
State or other area and institution		in-	-of-		in-	-0	f-			per
•	Private		state	Private	state	sta	te F	Room	Board	week
				Doll	ars					
California - continued					ļ					
Valifornia				L	<u> </u>	ļ				
(H) New School of Architecture	8,800					 -				
Newport Psychoanalytic Institute				2,530	 					
Newport University@				 						
Northern California Bible College - Pleasanton@	ļ			 						~
Northwestern California University School of Law**				7.455	.+	+				
Northwestern Polytechnic University	8,280			7,455 2,000				3,600	*	21
Nyingma Institute		 -		16,182				2,865	2,745	19
(H) Occidental College	16,182			10,104		-				
Ola Grimsby Institute**	12,570			12,800				2,700		
(H) Otis College of Art and Design	6,800			5,800		-		1,425	1,550	10
(H) Pacific Christian College	1,664	·						1,056	2,112	20
(H) Pacific Coast Baptist Bible College	4,560			5,45						
(H) Pacific College of Oriental Medicine	4,360			16,13						
(H) Pacific Graduate School of Psychology				3,80		-		1,350	900	5
(H) Pacific Lutheran Theological Seminary	9,000			6,75						
(H) Pacific Oaks College	9,000			5,80	-+			1,052	1,818	15
(H) Pacific School of Religion	2,150			2,15						
Pacific Southern University	5,700			6,30						
Pacific States University	11,400			11,40				2,145	1,530	V
(H) Pacific Union College	- 11,400	 								
Pacific Western University@		 		8,25	0			1,980	*	3
Pacifica Graduate Institute	4,700	· ·		-				2,025	3,050	2
(H) Patten College	1,700	† -		2,70	ю	-				
Peoples College of Law	17,260			12,96				3,620	2,910) 20
(H) Pepperdine University	18,198							3,020	2,562	2 19
(H) Pitzei College	9,542			5,54	16			3,990	*	1:
(H) Point Loma Nazarene College	16,720	+						6,920	· ·	1:
(H) Pomona College Professional School of Psychology**	1971 - 2	·								
(H) Rand Graduate School of Policy Studies**										
Reformed Presbyterian Seminary**		T								
Reformed Theological Seminary		1		1,4	35					
Rosebridge Graduate Sch of Integrative Psychology				8,0	54					
Rosenberg Rand Inst of Integ Body Psychotherapy@										
Royal University of America	5,045	5								
Rudolf Steiner College	6,300)		9,5	00				66	5
Ryokan College	5,400)	l	11,8	00				_ -	
(H) Saint Johns Seminary				7,4	00				0	0 2
(H) Saint Johns Seminary College**		1			_			<u> </u>		
Saint Joseph Hospital School of Medical Technology	300)	ļ		0	-				
(H) Saint Marys College of California	12,636	3	ļ	10,7				3,05		
(H) Saint Patricks Seminary		J	<u> </u>		50			5,75	0 *	2
(H) Samra University of Oriental Medicine	4,320	0	<u> </u>		20			<u> </u>		
(H) Samuel Merritt College	11,930	0	ļ	16,5	510			5,52	<u>*</u>	
San Bernardino Bible College**			1	_				ļ		
San Diego Bible College**						_		 		
San Diego Psychoanalytic Society and Institute@			ļ					 	<u> </u>	_
(H) San Diego State University		1,674	9,0			574	9,054	2,68	1,6	20
(H) San Francisco Art Institute	12,90		<u> </u>	12,9						
(H) San Francisco Conservatory of Music	12,25			12,			0.051	+		
(H) San Francisco State University		1,674	9,0	54	1,	674	9,054	3,17	74 1,9	32



State or other area and institution	Underg	aduate :	students	required f			4		1
State or other area and institution	1			GIAC	luate stud	dents]		
State or other area and institution	1	Pu	blic		Pul				
			Out			Out	1		Meals
		ln-	-of-		ln-	-of-	ĺ	1	per
	Private	state	state	Private	state	state	Room	Board	waek
California - continued		 I	 	Doll	ars — — - 	 I	 I	 I	1
				 	 				
(H) San Francisco Theological Seminary				5,650	 				ļ
(H) San Joaquin College of Law**									
(H) San Jose Christian College	5,820						3,240	*	16
San Jose Medical Center - School of Medical Techn				800					ļ
(H) San Jose State University		1,674	9,054		1,674	9,054	2,648	2,056	15
(H) Santa Clara University	12,879			9,099			3,393	2,526	19
(H) Saybrook Institute				9,500					
School of Applied Theology**									
(H) School of Theology at Claremont				7,090			1,980	100	V
Scripps Clinic and Research Fdn Sch of Med Techn@ (H) Scripps College									
(H) Scripps Memorial Hospital School of Medical Techn	16,550						3,350	3,700	19
(H) Shasta Bible College	 -			0					
Shiloh Bible College	3,162						1,560		
(H) Sierra University**	875								
(H) Simpson College									L.
Son Light School of Theology**	6,784			6,614		·	1,670	2,020	20
(H) Sonoma State University									
(H) South Baylo University – Garden Grove		1,674	9,054		1,674	9,054	3,348	2,006	19
South Baylo University – Los Angeles				7,020					
Southern California Bible College**				7,020					
(H) Southern California College**									
(H) Southern California College of Optometry@									
Southern California Conservatory of Music Corp**	-					<u> </u>			-
Southern California Institute**	 								
(H) Southern California Institute of Architecture									
Southern California Psychoanalytic Institute**				5,525					
Southern California University for Prof Studies**									
Southern States University**									
St Mary Medical Center School of Med Tech-Clin Lab@									
(H) Stanford University	17.074								
(H) Starr King School for Ministry@	17,874			_ 17,874			3,105	3,430	19
The American College for the Applied Arts	9,090								
(H) The Fielding Institute	3,030			0.000			3,825		
The Graduate Center for Child Develop & Psychother	- 			8,820					
(H) The Masters College**				3,900					
The National Hispanic University	3,400			4.960					
The School for Deacons**	0,100			4,860					
The Simon Greenleaf School of Law**									
The Union Institute	2,280								
(H) The Wright Institute**									
(H) Thomas Aquinas College	12,790			+					
Tien Tao Chong Hua University**	1						5,110		19
Trinity College of Graduate Studies	 			5 622					
Trinity Life Bible College	2,475			5,633					
(H) U S International University	11,115			8,010					·
Union Institute**				3,010			3,900		19
University Consortium for Continuing Education@	† -								
University for Humanistic Studies	3,000			4,800					
(H) University of California – Berkeley		3,969	11,668	4,000	4,005	11,704	6 000		
(H) University of California – Davis	7	3,712	11,411		3,987	11,685	6,000 5,475		V 19



Tuition and required fees Undergraduate students Graduate students Public **Public** Meals Out Out State or other area and institution - of per - of -In-In-Board week Room Private state state state state -Dollars-California - continued 4,389 12,088 5,269 19 (H) University of California-Irvine 3,704 11,403 5,580 19 4,087 11,786 3.548 11,247 (H) University of California-Los Angeles 12,063 5,430 19 3,748 11,447 4,364 (H) University of California-Riverside 19 3,645 11,346 4,162 11,863 6,411 (H) University of California-San Diego 11,526 3,827 11,526 3,640 3,827 (H) University of California-San Francisco 20 11,315 4,267 11,965 5,843 (H) University of California-Santa Barbara 3,617 4,245 1,560 19 11,461 4,302 12,000 (H) University of California - Santa Cruz 3,762 2,850 19 9,710 3,000 (H) University of Judaism 9.710 2,430 2,556 19 5,490 (H) University of Laverne 12,890 University of Metaphysics** University of Northern CA-Lorenzo Patino Sch Law** 6,290 7,010 University of Phoenix-Northern California Campus 10,130 8,450 University of Ph. nix-Online Campus 6,410 5,930 University of Phoenix-San Diego Campus 6,266 7,250 University of Phoenix-Southern California Campus (H) University of Redlands** 2,970 3,590 (H) University of San Diego 12,970 10.970 2,530 3,646 14 (H) University of San Francisco 12,578 8,856 University of Santa Barbara@ 3,500 University of Santa Monica 3,400 2,796 (H) University of Southern California 13,640 16,810 (H) University of the Pacific** (H) University of the Pacific-McGeorge School of Law** 4,422 (H) University of West Los Angeles 0 0 0 21 Veterans Affairs Medical Center School of Med Tech Vietnamese Theological College@ Vision Christian University** Weimer College** West Coast Christian College** 7,415 5.925 (H) West Coast University 5,400 Western Conservative Baptist Seminary - San Jose Western Graduate School of Psychology** 4.200 4,200 Western Institute for Social Research (H) Western State University College of Law-Fullerton** (H) Western State University College of Law-San Diego 11,770 (H) Westminster Theological Seminary in California 6,075 21 2,936 2,136 (H) Westmont College 13,660 White Memorial Medical Center School of Nursing** 16,219 2,910 2,570 19 (H) Whittier College William Carey International University** William Howard Taft University** 2,700 11,160 3,165 20 (H) Woodbury University 12,120 World Mission Theological Seminary** World University of America** 3,350 2,900 21 (H) Yeshiva Ohr Elchonon Chabad West Coast Tal Sem (H) Yeshiva University of Los Angeles** Yosan University of Tradtional Chinese Medicine 4,800 4,800 3,000 Yuin University



	Undergr			equired fe	es uate stud	lanta			
	Olideigi	Pub		Grad	Pub				
State or other area and institution		Fuc	Out		Ful	Out			Meals
orate of other great and motitations		ln-	–of-		łn-	-of-			per
	Private	state	state	Private	state	state	Room	Board	week
October				Dolle	ırs			1	
Colorado									
State average+-	7,126	2,345	7,885	6,969	2,834	8,766	2,147	2,134	18
(II) A I OLI O II									
(H) Adams State College Belleview Christian College**		1,675	4,833		1,947	5,727	1,650	1,800	19
(H) Beth El College of Nursing	4,350	~		2,500					ļ <u>.</u>
College for Financial Planning@	4,330			2,300			1	 	
(H) Colorado Christian University	6,350			9,080			2,070	1 220	10
(H) Colorado Christian University - Foothills Campus	. 0,000			8,800	·		525	1,330	10
(H) Colorado College	15,942			10,521			2,126	1,970	20
(H) Colorado School of Mines	10,542	4,366	11.962	10,021	4,366	11,962	1,995	1,848	19
(H) Colorado State University		2,558	8,184		2,866	8,514	1,862	2,138	21
(H) Colorado Technical College	4,680	2,000	0,104	5,220	2,000	0,014	1,002	2,100	
Cornerstone Baptist Bible College	2,400			0,220					
(H) Denver Conservative Baptist Seminary	2,100			5,688			2,340		
Denver Paralegal Institute**							2,040	ļ	
(H) Denver Technical College	6,369								
Denver Technical College at Colorado Springs	6,369								
Economics Institute				15,000			2,475		
(H) Fort Lewis College		1,777	6,525	10,000			1,686	1,820	14
(H) Iliff School of Theology				7,320			3,900	1,020	
(H) Interior Design Institute	9,678			1,020			0,000		†
(H) ITT Technical Institute	6,998								
(H) Mesa State College		1,728	4,922				1,614	1,920	19
(H) Metropolitan State College of Denver		1,749	6,045						i
Montessori Education Center of the Rockies				2,850					İ
(H) National College-Colorado Springs	6,480								† -
(H) National College - Denver	6,480								
(H) National Technological University@									
(H) National Theatre Conservatory				7,750					-
(H) Nazarene Bible College	3,616								
Penrose Hospital School of Medical Technology	1,000			1,000					
(H) Regis University	11,840	~		3.990			2,700	2,800	v
(H) Rocky Mountain College of Art and Design	5,910								† <u>*-</u>
(H) Saint Thomas Seminary				6,660			2,738	2,738	21
(h) Tc yo Loretto Heights University	12,000						3,520	2,880	19
The Montessori Institute**									
(H) The Naropa Institute	8,100			8,100	-,,,,,,,,,,,,,,,,,,,,,,,,,,,,,,,,,,,,,,			_	
(H) University of Colorado at Boulder		2,574	12,080	1	3,242	11,756	3,830	*	21
(H) Univer of Colorado at Colorado Springs		2,225	7,325		1,495	4,183			
(H) University of Colorado at Denver		1,955	8,619	İi	2,952	9,650		İ	1
(H) University of Colorado Health Sciences Center		4,067	11,922		4,324	12,484			
(H) University of Denver	14,472			14,364			2,634	1.701	15
(H) University of Northern Colorado		2,114	7,400		2,432	7,852	1,724	2,170	19
University of Phoenix-Colorado Campus	5,189			5,885				<u></u>	-
(H) University of Southern Colorado		1,878	6,768		1,878	6,768	1,632	2,160	19
(H) Western State College Colorado		1,819	5,918				1,805	1,936	V 13
(H) Yeshiva Toras Chaim Talmudical Seminary	4,300			3,750			1,800	2,800	21
							.,555		
								ļ	<u> </u>
				L			L	<u>L</u>	l



				quired fee	ate stud	onte		}	İ
	Undergra			Gradu			1	1	ţ
		Pub			Pub	Out		1	Meals
State or other area and institution	1 1	_	Out			1			рег
		In-	-of-		In-	-of-	Door	Board	week
The state of the s	Private	state	state	Private Dolla	state	stute	Room	Boald	WOCK
Connecticut									
								0.055	
State average -	12,346	3,238	8,432	7,729	3,956	9,347	2,859	2,255	18_
H) Albertus Magnus College	14,243						2,746	2,974	19
Bridgeport Engineering Institute	6,000								
H) Central Connecticut State University		2,976	7,688		3,386	8,078	2,232	1,990	19
H) Charter Oak State College@								ļ <u>.</u>	
H) Connecticut College	18,130			5,850			2,810	3,220	21
H) Eastern Connecticut State University		3,188	7,900		3,618	8,310	2,230	1,790	19
H) Fairfield University	14,560			5,870			5,900	*	V
H) Hartford Seminary				3,150				ļ <u>-</u>	
H) Holy Apostles College and Seminary	3,900			3,900			5,950	*	21
H) Paier College of Art Inc	10,120								<u> </u>
d) Quinnipiac College	11,810			7,440			5,790	*	
H) Sacred Heart University	10,550			7,440			3,800		21
H) Saint Joseph College	11,600	<u> </u>		4,950			2,300	2,325	15
Saint Raphael Hospital School of Nursing Anesth			<u></u>	7,400			ļ		ļ <u>.</u>
H) Southern Connecticut State University		2,838	7,550		3,234	7,926	2,258		19
H) Teikyo Post University	10,900						2,450	2,750	19
H) The Hartford Graduate Center				7,290			ļ	ļ —	ļ
H) The University of Connecticut Sch of Med and Dent					5,136	11,876	ļ		
Tri-State Inst of Traditional Chinese Acupuncture	6,000		<u> </u>			ļ <u>.</u>		ļ	ļ
(H) Trinity College	17,950		<u> </u>	5,880	L		3,370		19
(H) University of Bridgeport	12,905			5,825			3,550		
(H) University of Connecticut		4,290	11,410		5,036	11,876			
(H) University of Hartford	14,260	<u> </u>	<u> </u>	13,360		ļ	3,482		
(H) University of New Haven	10,180			8,065			3,140	+	
(H) Wesleyan University	18,150			18,160			3,160		
(H) Western Connecticut State University		2,900	7,612		3,324	8,016			-
Yale New Haven Hospital - Dept of Food and Nutrition			<u> </u>	2,200		ļ	3,120		
(H) Yale University	18,630)	 	16,880	<u> </u>		3,450	3,030	21
Delaware		ļ	ļ						
State average -	6,951	2,957	7,52	3 5,835	2,656	6,306	2,412	2 1,395	19
Suite average									
(H) Delaware State University		1,966	4,99	В	1,440	2,640			19
(H) Goldey-Beacom College	5,820		<u> </u>				2,895		
(H) University of Delaware		3,948	10,04	8	3,872	9,972			
(H) Wesley College	9,645		ļ		ļ		2,150		
(H) Widener University-Delaware Campus	7,140	0			<u> </u>		3,500	<u> </u>	V
(H) Wilmington College	5,200	0		5,835				 -	-
District of Columbia							-		
State average -	10,50	1 48	7 1,78	3 7,614	919	1,78	3 3,23	7 2,33	0 17
				40.050			3,77	2 2,34	2 14
(H) American University	15,38			12,956		 	3,51		
(H) Catholic University of America	13,61			13,534	<u> </u>		3,51		- 13
(H) Corcoran School of Art	10,48	<u> </u>	 -	4.50			3,95	~	
(H) De Sales School of Theology				4,500			<u> </u>		-+
(H) Defense Intelligence College			0	_0]		0	0		



				equired fe					
	Undergr	aduate s		Grad	uate stud		_		
State or other area and institution		Pul		{	Pub				
otate of other great and institution		in-	Out -of-		ln-	Out -of-			Meals
	Private	state	state	Private	state	state	Room	Board	week
District 4 Only Library				Dolla	rs				
District of Columbia - continued .								··· ·	
(H) Dominican House Studies				4,500					
(H) Gallaudet University	4,570			4,570			2,950	2,160	21
(H) George Washington University	16,988			10,431			3,882	1,600	V
(H) Georgetown University	17,586			14,556			4,334	2,490	V
(H) Graduate School of Political Management				15,646					
(H) Howard University	7,535			8,705			0دن,2	1,750	19
(H) Mount Vernon College	13,750			7,400			3,808	3,110	19
(H) Oblate College	4,560			4,560					l
(H) Southeastern University	9,120			8,396					ļ <u> </u>
Strayer College – Takoma Park Campus	5,850			5,400					
(H) Strayer College-Washington Campus The Washington Montessori Institute	5,850			5,400					
(H) Trinity College	11,230			5,000			0.000		
(H) University of the District of Columbia	11,230	974	3,566		1,838	2 FCC	2,900	3,530	19
Washington Hospital Center School of Medical Techn		314	3,300	2,000	1,000	3,566	1,800		—
Washington Psychoanalytic Institute				2,042			1,000		-
(H) Wesley Theological Seminary				7,455			2,040	1,390	. 9
				- 1,1					
Florida									
	_								
State average+~	5,722	1,775	6,712	4,685	2,867	8,404	1,341	1,942	19
Agape of Jesus Seminary@									
American Bible College@									
(H) Art Institute of Fort Lauderdale	8,025						4.450		 -
Baptist Fellowship Bible College of Tampa**	0,023						1,150		
(H) Barry University	11,030			6,650	- ·		5,200	*	20
(H) Barry University - Brevard County Branch	8,000			0,000			3,200		20
Bay Medical Center School of Nurse Anesthesia					4,500	4,500			
Beacon College	7,850					- 1,000	2,000	2,800	19
(H) Bethune Cookman College	5,165						1,669	1,541	21
(H) Caribbean Center for Adv Studies-Miami Inst Psych	6,924			8,604					
Christian Faith College	1,600			1,600			405		
Christian International	1,000			1,000]				
(H) Clearwater Christian College	5,240						1,280	1,920	21
Conservative Theological Seminary@									
(H) Eckerd College (H) Edward Waters College	14,770						1,795	2,100	<u> </u>
(H) Embry - Riddle Aeronautical University	4,015						4,625	*	21
Evangelical Bible Seminary**	7,370			7,370			1,800	1,430	19
Faith Bible College**									
Faith Theological Seminary and Christian College	750			1,200					
(H) Flagler College	4,920			1,200			1,210	1,850	
(H) Florida Agricultural and Mechanical University	1	1,829	6,731		2,725	8,797	1,596	1,226	20
(H) Florida Atlantic University		1,791	6,693		2,679	8,751	1,855	2,120	19 15
Florida Baptist Schools	680			680			960		
(H) Florida Baptist Theological College	2,520						1,350		
(H) Florida Bible Chlege	4,363						1,500	550	5
(H) Florida Christian College Inc	3,695						1,530		<u>~</u>
(H) Florida Institute of Technology	13,035			11,039			1,650	2,250	20
(H) Florida International University		1,757	6,659	T	2,668	8,740	2,434		

See footnotes at end of table.



				quired fe	uate stud	loote			
	Undergra	aduate st		Grad					
		Pub			Pub	Out			Meals
State or other area and institution			Out		In-	–of−			per
	Private	In- state	-of- state	Private	state	state	Room	Board	week
				Dolla					
Florida - continued									
							1,500	1,450	19
(H) Florida Memorial College	4,750			 			1,980	2,620	21
(H) Florida Southern College	7,660	4 700	6 692		2,670	8,742	2,150	1,884	v -
(H) Florida State University		1,780	6,682	3,376	2,070	0,142	3,510	1,004	<u> </u>
(H) Fort Lauderdale College	3,560			1,700			0,010		
Gulf Coast Seminary	600			1,700					
Gulf Shore Christian College	1,200								l
Harid Conservatory of Music**				3 500		 	ļ		
Heed University School of Theology		 		3,500			 		
Heritage College**	4.460			 			900	1,850	21
(H) Hobe Sound Bible College	4,160				ļ	 	300	1,000	 -
Institute of Graduate Physical Therapy Inc@	7.005	 		 -	}	 	 		
(H) International Academy of Merchandising and Design	7,925		ļ	4,860	 	 	 	 	
(H) International College - Naples	4,860	 		4,800		 	 		
International College – Ft Myers	4,230			2,461	 -	 		ļ	
International Seminary	1,695		<u> </u>	2,401				 	
(H) ITT Technical institute - Tampa	7,588		 	ļ.———			 -	<u> </u>	
(H) ITT Technical Institute - Maitland	7,535		 				1,960	2,290	20
(H) Jacksonville University	10,080		ļ	6,190			1,900	2,230	20
(H) Jones College Jacksonville	3,120		ļ	ļ	 	·	· ·	 	
(H) Jones College-Miami Campus .	3,120		ļ <u>.</u>				4.075		
Landmark Baptist College	4,242		ļ -	2,214	↓	ļ	1,275		
Lighthouse Bible College	500	·	ļ		ļ			0.000	ļ
(H) Lynn University	12,900		ļ	5,400	ļ		2,900	2,200	19
Nassau Baptist Seminary@		ļ	ļ		<u>-</u>		1		
(H) National Education Center-Bauder College Campus	5,960	·	<u> </u>		 	 	- 	 -	
(H) National Education Center-Tampa Technical Inst	7,673		ļ	<u> </u>	- 		ļ <u>. </u>		
Northwood University - Florida Education Center	9,150		<u> </u>	_		ļ	2,601		
(H) Nova University – Ft Lauderdale	8,680	<u> </u>		5,190		ļ	2,880	1,862	14
(H) Orlando College	3,846	<u> </u>		4,111				_	
Orlando College South	3,846	<u> </u>	J	4,111	ļ 				
(H) Palm Beach Atlantic College	7,200	<u> </u>	J	4,050	1		1,620	1,600	20
Pensacola Bible Institute**					<u> </u>				-
Pensacola Christian College**					<u> </u>	<u> </u>			
Reformed Theological Seminary				4,150	<u> </u>				
(H) Ringling School of Art and Design	10,520	<u>) </u>			<u> </u>		2,700		
(H) Rollins College	15,950	<u> </u>		14,500)		2,670	2,255	5 21
(H) Rollins College Brevard Campus	4,095	5						_	
(H) Saint John Vianney College Seminary	6,500)	<u></u>		<u> </u>		1,000		
(H) Saint Leo College	9,170)				<u> </u>	2,100		
(II) Saint Thomas University	9,650	o∐		3,910	2		4,60		19
(H) Saint Vincent De Paul Regional Seminary				6,500) <u> </u>		5,50		2
Schiller International University	10,04	0					3,70	0 *	1:
South Florida Baptist Bible Institute**	·	T							
South Florida Bible College	96	0	1	96	5				
(H) Southeastern College Assemblies of God	4,05		1				1,40	0 1,54	2 V
(H) Southeastern University of the Higalth Sciences@				-	7		3,42		
Southern Baptist Center for Biblical Studies**									
Southern College of the Seventh Day Adventists	3,60	0						1	
	3,30		-				97	5 1,12	5 2
(H) Spurgeon Baptist Bible College St Petersburg Theological Seminary	1,05			1,05	0	-	··· 		1
St Petersburg Theological Seminary (H) Stetson University	11,99			4,59			2,33	5 2,10	5 2



	<u> </u>			equired fe					
	Undergr	aduate s	tudents	Grad	uate stu	dents			
		Pui	olic		Pul	olic		·	
State or other area and institution			Out			Out			Meals
		In-	-of-		in-	-of-			per
	Private	state	state	Private	state	state	Room	Board	week
Florida continued			 	– – Dolla	ars — — -	- 			1
Tionua - continueu	<u> </u>			_				ļ	<u> </u>
(H) Talmudic College of Florida	4,950			4.050			0.500		
(H) Tampa College	3,919		ļ	4,950			3,500	*	21
Tampa College - Brandon	3,919			3,788				<u> </u>	
(H) Tampa College - Lakeland	3,562	_		3,789					
(H) Tampa College - Pinellas	3,731			3,574					
(H) The University of West Florida	3,731	1,702	6,605	3,374	2,608	0.000	1.700	4 000	\
Trinity Baptist College	2,630	1,702	0,003		2,006	8,680	1,760	1,200	V
(H) Trinity College at Miami	6,300						1,150	1,580	21
(H) Trinity College of Florida	3,270			3,840			3,240 1,800		15 5
Trinity School of Biblical Studies	2,700			3,040			1,000		- 3
Ultra Sound Diagnostic School@	2,700								
United Bible College and Seminary	1,800			3,390				_	
(H) University of Central Florida	1,000	1,756	6,659	3,390	2.670	9.749	0.000	0.040	
(H) University of Florida		1,770	6,890		2,670	8,743	2,260	2,046	19
(H) University of Miami	15,880	1,770	0,090	11,694	2,720	9,250	1,890	2,190	V
(H) University of North Florida	13,000	1,732	6,730	11,094	0.000	0.000	3,645	2,585	20
(H) University of Sarasota	5,904	1,732	6,730	E 004	2,696	9,032	3,444	*	V
(H) University of South Florida	3,504	1,859	C 750	5,904	0.704	0.000	4.040		
(H) University of Tampa	12,280	1,639	6,758	0.000	2,731	8,803	1,646	1,970	20
(H) Walden University	12,200			6,600			2,160	2,290	19
(H) Warner Southern College	6,580			10,805			4 500		
(H) Webber College	5,590						1,500	1,670	19
West Florida Baptist Institute	750			000			930	1,930	19
Yeshivah Gedolah Rabbinical College	5,500			600					
Zoe College Inc	1,980			5,500 1,980			4,500		20
	1,500			1,960			-		
Georgia									
State average+-	C 000		4 700	2.000					
Oldie average +	6,938	1,773	4,736	6,380	1,738	4,590	1,731	1,724	19
(H) Agnes Scott College	10 105			0.405					<u>-</u>
(H) Albany State College	12,135	4 774		6,135			5,000	*	21
(H) American College for the Applied Arts	9 240	1,771	3,153		1,771	3,153	1,800	1,425	21
(H) Armstrong State College	8,340	1 500	4 004				3,750		
Atlanta Bible College	7,920	1,568	4,331		-		1,806	1,500	17
(H) Atlanta Christian College							960		
(H) Atlanta College of Art	4,364						2,830	*	20
Atlanta Law School**	9,445						3,000		
(H) Augusta College		1							
(H) Berry College		1,591	4,354		1,591	4,354			
(H) Beulah Heights Bible College	8,050			7,236		!	1,870	1,870	14
(H) Brenau University	2,400						1,300		
	8,823			2,940			5,911		19
(H) Brewton - Parker College	4,371			L			1,050	1,320	19
Carver Bible Institute and College** (H) Clark Atlanta University									
	7,460			5,562			1,970	1,970	21
(H) Clayton State College		1,495	4,258]		
(H) Columbia Theological Seminary				5,445			1,450	2,278	18
(H) Columbus College		1,600	4,363		1,600	4,363	2,916	*	10
(H) Covenant College	9,200	· · - 		1,815			1,764	1,980	21
Covington Theological Seminary**		_ 					J		
(H) Devry Institute of Technology	5,609	· ±]		i		-	

See footnotes at end of table.



	11			quired fe		lant-			
	Undergra			Gradi	uate stud				
	İ	Pub			Pub				Meals
State or other area and institution		1	Out		1	Out -of-			per
	D.:	In-	-of-	D-14-	ln-		Da ===	Daged.	, ,
	Private	state	state	Private Dolla	state	state	Room	Board	week
Georgia continued									
(H) Emmanuel College	4,360						1,424	1,566	21
(H) Emory University	16,820			16,600			3,310	1,800	11
(H) Fort Valley State College		1,775	4,540	<u> </u>	1,775	4,540	1,110	1,350	19
Georgia Baptist College	2,130			2,130					
Georgia Baptist College of Nursing	768						990	 	
Georgia Baptist Hospital Clinical Pastoral Ed Ctr**						4.450	4 005		
(H) Georgia College		1,693	4,456	ļi	1,693	4,456	1,305	1,311	10
(H) Georgia Institute of Technology Main Campus		2,277	6,765	40.477	2,265	6,765	4,404		<u> </u>
Georgia School of Professional Psychology		1.007	4,570	12,477	1,807	4,570	1,520	1,710	21
(H) Georgia Southern University		1,807	4,362		1,680	4,362	1,110	 	i
(H) Georgia Southwestern College		1,680		1	1,404	4,352	1,110	1,410	21
(H) Georgia State University Immanuel Baptist Theological Seminary**		2,019	6,452		1,404	4,359		 	
				7,941				 	
(H) Institute of Paper Science and Technology				4,155			2,860	1,500	19
(H) Interdenominational Theological Center (H) Kennesaw State College		1,558	4,321	4,100	1,332	3,642	2,000	1,500	13
<u> </u>	7,197	1,556	4,521	4,995	1,002	3,042	1,425	1,980	21
(H) Life Callege	3,600			6,760			1,420	1,500	
(H) Life College Luther Rice Seminary	2,512			2,512					
	2,312	2,085	5,775	2,312	2,085	5,775	1,242	 	
(H) Medical College of Georgia	11,160	2,000		3,600	2,000	0,775	1,866		21
(H) Mercer University (H) Mercer University in Atlanta	6,750			4,740		-	1,000	2,037	
(H) Morehouse College	8,000		<u></u>	7,70			2,990	2,234	21
(H) Morehouse School of Medicine				16,436		i	2,000	- 2,204	
(H) Morris Brown College**				10,100					
National Center for Paralegal Training				3,800		ł	İ		†
(H) North Georgia College		1,641	4,404		1,641	4,404	1,110	1,335	21
(H) Oglethorpe University	11,990		.,,,,,,,		.,,,,,,,,,,,,,,,,,,,,,,,,,,,,,,,,,,,,,,	11,12	4,330	+	19
(H) Paine College	5,760						1,110		+
(H) Piedmont College	4,920						920		
(H) Reinhardt College	4,320			<u> </u>			3,525		21
(H) Savannah College of Art and Design	9,180		İ	9,180			3,200		1
(H) Savannah State College		1,741	4,504	+			1,005		
(H) Shorter College	6,670			3,150			1,440		
(H) Southern College of Technology		1,648	4,411	1	1,422	3,732	1,275	+	· —
(H) Spelman College	7,452						3,000		
St Joseph Hospital School of Histologic Technique**									
(H) Thomas College	3,024								
(H) Toccoa Falls College	6,104	<u> </u>					3,566	*	2
(H) University of Georgia		2,250	5,940		2,250	5,940	1,650	1,755	
(H) Valdosta State University		1,729	4,492	· 	1,729	4,492	1,290		
(H) Wesleyan College	11,195			T			1,434	- 	
(H) West Georgia College		1,766	4,529		1,766	4,529	1,290	1,485	1 !
Hawaii									
State average+ -	5,409	1,229	3,696	8,009	1,957	5,757	2,930	1,840) 1!
			3,090	, 0,009	1,937	3,737			
(H) Brigham Young University—Hawaii Campus	2,225	1		4.000	ļ		4,200		20
(H) Chaminade University of Honolulu	9,990	<u></u>		4,920 15,000			2,560	1,840) _ V



•	Undergra	aduate st		quired fe Gradi	uate stud	ents			
		Pub	lic		Pub	lic			
State or other area and institution			Out			Out			Meals
	Private	In- state	of- state	Private	In- state	−of− state	Room	Board	week
			=====	Dolla	irs				
Hawaii - continued									 -
								*	ļ.,,,
(H) Hawaii Pacific University	5,900			5,900			5,600		<u>V</u>
(H) International College and Graduate School	2,930			2,325					
Japan – America Institute of Management Science				11,900			_		-
Oriental Medical Institute of Hawaii**									
Redemption Bible College**	6,000						3,300	ļ <u>.</u>	 -
(H) Tai Hsuan Foundation - Colof Acupuncture & Herb Med	6,000	1,320	3,920				4,129	*	19
(H) University of Hawaii at Hilo (H) University of Hawaii at Manoa	+	1,320	4,357		1,957	5,757	4,129	*	19
		870	2,810	<u></u>	1,337		7,123		
(H) University of Hawaii at West Oahu	+	- 670	2,010						
ldaho									
State average -	8,451	1,467	4,738	3,960	1,947	5,335	1,254	1,770	16
				, = = =					
(H) Albertson College of Idaho	13,145						1,575	1,920	·
(H) Boise Bible College	3,443			ļ <u>-</u> .			1,054	1,872	·
(H) Boise State University	<u> </u>	1,518	4,168		1,910	4,560	1,805	1,401	15
(H) Idaho State University	<u> </u>	1,602	5,216		2,030	5,644	1,260	1,560	·
(H) Lewis-Clark State College		1,320	4,240	<u> </u>		_	810	2,240	·
(H) Northwest Nazarene College	8,766			3,960			1,020	1,625	1
(H) University of Idaho		1,426	5,326		1,900	5,800	3,400	<u> </u>	20
Illinois									
State average+ ~	8,929	2,690	6,760	7,837	2,710	6,830	2,114	1,936	19
(H) Adler School of Professional Psychology				8,820	·				
(H) American Conservatory of Music	11,000			10,700					
(H) American Islamic College	2,930						2,250		
(H) Augustana College	12,942						1,938	2,079	20
(H) Aurora University	9,700			5,820			1,716	1,965	20
(H) Barat College	9,690						4,300		19
(H) Bethany Theological Seminary				4,608			2,000		l
Bible Missionary Institute	1,344			ļ <u></u>			840	*	
(H) Blackburn College	7,820		, 				1,000		19
(H) Blessing Rieman College of Nursing	7,850						1,600		<u> </u>
(H) Bradley University	10,360			6,318			2,470	1,840	20
Brisk Rabbinical College**			·				<u> </u>	ļ	ļ
(H) Catholic Theological Union at Chicago				7,740			3,450	<u> </u>	J
Center for Psychoanalytic Study			· ·	4,800			ļ <u> </u>	<u> </u>	
Chicago Baptist Institute**				<u> </u>	L		ļ	ļ	
(H) Chicago College of Osteopathic Medicine	11,105	_		ļ. –	ļ <u>-</u>		3,174	1,488	V
Chicago National College of Naprapathy		ļ		9,125	L	_		ļ	
(H) Chicago School of Professional Psychology		ļ		13,725	<u> </u>		ļ <u> </u>		
(H) Chicago State University		2,198	5,894		2,294	6,182		4	
(H) Chicago Theological Seminary				4,959	ļ		4,101	 	ļ
Christian Life College	1,920	 		 	ļ	ļ <u>.</u>	2,000		_
(H) College of Saint Francis	9,100	ļ <u>.</u>		 	ļ <u> </u>		1,850		19
(H) Columbia College	6,928	ļ	ļ. -	6,926		ļ <u>.</u>	4,100	4	
(H) Concordia University**	. i	İ	1	1	1	1		1	_



				equired fe					
	Undergr			Grad	uate stud				
		Pub			Pub				İ
State or other area and institution	i		Out			Out			Meals
		In	-of-		in-	-of-			per
	Private	state	state	Private	state	state	Room	Board	week
				– – Dolia	rs				
Illinois - continued						_			
(H) Devry Institute of Technology-Chicago	5,609								
(H) Devry Institute of Technology-Addison	5,609			1					
(H) East-West University	6,185								
(H) Eastern Illinois University		2,600	6,296		2,696	6,584	1,402	1,546	18
(H) Elmhurst College	9,676						2,000	1,924	20
Erikson Institute for Advanced Study Child Develop	1 - 1,0,0		-	10,422				,,,,,,,,,,,,,,,,,,,,,,,,,,,,,,,,,,,,,,,	
(H) Eureka College	11,105			10,122			1,535	1,915	21
(H) Forest Institute of Professional Psychology	11,100			7,785			.,,,,,,	1,010	
(H) Garrett-Evangelical Theological Seminary				3,250			1,560	2,340	15
(H) Governors State University	+	1,978	5,674	0,200	2,074	5,962	1,000	2,040	"
(H) Greenville College	9,910	1,370	0,074	 	2,014	0,002	1,930	2,430	
	8,590						1,300	2,430	-
(H) Harrington Institute of Interior Design		_					* 000	0.600	
Hebrew Theological College	7,320			 	_		1,200	2,600	20
(H) Illinois Benedictine College	9,950						1,520	2,460	20
(H) Illinois College	7,550						1,650	2,000	20
(H) Illinois College of Optometry@							2,490	1,200	
(H) Illinois Institute of Technology	13,750			14,200			2,065	2,545	21
Illinois Missionary Baptist Institute@					_			<u> </u>	<u> </u>
(H) Illinois School of Professional Psychology				12,668				ļ	ļ
(H) Illinois State University		3,253	8,203	<u> </u>	2,782	6,790	1,494	1,666	18
(H) Illinois Wesleyan University	13,395						2,225	1,760	V
Industrial Engineering College**			ļ						<u> </u>
(H) Institute for Clinical Social Work				6,000					
Institute for Psychoanalysis@									<u> </u>
(H) International Academy of Merchandising and Design	7,950								<u> </u>
(H) John Marshall Law School				4,840					
(H) Judson College	8,884						2,211	2,211	21
(H) Keller Graduate School of Management Inc				9,300					
(H) Kendall College	7,800	7					2,292	2,565	15
(H) Knowledge Systems Institute				6,000			1,800		
(H) Knox College	14,955						1,716	2,142	20
(H) Lake Forest College	16,175	<u>-</u>	i -			i	2,095	† 	+
(H) Lake Forest Grad Sch of Management – Lake Forest@	1.5,1,7							1,1,1	
(H) Lake Forest Grad Sch of Management – Schaumburg@			İ	 	i				
(H) Lake Forest Grad Sch of Management-Chicago@		-		†					
Lakeview College of Nursing	5,628			 				†.	
(H) Lewis University	10,112			5,922	<u> </u>		1,950	2,390	20
(H) Lincoln Christian College and Seminary	4,304			3,544	_	 	2,750		18
				 		 	<u> </u>	†	
(H) Luthern School of Theology at Chicago	10,470			7,080	 	 	3,864	1,446	21
(H) Lutheran School of Theology at Chicago	0.100		ļ 	5,250		 	225	1 200	
(H) MacMurray College	9,160		-		 	1	1,660	1,980	19
(H) McCormick Theological Seminary			-	5,055	-	-			-
(H) McKendree College	7,450	<u> </u>	<u> </u>	 _		 	1,750		15
(H) Meadville-Lombard Theological School				11,955			300		
(H) Mennonite College of Nursing	7,560		ļ			<u> </u>	1,734	- 	
(H) Millikin University	11,240		<u> </u>	<u> </u>			2,168		20
(H) Monmouth College	12,900				1		1,880	1,920	2
(H) Moody Bible Institute	838			3,689			2,436	1,624	20
(H) NAES College**									
(H) National College of Chiropractic									1



				quired fe					
	Undergra			Grad	uate stud				
]]	Pub			Pub				
State or other area and institution			Out			Cut			Meals
		In-	-of-		In-	-of-			per
	Private	state	state	Private Dolla	state	state	Room	Board	week
1112				DONE	18				İ
Illinois - continued	-			_	-				
(H) National - Louis University	9,090			7,128			2,010	2,490	V
(H) North Central College	11,286			6,900			2,589	1,623	20
(H) North Park College and Theological Seminary	11,990			6,360			2,320	1,970	20
(H) Northeastern Illinois University		2,062	5,758		2,119	6,007			
(H) Northern Baptist Theological Seminary	1			4,500		· .			_
(H) Northern Illinois University	1	3,339	8,289		2,873	6,881	3,076	*	14
(H) Northwestern University	15,804			15,804			2,955	2,374	19
(H) Olivet Nazarene University	7,836			4,000			1,960	2,180	21
(H) Parks College of Saint Louis University	8,460			7,560			1,620	2,400	19
(H) Principia College	12,573						2,442	2,790	21
(H) Quincy University	9,532						1,646	2,258	19
(H) Ray College of Design-Chicago	8,280						i		
Ray College of Design - Schamburg	8,280								
(H) Robert Morris College	8,100								1
(H) Rockford College	11,500			11,500			1,710	2,090	19
(H) Roosevelt University	6,984			6,096			3,850	1,100	
(H) Rosary College	10,500			6,300			4,490	*	15
(H) Rush University	8,940			10,140		· · · · · · · · · · · · · · · · · ·	4,500		<u> </u>
Saint Anthony College of Nursing	6,400						625	ļ	1
Saint Elizabeth Hospital	1,000		 					 	
(H) Saint Francis Medical Center College of Nursing	6,343						1,150		i
(H) Saint Joseph College of Nursing	7,460						1	 	†
(H) Saint Xavier University	10,340			6.788			2,514	1,846	14
(H) Sangamon State University	10,010	2,108	5,642		2,132	5,777		1	†
(H) School of Art Institute of Chicago	13,380			14,550		, 9!''.' !	5,130	i	·
(H) Seabury - Western Theological Seminary	+ 19,000	-		8,540			4,260		15
(H) Shimer College	11,200	···· - · - · - · - ·	t- · · · ·	1 0,5,10			1,650	 	4
(H) Southern Illinois University - Carbondale	11,200	3,052	7,552	†	2,598	6,198		1,304	1 19
(H) Southern Illinois University – Edwardsville		2,199	† -		2,230	5,927	1,395	1,388	·+- · ·
(H) Spertus College		2,133	0,000	5,475	2,200	0,521	1,000	1,000	
(H) St Johns College - Department of Nursing	6,010	:		1 3,713			1,650		
	0,010		 	325			1,000	 -	 -
St Johns Hospital School of Dietetics St Johns Hospital School of Medical Technology	800		:	323			4., -, _, 	 	
St Sava Serblau Orthodox School of Theology	5,015	 		·		·	1,100	*	2
Swedish American Hospital School of Medical Techn@		···	r ·				480	1	┼ <u>-</u>
(H) Telshe Yeshiva - Chicago	7,300	 	 	7,300			1,400	1,000	2
	9,460		1	1.300		ļ	1,950	1	
			-	-			2,080		
(H) Trinity College (H) Trinity Evangelical Divinity School	9,600			7,218	ļ		1,620	1	
Addition 1. A company of the Company	10.007	 		·• · · · · · ·	, 	1	· ·	••	
(H) University of Chicago	18,207	i		18,582		:	3,155	2,975	<u> </u>
(H) University of Health Sciences - Chicago Medical Sch	13,100	0.400	7.004	14,000	4.000	0.500		0.000	1
(H) University of Illinois at Chicago		3,439		•	4,066	9,568			
(H) University of Illinois at Urbana		3,506	8.018	1	4,016	9,548		•	:
(H) University of Saint Mary of the Lake Mundelein Sem				9,925	į - · ·	! -	3,294	•	2
(H) Vandercook College of Music	8,980		4	<u>:</u>	1		5,000		. 2
(H) West Suburban College of Nursing	9,596	ļ <u></u>			1	Ī			4
(H) Western Illinois University	• • • • • • • • • • • • • • • • • • • •	2,548	6,244	1	2.644	6.532			, ,
(H) Wheaton College	10.640	:	, †	6.480	!		2,360	1,710) 2
			t		:	:	1 .		
a contract of the contract of	•	:				·	.	:	
		:	1	1			1		J



and residence status, control of institution, state	Or Other a			equired fe		rear 136	34-	COILLII	l l
	Undergr	aduate si			uate stud	lents			
		Pub			Pub				
State or other area and institution			Out			Out		•	Meals
		ín-	-of-		In-	-of-			per
·	Private	state	state	Private	state	state	Room	Board	week
Indiana									
State average+-	8,833	2,423	6,434	5,258	2,484	6,014	1,685	2,055	19
(H) Anderson University	9,520			4,248			1,860	1,720	V
(H) Ball State University		2,656	6,584		2,800	6,728	3,376	*	21
(H) Bethel College	8,700			3,830			1.250	1,700	V
Bristol University	4,800			5,056					
(H) Butler University	12,280			3,060			1,780	2,360	20
(H) Calumet College of Saint Joseph	3,400								
(H) Christian Theological Seminary				4,152					
(H) Concordia Theological Seminary				4,158			4,400	*	17
(H) DePauw University	13,700	-					2,415	2,415	19
(H) Earlham College	15,327						1,899	2,157	V
(H) Franklin College of Indiana	9,990	_					1,710	2,160	19
(H) Goshen Biblical Seminary				3,994					
(H) Goshen College	8,770						1,700	1,890	21
(H) Grace College and Theological Seminary	8,450			6,030			1,790	1,880	20
(H) Hanover College	7,750						1,350	1,850	20
Heritage Baptist University	2,340			2,340			2,090	*	20
(H) Huntington College	9,490			5,280			3,730	*	19
Hyles - Anderson College**									
Indiana Bible College**									
Indiana Christian University	1,600			2,160			1,500		
(H) Indiana Institute of Technology	7,454						3,540	*	18
(H) Indiana State University		2,622	6,410		2,016	4,536	1,717	1,870	11
(H) Indiana University – Bloomington		2,988	9,186		3,038	8,306	1,833	1,900	20
(H) Indiana University – East		2,250	5,721		2,380	5,324			
(H) Indiana University – Kokomo		2,244	5,715		2,374	5.318			
(H) Indiana University – Northwest		2,250	5,721		2,380	5,324			
(H) Indiana University - Purdue University - Fort Wayne		2,310	5,604		2,338	5,234			
(H) Indiana University - Purdue University - Indianapolis	_	2,634	7,910	ļ	2,846	8,114			
(H) Indiana University – South Bend		2,290	6,141		2,433	5,748			
(H) Indiana University – Southeast		2,260	5,731		2,390	5,334			
(H) Indiana Wesleyan University	8,660			8,660			1,512	2,160	20
(H) ITT Technical Institute	7,979								
(H) ITT Technical Institute – Indianapolis	7,765								
(H) Lutheran College of Health Professions	4,914						1,728		
(H) Manchester College	9,600			9,600			1,780	1,860	20
(H) Marian College	9,360						3,616	*	20
(H) Martin University	4,840			3,640					
(H) Mennonite Biblical Seminary				3,994					
(H) Oakland City College	6,983			3,000			950	1,890	15
(H) Purdue University – Calumet Campus		2,290	5,662		2,316	5,268			
(H) Purdue University - Main Campus		2,696	8,848		2,696	8,848	1,620	2,320	20
(H) Purdue University - North Central Campus		2,272	5,644		2,316	5,268			
(H) Rose – Hulman Institute of Technology	12,390			12,390			1,950	2,034	18
(H) Saint Francis College	8,300			4,842			1,130	2,500	20
(H) Saint Josephs College	10,830						3,900	*	20
(H) Saint Mary-of-the-Woods College	10,670			4,014			1,590	2,540	20
(H) Saint Marys College	12,416						2,496	1,756	19
(H) Saint Meinrad College	6,025						4,226	*	21
(H) Saint Meinrad School of Theology				6,548			4,226	*	21



				quired fe			-		
	Undergra			Gradu	ate stud		-		Meals
		Pub		-	Pub				
State or other area and institution			Out	İ		Out			per
		In-	-of-	Private	In- state	-of-	Room	Board	week
	Private	state	state	Dolla		state			WEEK
Indiana continued		1	I	1	1	İ			
maiana continues									
(H) Taylor University Ft Wayne	8,100						1,500	1,900	21_
(H) Taylor University-Upland	10,650						1,800	2,000	21
(H) Tri-State University	9,642						4,260	**	19
Trinity Theological Seminary and Coll of the Bible	1,245			1,405					
(H) University of Evansville	11,130			300			1,750	2,420	19
(H) University of Indianapolis	10,590			10,080			1,764	2,156	21
(H) University of Notre Dame	15,810			15,690			4,060	*	21
(H) University of Southern Indiana		2,163	5,193		2,449	4,843	1,660		
(H) Valparalso University	11,720			2,970			1,790	1,300	20
(H) Wabash Coilege	12,450					_	1,355	2,645	19
								 	-
lowa								-	
	0.100	0.550	7.040	6.700	0.747	7 407	1,548	1,826	20
State average+-	9,193	2,352	7,040	6,726	2,717	7,407	1,548	1,020	20
48.08	2,000						1,634		
Allen College	3,996 9,780						1,698	1,845	20
(H) Briar Cliff College	12,565						1,886	1,699	
(H) Buena Vista College	10,239						1,638		+
(H) Central University of Iowa	10,239			10,455			1,750	1,750	+
(H) Clarke College	12,805			10,433			1,950		
(H) Coe College (H) Cornell College	14,103		•	-			1,920	2,277	
(H) Divine Word College	6,036	 -					600	600	
(H) Dordt College	9,150						1,100	1,390	
(H) Drake University	12,780			13,090		_	2,340	+	20
(H) Emmaus Bible College	2,161						3,800	+	21
(H) Faith Baptist Bible College and Seminary	4,892			4,752			1,122	1,916	19
(H) Graceland College	8,680		_				1,050	1,870	19
(H) Grand View College	9,870						2,000	1,360	20
(H) Grinnell College	15,368						2,032	2,390	21
(H) Hamilton Technical College	5,250								
(H) Iowa State University		2,352	7,386		2,764	7,694	1,524	1,580	20
(H) Iowa Wesleyan College	9,850						1,500	2,000	
(H) Loras College	10,500			5,400			1,830	+	
(H) Luther College	12,375						1,700		
(H) Maharishi International University	10,906	<u> </u>		11,858			1,064	1,696	3 21
Marian Health Center School of Medical Technology				2,000		<u> </u>	<u> </u>	ļ	ļ
Mercy Hospital School of Clinical Lab Science Tech	1,000			1,000		ļ	2,000	<u> </u>	
Mid-America Reformed Seminary**				<u> </u>			ļ		
(H) Morningside College	10,376			10,376			1,760		
(H) Mount Mercy College	9,900	+			ļ	ļ	1,350		
(H) Mount St Clare College	9,200		ļ				1,610		
(H) Northwestern College	9,300		_				1,250	1,700	20
(H) Palmer College of Chiropractic	12,735		ļ	5,250		ļ			1
(H) Saint Ambrose University	9,850		 	5,526	<u> </u>	-	3,830	*	19
Saint Lukes Hospital Medical Technology Program	2,000		 	<u> </u>	-	-	 _ =	+	
(H) Simpson College	10,720			 		 	1,770		
(H) Teikyo Marycrest University	9,390		 	5,940		-	1,360		
(H) Teikyo Westmar University	9,780		 		ļ		1,500		
(H) University of Dubuque	10,530	2,352	7,740	5,220	2,764	8,060	1,775	_+	



and residence status, control of institution, state	0			equired for		year 19:	93-94-	-contin	uea
·	Undergi	aduate s			luate stu	dents	1		
		Pul			T	olic	1		
State or other area and institution			Out	1		Out	1		Meals
		ln-	-of-		ln-	of	Ì	İ	per
	Private	state	state	Private	state	state	Room	Board	Week
lowa continued			: ==== :	Doll	ars	 			WOOK
- Committee				 					<u> </u>
(H) University of Northern Iowa		2,352	5,994	† — –	2,624	6,468	1,258	1,527	20
(H) University of Osteopathic Medicine and Health Sci	7,800			10,000		,			
(H), Upper Iowa University	8,840						1,360	1,700	19
(H) Vennard College	5,590						728	1,952	21
(H) Wartburg College	11,080						1,580	1,870	V
(H) Wartburg Theological Seminary				3,300			1,530	1,655	19
(H) William Penn College	10,290						1,310	1,800	20
Kansas									
State average -	6,853	1,667	4,884	6,064	2,224	5,726	1,332	1,773	19
(H) Baker University	7.00								
Baker University Sch of Prof and Grad Studies - Spgs	7,990			9,400			1,850	2,200	19
Baker University School of Nursing	6,445			6,250					
(H) Barclay College	6,500								
	3,645						300	1,850	21
	9,060						1,800	2,150	20
(H) Bethany College	8,000						1,496	1,862	18
(H) Bethel College	8,180						1,475	1,875	20
(H) Central Baptist Theological Seminary				4,460			1,375		-
(H) Central College	7,250						1,200	1,870	21
(H) Emporia State University		1,684	4,818		2,010	5,114	1,450	1,550	19
(H) Fort Hays State University		1,378	3,895		1,237	3,099	2,906	*	15
(H) Friends University	8,185			5,200			1,180	1,800	19
(H) Haskell Indian Junior College		45	45				25	0	19
Kansas City College and Bible School	2,925						1,105	1,365	21
(H) Kansas Newman College	7,380			5,976			1,410	1,850	19
(H) Kansas State University of Agriculture and App Sci		1,975	6,593		2,383	6,941	3,120	*	20
(H) Kansas Wesleyan University	8,020						1,350	1,850	18
(H) Kansas Wesleyan University - Overland Park	4,800								
(H) Manhattan Christian College	4,000						1,180	1,490	15
(H) McPherson College	7,810						1,430	2,120	19
(H) Mid-America Nazarene College	6,483			9,840			3,617	#	V V
(H) Ottawa University	7,250						1,300	1,945	
(H) Ottawa University - Kansas City@							1,000	1,340	19
(H) Pittsburg State University		1,664	4,798		1,990	5,094	2,814	*	
(H) Saint Mary College	7,550		- 1,		1,000	0,004	1,650		19
(H) Southwestern College	6,500						1,500	2,050	21
(H) Sterling College	7,890							2,032	19
(H) Tabor College	8,050						1,350	1,950	14
Topeka School of Medical Technology	1			1,320			1,400	2,010	19
(H) University of Kansas Main Campus		1,920	6,538	.,020	2,328	6 900	1 040	1 010	
(H) University of Kansas Medical Center	 	1,704	6,210		2,172	6,886	1,640	1,640	19
(H) Washburn University of Topeka		2,642	4,562		3,272	6,730	0400		
(H) Wichita State University	 	1,995	6,501		2,403	4,982	3,160	*	18
			5,001		2,403	6,961	3,141		



and residence status, control of institution, stat		luitio	n and re	equirea <u>sec</u>	<u> </u>		ļ		
•	Undergra			Gradu	ate stud			ļ	
		Pub		-	Publ				Meals
State or other area and institution		}	Out			Out			per
		in-	−of−		ln-	-of-	n	Deard	•
	Private	state	state	Private Dolla	state	state	Room	Board	week
Kentucky									
Remucky								4 740	
State average -	5,056	1,844	5,074	3,576	2,014	5,584	1,541	1,710	18
	270			0			1,100	1,380	18
H) Alice Lloyd College H) Asbury College	8,322						1,284	1,494	21
H) Asbury Theological Seminary				6,090			968	1,551	20
(H) Bellarmine College	8,072			7,290			2,000	800	V
(H) Berea College	183						1,263	1,436	21
(H) Brescia College	6,700			 -			3,100	1,850	15
(H) Campbellsville College	5,720			 			1,150 2,050	1,970	14
(H) Centre College	11,600	 		 			880	1,300	15
(H) Clear Creek Baptist Bible College	2,320	 		 			360	1	1
College of the Scriptures	6,230			3,240			1,410	2,116	20
(H) Cumberland College	0,200	1,700	4,700		1,860	5,180	1,090	1,720	20
(H) Eastern Kentucky University (H) Frontier School of Midwifery and Family Nursing		11.50		7,500					
(H) Georgetown College	7,300	†·		1,320			1,800	1,800	
(H) Kentucky Christian College	4,288			1,520			3,420	*	19
(H) Kentucky Mountain Bible College	2,605						680		
(H) Kentucky State University		1,600	4,600)	1,760	5,080	1,226	1,456	
(H) Kentucky Wesleyan College	7,600					ļ -	1,750	2,200	19
Lexington Baptist College	1,130	<u> </u>		<u> </u>		ļ	0.040	ļ <u> </u>	
(H) Lexington Theological Seminary		ļ	ļ	3,770	ļ	-	2,616 1,340		19
(H) Lindsey Wilson College	6,080		 	750		 	1,200		10
Louisville Bible College	958			1,755			1,845		10
(H) Louisville Presbyterian Theological Seminary	1,680		 	1,733			1,312		 -
(H) Mid-Continent Baptist Bible College	6,660	-1				† -	1,850		
(H) Midway College		1,800	4,800	<u></u>	1,960	5,280			19
(H) Morehead State University		1,780			1,940	5,260	- +		17
(H) Murray State University (H) Northern Kentucky University		1,720			1,880			1,550	19
(H) Pikeville College	5,500						3,000) *	19
Portland Christian School of Biblical Studies	750								
Simmons Bible College	480					<u> </u>			
(H) Southern Baptist Theological Seminary				1,475			4,200		
(H) Spalding University	7,89		<u> </u>	4,776	ļ	 	2,600		15
(H) Sue Bennett College	4,72		-		-		1,286		3 21
(H) Sullivan College - Louisville	7,20		-			- 	2,610		4 15
(H) Thomas More College	9,12				 	 	1,590 2,400		
(H) Transylvania University	10,67			7,000			79		
(H) Union College	7,00	2,278	6,19	7,000	2,478	6,798			10
(H) University of Kentucky		2,270			2,370				
(H) University of Louisville		1,70			1,864				- 1
(H) Western Kentucky University		1,,,,							
Louisiana					ļ				
State average+-	5,22	3 2,18	9 4,47	77 4,460	3 2,128	3 4,07	9 1,62	9 1,61	0 18
American Christian Schools of Religion**						-			
(H) Centenary College of Louisiana	8,40	6		500	2		1,40		
(H) Dillard University	6,40					1	3,55	io <u>*</u>	2



and residence status, control of institution, state of	. Julia a			equired fe		yeai 195		-conun	ueu
	Undergr	aduate st			uate stud	dents	1		
		Pub			Put		1		1
State or other area and institution			Out]		Out			Meals
		ln~	-of-		In-	-of-			per
	Private	state	state	Private	state	state	Room	Board	week
Louisiana continued				Dolle	นธ		- 		
Louistaria - Continued	 				,-				
Evangel Christian University of America	1,150			4 000					
(H) Grambling State University	1,150	2,088	2 020	1,200	1 000	0.500	4 574	4 222	
(H) Grantham College of Engineering	2,050	2,088	3,838	 	1,838	3,588	1,574	1,062	19
Louisiana Baptist University	2,000			2,200					
(H) Louisiana College	5,190			2,200			1,260	1 704	
(H) Louisiana St Univ & Agrl & Mech & Hebert Laws Ctr	3,100	2,625	5,925		2,628	5,928	1,720	1,724 1,260	21
(H) Louisiana State University-Medical Center	†- 	3,359	6,484		2,828	5,953	1,720	1,200	15
(H) Louisiana State University-Shreveport	 	2,060	4,990		1,820	4,390	1,620		
(H) Louisiana Technical University		2,169	3,624	-	2,169	3,624	1,245	1,080	V
(H) Loyola University in New Orleans	10,625			9,753	2,100	0,02-4	2,890	2,340	19
(H) McNeese State University		1,968	3,848	2,7,00	1,958	3,838	1,110	1,200	15
(H) New Orleans Baptist Theological Seminary	1,200			1,200	.,555	2,000	1,377	1,200	
(H) Nicholls State University		1,981	4,573		1,981	4,573	2,550	*	19
(H) Northeast Louisiana University		1,925	3,685		1,931	3,693	1,980	*	V V
(H) Northwestern State University of Louisiana		2,071	4,081		2,027	4,037	980	1,236	19
(H) Notre Dame Seminary Graduate School of Theology				5,276			4,250	*	21
(H) Our Lady of Holy Cross College	4,500			5,040					
(H) Saint Joseph Seminary College	5,530						1,950	2,250	21
(H) Southeastern Louisiana University		1,760	3,560		1,750	3,100	980	1,140	10
(H) Southern University and A & M College - Baton Rouge		2,028	3,950		2,046	3,502	1,508	1,343	21
(H) Southern University - New Orleans		1,656	3,426		1,876	3,394			-
(H) Tulane University of Louisiana	18,760			18,760			3,180	2,600	19
Union Baptist Theological Seminary	380			380					
(H) University of New Orleans		3,052	6,394		3,052	3,199	1,550	1,556	14
(H) University of Southwestern Louisiana		1,897	4,297		1,884	4,284	2,082	*	15
World Evangelism Bible Col & Seminary - Baton Rouge	85			100					
World Evangelism Bible Col & Seminary – Baton Rouge**	ļ								
(H) Xavier University	6,650			4,685			1,850	1,950	19
Ad at a	ļ	j							
Maine	ļ								
Olds and a second	ļl							<u>_</u>	
State average -	11,572	3,038	7,084	7,188	4,384	7,306	2,141	2,202	20
(H) Pages Theological Consistence	<u> </u>								
(H) Bangor Theological Seminary	6,351			6,351			1,719		
Bangor Theological Seminary in Portland (H) Bates Collegess				6,351			1,638		
(H) Bates College\$\$ (H) Bowdoin College	23,990			·					20
	18,300						2,605	3,250	19
(H) College of the Atlantic	17,840						2,860	2,680	21
(H) Husson College	13,287			_13,287			2,460	1,400	<u>V</u>
(H) Maine College of Art	7,530			1,780			3,780	*	21
(H) Maine Maritime Academy	10,600		==				2,980	2,196	17
New England Eaptist Bible College		3,850	6,795	l 1	8,000	8,000	1,538	2,858	21_
(H) Saint Josephs College	3,710								 -
(H) Thomas College	9,545				ì	ļ	4,850	*	21
(H) Unity College	8,850						2,150	2,300	19
(H) University of Maine	8,235						2,097	2,563	20
(H) University of Maine at Augusta	i l	3,406	8,806		2,705	7,133	2,385	2,195	19
(H) University of Maine at Farmington		2,685	6,345						
(H) University of Maine at Farmington	!	2,910	6,750		!		2,034	1,756	21
(H) University of Maine at Machias		2,760	6,510				1,825	1,775	20
The state of them to de the state of the sta	' · · · · · · · · · · · · · · · · ·	2,785	6,535	l.			1,755	1,775	20

and residence status, control of institution, state		Tuitio	n and re	quired fee	es				
	Undergra	duate st	udents	Gradu	ate stud				İ
		Pub	lic		Pub	lic			
State or other area and institution			Out			Out			Meals
		ln-	-of-		ln-	-of-			per
	Private	state	state	Private Dolla	state	state	Room	Board	week
Maine — continued									
and the state of the same late		2,850	6,600				1,814	1,680	20
(H) University of Maine at Presque Isle	11,195	2,000	0,000	8,170			4,875	*	19
H) University of New England	- 11,195	3,054	8,334		2,448	6,786	2,254	2,196	19
(H) University of Southern Maine	11,000	0,004	0,001		- = -		4,900	*	19
H) Westbrook College	11,000								
Maryland							 		
State average -	9,413	3,137	6,314	6,576	3,339	4,424	2,590	2,108	18
(H) Baltimore Hebrew University	2,720			1,680					
(H) Bowie State University		2,736	5,128		2,417	2,417	2,031	1,532	15
(H) Capitol College	8,028]		2,730		ļ
(H) College of Notre Dame Maryland	10,550						5,400	*	19
(H) Columbia Union College	9,500						1,950	1,500	
(H) Coppin State College		2,605	4,677		2,079	2,223	3,040	1,500	19
Eastern Christian College	2,780						1,500	1,200	10
Foundation for Advanced Education in the Sciences@			ļ						
(H) Frostburg State University		2,666	5,296		2,706	2,814	2,160	+	
(H) Goucher College	14,300		ļ				3,995	1,900	1
Harvest Christian College	1,200			1,200				ļ	
(H) Hood College	13,258			3,420			3,110	2,642	1!
Institute for Advanced Montessori Studies				3,800			ļ	<u> </u>	ļ
(H) Johns Hopkins University	17,900			17,900			3,965		
(H) Loyola College	12,165		<u></u>	4,365			6,060		<u>v</u>
(H) Maryland Institute College of Art	12,960	ļ		12,960			3,900	1,440	<u> </u>
Mercy Medical Center Dietetic Internship Program				0					
(H) Morgan State University		2,526	5,652		2,490	2,490	+		
(H) Mount Saint Marys College	11,725			4,200			3,050		
(H) Ner Israel Rabbinical College	3,200			3,200	ļ 		1,700	2,300	2
(H) Peabody Institute of Johns Hopkins University	13,900			13,900		<u> </u>	2,780	2,670	1
Potomac College	4,950		T						
(H) Saint Marys College of Maryland		4,400	6,700				2,450	2,050) 1
(H) Saint Marys Seminary and University	7,670		1	7,670	i	l	5,700	*	2
(H) Salisbury State University	1	3,026	5,694		2,736	3,048	2,400	2,090) 1
(H) Sojourner-Douglas College	5,100								
(H) St John's College	16,150			9,675			2,635	2,815	5 2
(H) Towson State University		3,122	5,624	1	2,898	3,042	2,600	1,730	1
(H) Traditonal Acupuncture Institute				16,300					
(H) University of Baltimore		2,874	5,114		4,317	4,317	7		
(H) University of Maryland Baltimore County		3,338			3,852			3 1,930	0 1
(H) University of Maryland Baltimore Professional Schs		3,760		-+	4,620				1
(H) University of Maryland College Park Campus		3,179			4,966				4 V
(H) University of Maryland Conleger and Countries (H) University of Maryland Eastern Shore		2,674			2,622				
(H) University of Maryland University College		3,880			4,362			1	
(H) Villa Julie College	6,880		1=		1			1	1
(H) Washington Bible College	4,450		 	4,866	1	-	1,430	1,91	o v
(H) Washington College	13,952			2,394		1	2,37		
(H) Washington College (H) Washington Theological Union	10,00	†	+	7,500		-	5,30		2
	13,750	ti		3,330		† -	2,43		
(H) Western Maryland College	1.4 / 🔼								



		Tuitio	on and re	quired fe					}
	Undergra	aduate si	tudents	Grad	uate stud	ents			
		Pub	lic		Pub	lic			1
State or other area and institution			Out			Out			Meals
		In-	-of-		in-	- of			per
	Private	state .	state	Private	state	state	Room	Board	week
				Dolle	us				1
Massachusetts									
State average+-	12,399	3,747	8,626	10,971	3,920	7,000	2,834	2,403	19
Outo arougy.	12,000	0,747	- 0,020	10,071	0,320	7,000	2,004	2,400	13
(H) American International College	8,690			4,962			2,018	2,478	19
(H) Amherst College	19,152						2,500	2,500	21
(H) Andover Newton Theological School				5,780			1,246	2,662	18
(H) Anna Maria College	10,800			3,534			4,835	*	21
Art Institute of Boston	9,660								ļ
(H) Arthur D Little Management Education Institute				24,700					
(H) Assumption College	11,595			6,000			3,370	2,300	V
(H) Atlantic Unio. College	10,700						1,950	1,600	20
(H) Babson College	16,445		<u> </u>	17,000			4,325	2,240	14
Baptist Bible College East	2,600						2,700	*	19
(H) Bay Path College	9,600						6,100	*	21
(H) Bentley College	12,830			12,240			2,600	2,760	17
(H) Berklee College of Music	10,690			10.000			6,560	*	19
Berkshire Medical Center School of Anesthesia				10,600					
(H) Boston Architectural Center	3,352								
Boston Center for Modern Psychoanalytic Stud Inc	10,000			2,070					ļ <u>-</u>
(H) Boston College Boston Institute for Psychotherapy Inc@	16,006			11,354			3,680	3,020	19
(H) Boston University	17,650			17 500			0.000	0.700	
(H) Bradford College				17,560			3,690	2,790	14
(H) Brandeis University	13,220 18,955			10 000			3,450	2,670	19
(H) Bridgewater State College	10,933	3,373	7,507	18,820	0.700	7 507	3,380	3,250	21
(H) Cambridge College		_ 3,373	7,307	12 910	3,728	7,507	2,226	1,650	19
(H) Clark University	17,000			12,810 16,600			0.000	0.100	10
(H) College of Our Lady of the Elms	10,974			4,680			2,300 4,665	2,100	19
(H) College of the Holy Cross	17,200	_		4,000			3,150		20 V
(H) Conway School of Landscape Design	17,200			14,500			3,130	3,150	
(H) Curry College	13,395			14,500			2,900		
(H) Eastern Nazarene College	8,765			6,760			3,400	*	21
(H) Emerson College	14,743			11,058			4,490	3,282	19
(H) Emmanuel College	11,973			8,672			5,800	*	19
(H) Endicott College	10,910			0,072		~	5,89C	*	19
(H) Episcopal Divinity School	1			9,200			1,660	2,200	15
(H) Fitchburg State College		3,234	7,368	0,200	2,870	3,350	2,330	1,398	
(H) Forsyth School for Dental Hygienists	11,973				-1375		6,680	*	V
(H) Framingham State College		3,154	7,288		3,509	7,288	2,210	1,316	19
(H) Gordon College	12,720				0,000	.,,550	2,600	1,470	21
(H) Gordon-Conwell Theological Seminary				7,428			1,130	1,990	19
(H) Hampshire College	19,490						3,280	1,880	15
(H) Harvard University	17,470			17,470			4,500	2,910	20
(H) Hebrew College	4,050			3,060					
(H) Hellenic College - Holy Cross Grk Orth Sch of Theol	6,935			6,935			4,920	*	19
(H) Lasell College	10,850				T		6,000	*	19
(H) Lesley College	12,450			8,220	1		3,200	2,100	19
Life Laboratories School of Medical Technology	950			950			<u> </u>	1	1
Longy School of Music	8,600			9,950				1	1
(H) Massachusetts College of Art		4,771	9,511		4,928	4,928	3,350	1,895	19
(H) Massachusetts College of Pharmacy & Allied Hith Sc	11,232	<u> </u>		5,428			6,720	*	21
(H) Massachusetts Institute of Technology	19,000			19,000	T		5,800	*	21



and residence status, control of institution, state c				quired fe	 es	1			
	Undergra				uate stude	ents			•
	2.100191	Pub			Publ				
State or other area and institution			Out	Ī		Out			Meals
State of other area and montagen	1	ln-	-of-		In-	-of-			per
	Private	state	state	Private	state	state	Room	Board	week
				Dolla	rs				
Massachusetts - continued									
	<u> </u>						1 705	2,097	21
(H) Massachusetts Maritime Academy		2,784	8,489	40.000			1,735	2,091	
(H) Massachusetts School of Professional Psychology	44.700			13,696			3,450	2,750	14
(H) Merrimack College	11,700			13,600				2,750	
(H) Mgh Institute of Health Professions	0.700			13,600					ļ
(H) Montserrat College of Art	8,700			9,040			2,710	2,810	21
(H) Mount Holyoke College	17,980			9,040		-	6,890	*	<u></u>
(H) Mount Ida College	9,810			14,600	i		4,700	2,290	14
(H) New England Conservatory of Music	14,600			14,600			4,700	2,200	 -
New England Dance Conservatory**		ļ		5.950	- i				
(H) New England School of Acupuncture inc	8,940			3,950			2,580	2,580	19
(H) Nichols College	8,940	3,493	7,627				2,250	1,850	19
(H) North Adams State College	10,000	3,493	7,021	12,075			3,630	3,330	19
(H) Northeastern University	12,998	 -		12,073			3,230	3,230	21
(H) Pine Manor College	15,190			 			0,200	0,200	-
(H) Radcliffe College**	11.850		 	 			2,700	2,900	19
(H) Regis College			 	 -			4,500	· · ·	20
(H) Saint Hyacinth College and Seminary	3,925			4,600			2,600	*	21
(H) Saint Johns Seminary	4,600	3.198	7,332		2,700	3,915	2,050	1,554	
(H) Salem State College	13,320		1,332	14,286	2,,00			1,00	1
(H) School of the Museum of Fine Arts	15,794		 	11,472			6,740	*	V
(H) Simmons College	18,120		 	11,7/2			2,740	2,880	
(H) Simons Rock College of Bard	18,136	· 		18,136		·-····	6,100		21
(H) Smith College	10,368			9,993	 		2,200		
(H) Springfield College	11,420		ļ -				2,998	t	
(H) Stonehill College	9,940			13,620				 -	
(H) Suffolk University (H) The Boston Conservatory	11,675		 	11,675		• • • •	5,925	*	19
	18,793		 	19,048			2,893	1	V
(H) Tufts University (H) University of Massachusetts Medical Sch Worcester**	10,730	·		10,0,0			=		
(H) University of Massachusetts - Amherst		5,467	11,813		5,510	11,298	2,185	1,712	14
(H) University of Massachusetts – Boston		4,253			4,813	10,601		- 	
		3,568	 -		3,998	9,025	2,588	1,996	12
(H) University of Massachusetts - Dartmouth		4,602	+		4,976	9,744			-1
(H) University of MassachusettsLowell VAMC School of Medical Technology**		1,002		<u> </u>	 		† 	1	
(H) Wellesley College	17,725		+	-		· -	2,960	3,130	20
(H) Wentworth Institute of Technology	9,250		 	 		† - -	3,550		
(H) Western New England College	9,314		· ·		 	i	5,400		20
(H) Westfield State College		3,069	7,20		2,165	2,345			
(H) Westined State College (H) Weston School of Theology		0,000	, , ,,,,,,,,,,,,,,,,,,,,,,,,,,,,,,,,,,,	7,000					
(H) Wheaton College	17,670	,i	 				3,000	3,050	19
(H) Wheelock College	12,640		 	10,655			5,360		19
(H) Williams College	18,795		 	18,640		·	2,760		
(H) Worcester Polytechnic Institute	15,290		-	10,190		†	2,650		•
(H) Worcester Polytechnic Institute (H) Worcester State College**	10,230	-		- - : : : : : : : : : : : : : : : : : : 					T
(FI) WOICESTEI STATE COINEGE			+	- 				1	
Mishigan		 			† · · · · · ·	1			
anoniga:	-					1			<u> </u>
State average+ -	7,39	7 3,038	7,51	9 5,469	3,728	7,859	1,79	2,07	5 20
Grate average 1	: 150	,,,,,,	1			T			
ι, Adrian College	10,700	o i	1		1	1	1,52	2,02	0 21
(H) Albion College	13,67		ţ		-		2,28		
11 / Albioti Gonogo		.1	.i		1	1			



	Undergr	aduate st		equired fe Gradi	uate stuc	lents			
	Olidery.	Pub		1	Pub				
State or other area and institution			Out	1 1		Out			Meals
		ln-	-of-		ln-	of			per
	Private	state	state	Private	state	state	Room	Board	week
				Dolla					
Michigan - continued									
	_]								
(H) Alma College	11,926						2,120	2,214	<u></u>
(H) Andrews University	10,962			6,399			1,815	2,175	21
(H) Aquinas College	10,402			4,698				2,260	20
(H) Baker College of Auburn Hills	4,032			<u> </u>					
(H) Baker College of Cadillac	4,032			ļl					
(H) Baker College of Flint	4,032						1,575		
(H) Baker College of Mount Clemens	4,032						ļ		
(H) Baker College of Muskegon	4,032						1,575		ļ
(H) Baker College of Owosso	5,376			L			_1,575		
(H) Baker College of Port Huron	4,032								
Black Forest Hall	10,000						1,800		
(H) Calvin College	9,450			9,450			1,570	2,000	21
(H) Calvin Theological Seminary				4,932					
(H) Center for Creative Studies College of Art &Design	11,230						1,475		
(H) Center for Humanistic Studies				8,900					
(H) Central Michigan University		2,900	7,132		3,058	5,824	1,842	1,994	20
(H) Cleary College-Ypsilanti	6,465								
(H) Cleary College - Howe!l	6,465	-							
(H) Concordia College	9,480						4,180	*	V
(H) Cranbrook Academy of Art				8,800			2,100		İ
(H) Davenport College	6,840						1,875		i
(H) Davenport Coilege - Kalamazoo	6,840								
(H) Davenport College - Lansing	7,515					_			
Detroit Baptist Theological Seminary**									
(H) Detroit College of Business - Dearborn	7,056								
(H) Detroit College of Business - Flint	7,056								
(H) Detroit College of Business - Warren	7,056								
Detroit Health Department Nutrition Division	 	250	250	<u> </u>					1
(H) Eastern Michigan University	 	2,804	6,810	+	3,105	6,969	4,031	*	20
Ecurnenical Theological Center**	<u> </u>								
El Ballet Folkorico Estudiantil@		† <i></i>					İ		
(H) Ferris State University	1	3,222	6,526	1	4,176	8,352	1,906	2,017	20
(H) GMI Engineering and Management Institute	11,000		0,020	11,376		- 0,002	2,092	1,074	15
(H) Grace Bible College	4,500	 	 	1		 	1,190	1,910	20
(H) Grand Rapids Baptist College and Seminary	6,340			4,176		<u> </u>	3,888	*	21
(H) Grand Valley State University	0,0,0	2,742	6,228	+	3,860	8,330	1,950	1,980	19
(H) Great Lakes Christian College	4,305		0,020		-0,000	0,000	1,210	1,690	V
(H) Hillsdale College	10,670	 		 			1,970	2,470	21
(H) Hope College	11,542	 		<u> </u>			1,886	2,270	21
(H) Jordan College	5,760	†			 -	 -		2,2,0	
(H) Kalamazoo College	15,135	 	<u> </u>			··	2,292	2,547	V
(H) Kendall College of Art and Design	9,600	1	··	 			6,636	2,547	
(H) Lake Superior State University	3,000	3,200	6,236		3,512	3,512	1,294	2,693	19
(H) Lawrence Institute of Technology**	- 		0,230	·	0,512	3,312	1,294	2,093	18
(H) Madonna University	4,790	 	 	2 024		 	1 670	1.000	04
		·		3,824	<u></u>	 	1,678	1,998	21
(H) Marygrove College	7,601	•	ļ	5,169		ļ	3,840	<u> </u>	15
(H) Michigan Christian College	5,024		10.000				3,070	 	19
(H) Michigan State University		4,260	· · - ·		5,064	9,726	1,604	2,038	
(H) Michigan Technological University		3,441	7,785		3,441	7,785	1,768	2,074	19
Munson Medical Center School of Medical Technology (H) Northern Michigan University		2,621	4,818		2,6	3,737	1,968	1,804	



and residence status, control of institution, state	oi other a			equired fe		<u> </u>	0 04	OOM	
	Undergr	aduate st			uate stud	lents			
	Olidorgi	Pub	_		Pub				
State or other area and institution	ŀ		Out			Out			Meals
State of other area and moditation		. tn-	-of-	[In-	-of-			per
	Private	state	state	Private	state	state	Room	Board	week
				Dolla	rs				
Michigan - continued									
						_			
(H) Northwood University	9,113			3,720			1,722	2,550	20
(H) Oakland University		2,817	8,385		2,624	5,824	3,890	4 000	19
(H) Olivet College	10,500						1,900	1,600	19
(H) Reformed Bible College	5,872			F 000			3,200 4,100	*	21 21
(H) Sacred Heart Major Seminary	4,030	0.004	E 000	5,030	3,294	6,300	1,460	2,190	21
(H) Saginaw Valley State University	5,250	2,891	5,890	 	3,294	0,300	2,100	1,800	21
(H) Saint Marys College	8,820			4,860			3,700	1,000 *	V 21
(H) Spring Arban Callage	8,656			4,000			1,570	1,980	20
(H) Spring Arbor College Ss Cyril and Methodius Seminary	- 0,000			3,840			1,700	2,900	21
United Bible Institute of United Theological Sem	720			0,040			1,700	2,500	<u> </u>
(H) University of Detroit Mercy	10,600	 		7,030			2,000	1,960	v
(H) University of Michigan – Ann Arbor	10,000	5,119	15,681	7,000	8,003	16,165	2,437	2,045	13
(H) University of Michigan – Dearborn	-	3,160	10,242	 	3,760	12,204	2,707	2,010	
(H) University of Michigan – Flint	-	2,916	9,534		3,436	10,324			
(H) Walsh College of Accounting and Business Admin	3,816		5,55.	3,864		, , , , , , , , , , , , , , , , , , , ,			<u> </u>
(H) Wayne State University	1 - 1	3,271	7,162		3,380	7,148			
(H) Western Michigan University	_	2,997	7,004	1	2,579	5,689	1,608	2,330	20
(H) Western Theological Seminary		<u> </u>		4,645					
(H) William Tyndale College	5,517						2,400		
(H) Yeshiva Gedolah Rabbinical College	3,200			3,200			1,500	1,400	21
<u> </u>				i					
Minnesota									
State average+-	9,450	2,695	6,083	6,583	3,295	4,902	1,765	1,734	19
						ļ	<u> </u>		
(H) Alfred Adler Institute of Minnesota			ļ	6,660					
Apostolic Bible Institute Inc	2,115		<u> </u>				550	1,550	19
(H) Augsburg College	11,292			5,550			2,168	2,036	19
(H) Bemidji State University		2,515	4,807	·	2,683	3,899	1,706	1,215	21
Bethany College of Missions**		<u> </u>		<u> </u>			ļ	ļ	ļ
(H) Bethel College	11,050			7,300			2,220	1,780	V
(H) Bethel Theological Seminary		<u> </u>		4,785	ļ		2,610	+	<u> </u>
(H) Carleton College	18,405	<u> </u>					1,539	2,211	21
Central Baptist Theological Seminary**		ļ		<u> </u>			<u> </u>	ļ <u>-</u>	<u> </u>
(H) College of Associated Arts	7,800	1	ļ	 		ļ			
(H) College of Saint Benedict	11,428			 	<u> </u>	<u> </u>	2,126		V
(H) College of Saint Catherine - Saint Catherine Campus	11,360			6,570			2,180		
(H) College of Saint Scholastica	11,280	1		6,960	ļ <u>.</u>	ļ	2,009	+	
(H) Concordia College	9,720			·	 	ļ ——	1,590		·
(H) Concordia College at Moorhead	9,700	·	ļ	·		 	1,365	1,685	21
(H) Crown College**		-				 	100	4.000	
(H) Dr Martin Luther College	3,600		 	 	 	 	430		
(H) Gustavus Adolphus College	13,400		 	0.100	 	ļ 	1,650		
(H) Hamline University	13,018	+	-	3,188	 	 	2,058	2,170	19
Inter Lutheran Theological Seminary**			 	0.075	 -	 	1.005	0.400	
(H) Luther Northwestern Theological Seminary	15,107		ļ	3,975		 	1,665	+	
(H) Macalester College (H) Mankato State University	15,107	2,436	4,728		2,678	3,895	2,340 2,643		
(H) Mayo Graduate School		2,430	4,720	8,500	2,078	3,093	2,043		21
(H) Mayo Graduate School@		- 	ļ- -	0,000	 	 	 -	 	
(TI) Mayo Medical School@		_l	l	_!	1	l 	l	L	J



				equired fe]	1
	Undergr		udents	Grad	uate stuc	lents			
		Pub	lic		Pub	lic		!	
State or other area and institution			Out			Out			Meals
		in-	-of-		In-	-of-			per
	Private	state	state	Private		state	Room	Board	week
Minnagota — continued				– – Dolle	ırs	- 		 I	
Minnesota - continued									
(H) Mayo School of Health Related Sciences	2,000			11,325					
(H) Metropolitan State University		2,212	4,504		2,378	3,595			
(H) Minneapolis College of Art and Design	12,014			12,014			2,460		
Minneapolis School of Anesthesia			-	1,650		_			
Minneapolis Va School of Anesthesia				i	6,000	6,000			-
(H) Minnesota Bible College	4,541			Î İ			1,440	i —	
Minnesota Legal Assistant Institute				3,850					
Minnesota School of Professional Psychology				12,477		_		<u> </u>	
(H) Moorhead State University		2,413	4,705	,	2,657	3,874	2,664	*	21
NAES-Twin Cities**					2,50	-11	_, _,		† <u>- '</u>
(H) National College - St Paul	6,480					-			<u> </u>
(H) North Central Bible College	5,520						1,650	1,550	14
(H) Northwestern College	10,659		-				1,800	1,095	15
(H) Oak Hills Bible College	4,395						900	1,500	21
(H) Pillsbury Baptist Bible College	3,700						1,540	1,470	20
(H) Saint Cloud State University	0,100	2,390	4,683		2,633	3,831	1,704	921	21
(H) Saint Johns University	11,428	2,000	4,000	8,925	2,000	3,031	1,754	2,080	٧
(H) Saint Marys College of Minnesota	10,380			3,400			1,820	1,650	
(H) Saint Olaf College	13,560			3,400			1,650	1,990	21
(H) Southwest State University	13,300	2,650	4,250					1,990	21
H) United Theological Seminary		2,050	4,230	5,670			2,750		14
(H) University of Minnesota Twin Cities		3,266	8,854	3,670	2.094	7 500	3,307	0.400	04
(H) University of Minnesota - Crookston		2,683	7,513	-	3,984	7,569	1,464	2,100	21
(H) University of Minnesota - Duluth		3,137	8,706		3,867	7.454	1,539	1,785	15
(H) University of Minnesota – Morris		3,137	9,478		3,007	7,451	1,467	1,908	19
(H) University of St Thomas	11,748	3,417	.5,470	5,688			1,365	1,800	19
(H) Winona State University	11,740	2,531	4,681	3,000		4 006	2,321	1,750	12
7 William State Still State		2,331	4,001		2,777	4,006	1,749	1,215	V
Mississippi		-						,	
State average+-	4,404	2,292	4,596	3,903	2,267	4,571	1,226	1,275	19
40.4									
(H) Alcorn State University		2,376	4,518		2,144	4,286	1,049	929	21
(H) Belhaven College	6,980						2,580	*	21
(H) Blue Mountain College	3,718						690	1,400	21
Cooks Institute of Electronics Engineering**									
(H) Delta State University		2,194	4,428		2,194	4,428	790	1,090	21
Jackson College of Ministries**								<u></u>	
(H) Jackson State University		2,230	4,464	ļi	2,230	4,464	1,546	1,220	20
(H) Magnolia Bible College	2,720						600	790	5
H) Millsaps College	11,236			7,632			2,316	1,934	21
(H) Mississippi College	5,618			4,824			1,210	1,520	21
H) Mississippi State University		2,474	4,933	ļ <u>.</u>	2,474	4,933	1,300	1,830	V
H) Mississippi University for Women		2,239	4,381		2,239	4,381	1,027	1,190	19
H) Mississippi Valley State University		2,164	4,306		2,171	4,313	850	1,050	21
North Mississippi Medical Center Medical Techn	0			0					
H) Reformed Theological Seminary				4,870			990		
H) Rust College	4,552						898	1,150	21
H) Southeastern Baptist College	2,220						1,800	*	10
(H) Tougaloo College	4,795						1,235	950	21
(H) University of Mississippi Main Campus		2,456	4,916		2,456	4,916	1,500	1,400	21



		Tuitio	n and re	quired fe	es				
	Undergra	aduate st			ate stud	ents			
		Pub			Pub	lic			Ì
State or other area and institution			Out			Out			Meals
		In-	-of-		ln-	-of-			per
	Private	state	state	Private	state	state	Room	Board	week
				Dolla	rs 			- <i></i>	
Mississippi – continued									
(H) University of Mississippi Medical Center		2,106	4,565		2,106	4,565	1,786		
(H) University of Southern Mississippi		2,392	4,852		2,392	4,852	1,530	1,060	V
(H) Wesley Biblical Seminary				4,110			1,500		
(H) Wesley College	1,960						880	1,320	21
(H) William Carey College	4,650			1,980			1,597	1,560	20
The state of the s									
Missouri									
									ļ
State average+-	6,759	2,373	5,279	5,345	2,727	6,249	1,656	1,658	18
								 	
(H) Aquinas Institute of Theology		ļ. _		6,780			<u> </u>	 	
(H) Assemblies of God Theological Seminary		ļ		4,499			0.000	*	01
(H) Avila College	8,490			3,870	- -		3,600	-	21
(H) Baptist Bible College	2,432	ļ		880			2,730	 	20
(H) Barnes College	6,935	 		ļ			1,000		
Berean College@				0.770			1,130	1,600	20
(H) Calvary Bible College	3,640			3,770		ļ	1		19
(H) Central Bible College	3,740			 		 	2,800 1,254	ļ	+
(H) Central Christian College of the Bible	3,468	·	ļ	<u> </u>		 	+	+	
(H) Central Methodist College	7,780		4.000	 	2,592	5,184	1,550		
(H) Central Missouri State University		2,160	4,320	- 	2,392	3,104	1,930	1,100	13
Christian Outreach School of Ministries**		ļ	 	 -			750	1,150	21
(H) College of the Ozarks	100		ļ · — —	 			2,218		
(H) Columbia College	7,900	+	 	 		 	1,016		
(H) Conception Seminary College	5,412	 	-	5,015	 	 	3,165		19
(H) Concordia Seminary		 	ļ	4,693	 		1,300		
(H) Covenant Theological Seminary	7.050	 -	·	4,093	 	 	1,600		20
(H) Culver-Stockton College	7,650			· 	 		3,200		V 20
(H) Deaconess College of Nursing	6,210		ļ	· -	 	 	3,200	<u> </u>	· ·
(H) Devry Institute of Technology	5,609	7	· ·		i		1,618	1,762	20
(H) Drury College	8,700		ļ	3,800		- 	255		20.
(H) Eden Theological Seminary			 	4,200		 			
(H) Evangel College**									-
Evangelical Theologial Seminary**			 -		·	· -		-	
Finlay Engineering College	3,610		 	8,140	i		4,100	\ - - -	14
(H) Fontbonne College	8,140	<u>-</u>	- -	14,850	· · · ·			' 	
(H) Forest Institute of Professional Psychology		+	 	14,000			·		
(H) Graceland College	<u>8,585</u>		 	_+	· 	·	2,400	; 	20
(H) Hannibal – Lagrange College	6,000		2.70/			- 		<u>-</u>	
(H) Harris - Stowe State College	6.540	1,416	2,790			-	- 		
(H) ITT Technical Institute	6,540		-		··-	·	1,200	<u></u>	
Jewish Hospital College of Nursing and Allied Hith	4,440						4,090		19
(H) Kansas City Art Institute	12,910	4	· · · · · - -	7,600			+,030		19
(H) Keller Graduate School of Management Inc		-		7,300		-	3,100		3
(H) Kenrick Glenn in Seminary	1 000		Ì	1,620			-	-	, , ,
(H) Lael College and Graduate School	1,800		+	1,020				-	
Lester E Cox Medical Center of Radiologic Techn		1,910	3,82	0	2,352	4,704	1 2.72	B *	19
(H) Lincoln University	8,880		, 3,02	3,600	1	- + -,,, 0-	2,38		
(H) Lindenwood College	- 1 - 0,000	≟∤	+	- 5,550		- j			7
(H) Logan College of Chiropractic@ (H) maryville University of Saint Louis	8,70	.; Di	ļ	4,500	<u>.</u> †	†	4,20	0 *	20



See footnotes at end of table.

40

	Undergr	aduate si		equired fe	uate stud	lents			
		Pub		4.44	Pub				
State or other area and institution			Out			Out			Meals
		ln-	-of-		In-	-of-			per
	Private	state	state	Private Dolla	state	state	Room	Board	week
Missouri – continued									
(H) Midwestern Baptist Theological Seminary	1,200			1 000					ļ
(H) Missouri Baptist College	6,530			1,200			950	*	
(H) Missouri Southern State College	0,550	2,018	3,712				2,940	*	19
Missouri Technical School	6,140	2,010	3,712				2,596		20
(H) Missouri Valley College	8,550						2,475	2,475	19
(H) Missouri Western State College	0,000	1,930	3,676				1,188	1,266	20
(H) National College - Kansas City	6,480	1,000	0,0,0				1,100	1,200	
(H) Nazarene Theological Seminary	0,100			1,953		· · · · · · - · · -			
(H) Northeast Missouri State University		2,456	4,336		2,608	4,640	1,540	1,540	20
(H) Northwest Missouri State University	-	2,010	3,570		1,968	3,528	1,510	1,490	18
Ozark Bible Institute**			0,010		1,000	0,520	1,010	1,400	1
(H) Ozark Christian College	3,490						1,290	1,560	19
(H) Park College	3,540			3,510			1,380	2,400	19
(H) Research College of Nursing	9,300			0,010		-	1,840	2,400	13
(H) Rockhurst College	9,090			4,680			1,780	2,090	19
Saint Johns Mercy Medical Center Sch of Med Techn	3,600			1,000	·i		1,700		
Saint Johns Regional Health Ctr Sch of Med Techn**				i					
Saint Johns Regional Medical Ctr Sch of Med Techn**					·-·-				ļ
(H) Saint Louis Christian College	3,812					··	1,160	1,390	12
(H) Saint Louis University - Main Campus	10,820	i		7,020			2,390	2,280	14
(H) Saint Lukes College	5,320			1,020			1,600	2,200	1-7
(H) Saint Paul School of Theology				7,905			2,549	0	4
(H) Southeast Missouri State University		2,434	4,366	_ 7,000	2,602	4,674	2,120	1,200	
(H) Southwest Baptist University	6,797			1,500		1,011	1,110	1,270	20
Southwest Missouri School of Anesthesia				700			1,110	1,210	
(H) Southwest Missouri State University		1,904	3,672		1,630	3,124	2,146	878	20
(H) St Louis College of Pharmacy	8,850						4,200	*	14
(H) Stephens College	13,410						2,700	2,340	21
Truman Medical Center School for Nurse Anesthetist	 				3,640	9,660		2,010	
(H) University of Missouri - Columbia		3,125	8,564		3,133	8,288	1,634	1,534	14
(H) University of Missouri - Kansas City		3,154	8,593		3,161	8,316	1,890	1,635	14
(H) University of Missouri-Rolla		3,254	8,693		3.233	8,388	1,765	1,477	19
(H) University of Missouri – St Louis		3,073	8,512		3,080	8,235	1,917	1,400	14
(H) Washington University	17,776	—— - —		17,600			3,296	2,278	V
(H) Webster University	8,560			7,800			1,850	2,240	19
Western Baptist Bible College**							.,,,,,,,,,,,,,,,,,,,,,,,,,,,,,,,,,,,,,,		
(H) Westminster College	9,950						1,700	2,100	19
(H) William Jewell College	9,720						1,080	1,700	19
(H) William Woods College	9,825						2,165	2,035	20
Montana									
State average –	4 040	4 000		4 470					
	4,843	1,836	5.598	1,470	1,752	4,709	1,339	1,677	17
(H) Carroll College	7,590			··			1,650	2,200	20
(H) College of Great Falls	5,240	· - · · · ·		2,940	· - ·····i		880	890	10
Columbus Hospital School of Medical Technology@	-	· · · - · · -		,,,,,,,,,,,,,,,,,,,,,,,,,,,,,,,,,,,,,,					
(H) Eastern Montana College		1,916	5.822		1,572	3,912	1.860	1,424	v
Montana Bible College	2,400						1,400	: .: <u></u>	v
(H) Montana College of Mineral Science and Technology		1,738	5.743		1,740	5,148	3,560	*	19
(H) Montana State University		2,002	5,978	ţ	1,730	4,570	3,552	*	21



	Undergra			quired fee	ate stud	ents			
	Ondergra			GIAGL	Pub				
	- -	Pub		-	Fub	Out			Meals
State or other area and institution	1		Out			-of-			per
		In-	-of-	Dataseta	In-		Doom	Board	week
	Private	state	state	Private Dolla	state	state	Room		WEEK
Mantage gentinued	1	1				}			
Montana - continued									
Mountain States Baptist College	2,205								
		1,802	5,442		2,068	5,708	1,300	2,120	15
H) Northern Montana College H) Rocky Mountain College	8,734	1,002					1,396	1,966	20
Saint James Community Hospital School of Medl Tech				0					
H) Salish Kootenai Community College	5,632								
	0,002	1,817	5,225		1,650	4,206	1,765	1,896	V
H) The University of Montana		1,738	5,378		.,,000	11-00	1,298	1,920	15
H) Western Montana College - University of Montana	2,100	1,730	3,070				500	1,000	13
Yellowstone Baptist College	2,100						555	1,000	
N-1t-				 					
Nebraska						-			
State gyerges -	6,898	1,826	3,801	5,395	1,865	3,827	1,320	1,565	18
State average -	0,000	.,,525	0,00	- 5/355	:::==:=:	<u></u>	i -		
I.D. Pallarus Callaga	3,050			7,688				<u> </u>	
H) Bellevue College Bryan Memorial Hospital School of Nurse Anesthesia	5,050			3,822					
		1,680	2,827	0,022	1,264	2,119	1,306	1,398	15
H) Chadron State College	5,808	1,000	2,021	5,112			1,750		
H) Clarkson College	9,300			1 0,112			3,320	*	V
H) College of Saint Mary	8,506			8,506		_	3,270	*	21
H) Concordia Teachers College	10,252			6,520			2,300	1,880	
H) Creighton University				0,320		-	1,300		
H) Dana College	8,780			0.050		 	1,000	+	
H) Doane College	9,390			2,250		 	1,050		+
(H) Grace College of the Bible	4,705			0.070		 	1,280	+	
(H) Hastings College	9,296			3,870			1,150		+
(H) Midland Lutheran College	9,550				_		1,150		
(H) Nebraska Christian College	2,770		 						' ''
(H) Nebraska Methodist College of Nursing & Allied Hlt	5,485			<u> </u>	_		1,200		V
(H) Nebraska Wesleyan University	8,894					 	1,800		
(H) Peru State College		1,687	2,834			<u> </u>	1,270		19
Platte Valley Bible College	1,398		<u> </u>				1,015		
(H) Union College	8,420			 			1,490		
(H) University of Nebraska at Kearney		1,811	3,093		1,722				
(H) University of Nebraska at Lincoln		2,283			2,400			1,680	20
(H) University of Nebraska at Omaha		1,535	3,947		1,889		-1	ļ	
(H) University of Nebraska Medical Center		2,098	5,443		2,215			ļ	
(H) Wayne State College		1,690	2,838	3	1,698	2,838			
(H) York College	4,760		ļ				1,100	1,650	19
		<u> </u>				ļ	ļ		
Nevada			ļ	_		ļ	 	 	
			ļ			 		. -	_
State average -	7,073	1,499	5,799	8,450	1,395	5,695	2,827	1,739	9 19
		ļ					 -	 	+
(H) Morrison College	5,696		 		ļ	ļ	 	+	
(H) Sierra Nevada College	8,450			8,450	ļ	·	2,600		
(H) University of Nevada-Las Vegas		1,665			1,395				
(H) University of Nevada-Reno		1,332	5,63	2	1,395	5,695	2,630	1,77	519
		<u> </u>			ļ	.			
		ļ -	ļ		<u> </u>	 	-	J	
		<u> </u>	ļ	<u> </u>	ļ	 	<u> </u>		
			1	1	t	1	1	1	1



42

and residence status, control of institution, state		Tuitio	n and re	quired tee	<u> </u>				
	Undergra	iduate sti		Gradu	ate stud			İ	
		Publ		<u> </u>	Publ			ļ	Meals
State or other area and institution		.	Out			Out -of-	ļ		per
		in-	-of-	Datas	In-	- 1	Boom	Board	week
	Private	state	state	Private Dollar	state	state	Room		WEGK
Na Hammahira					- 1	1			
New Hampshire									
State average -	11,140	3,356	8,050	9,235	3,605	6,405	2,468	2,235	19
State average									
(H) Antioch New England Graduate School - NH				10,400					
(H) Bangor Theological Seminary in Hanover				6,351					
(H) Colby-Sawyer College	13,375			-			2,830	2,290	19
(H) College for Lifelong Learning		2,838	3,078						
(H) Daniel Webster College	11,558						2,236	2,420	19
(H) Dartmouth College	18,270			18,270			3,114	3,120	20
(H) Franklin Pierce College	12,820						2,400	2,050	19
(H) Franklin Pierce Law Center				12,100			2 570	4.000	
(H) Keene State College		3,120	7,960	 	3,120	3,529	2,573	1,388	19
(H) Magdalen College	4,950			ļ			4,000		20 19
(H) New England College	12,840						2,690	2,490 1,980	
(H) New Hampshire College	10,603			8,830			2,655 2,250	2,650	
(H) Notre Dame College	9,506	0.004		4,338	2 200	3,750	2,566	1,318	
(H) Plymouth State College	0.070	3,281	8,121	4.056	3,390	3,750	1,617	3,233	
(H) Rivier College	9,870			4,356			5,200		18
(H) Saint Anselm College	11,840	ļ			- -		5,000		19
(H) Thomas More College of Liberal Arts	6,900	4.000	10.010		4,305	11,935	2,214	 	·
(H) University of New Hampshire - Main Campus	-	4,380	12,010 9,080		4,303	11,500	2,214	1,040	
(H) University of New Hampshire-Manchester		3,160	9,000	<u> </u>				-	
No. Jane									
New Jersey									1
State gyarage I	10,769	3,328	5,311	8,213	4,702	6,421	2,695	2,141	19
State average+-									
(H) Beth Medrash Govoha	2,875			2,875			3,800	*	21
(H) Bloomfield College	8,050						4,100	*	19
(H) Caldwell College	8,460	<u> </u>					4,400	*	21
(H) Centenary College	11,600						5,400) *	20
(H) College of Saint Elizabeth	10,800			5,380			5,000	*	19
(H) Drew University	18,058			18,370		 	3,070		
(H) Fairleigh Dickinson University - All Campuses	11,091			9,836			2,936	2,400) 15
(H) Felician College	7,765				i 	ļ			
(H) Georgian Court College	8,700			4,661		ļ	1,650		
(H) Jersey City State College		2,798	3,94	6	3,870	4,614	2,800	2,200) 14
Jersey Shore Medical Center School of Medical Tech			.l	0		<u> </u>			 _
(H) Kean College of New Jersey		2,554	3,48		3,669	4,461			
(H) Monmouth College	11,820	-1		6,934		ļ	2,92		
(H) Montclair State College	j	2,844	4,01		3,727	4,620			5 19
(H) New Brunswick Theological Seminary		<u> </u>		6,510	+- <i></i>	 	2,56		
(H) New Jersey Institute of Technology		4,790	9,13	4	6,492	9,310	3,61	5 1,56	0 1
New School for Music Study**		_	ļ		 		4.4.	0 -0 -0	0 0
(H) Princeton Theological Seminary			 	6,335			1,11		
(H) Princeton University	18,940	2	 -	19,040	 	 	2,60	5 3,10	5 V
(H) Rabbi Jacob Joseph School**		<u> </u>	ļ		ļ			2 - 2 - 2	
(H) Rabbinical College of America	7,000				 		2,50		
(H) Ramapo College of New Jersey		3,226	4,44		ļ	ļ	3,40		
(H) Rider College	12,86			7,040		 	2,73		
(H) Rowan College of New Jersey	1	2,843	3 4,74	3	3,932	2 5,97	2 2,76	0 1,87	5 2



	Underer	Tuition aduate st		equired fe	ees luate stud	lonte	<u> </u>		
	Ondergi	Pub		Grad	Pub		1		
State or other area and institution		rut	Out		- Ful	Out	<u> </u>		Meals
	D-1: -4-	tn-	-of-		ln-	-of-			per
	Private	state	state	Private	state	state	Room	Board	week
New Jersey continued									
(H) Rutgers University – New Brunswick		4 007	7.040		5 400	7.705			ļ
(H) Rutgers University – Newark		4,287	7,842		5,429	7,705	2,598	1,856	19
(H) Saint Peters College	0.000	4,090	7,645		5,410	7,686	2,598	1,856	19
(H) Seton Hall University	9,380			5,778			2,680	2,390	15
(H) Stevens Institute of Technology	11,380	·		9,354	!		4,190	1,950	
	16,580			10,920			2,890	2,400	15
(H) Talmudical Academy – New Jersey	3,900						1,500	1,500	21
(H) The Richard Stockton College of New Jersey		2,880	3,584				2,700	1,544	19
(H) The School of Music of Rider College	12,860			12,860			2,415	3,100	20
(H) Thomas A Edison State College@					 =-			·,	!
(H) Trenton State College		3,857	5,934		5,410	7,265	2,700	2,364	V
(H) University of Medicine and Dentistry of New Jersey		2,074	2,758		4,516	6,540			
(H) Upsala College	12,500			5,520			5,060	*	19
(H) William Paterson College of New Jersey		2,928	3,856		3,852	4,764	2,830	1,530	15
New Mexico									
State average (
State average+ -	7,260	1,602	5,536	4,920	1,713	5,685	1,534	1,567	16
(H) College of Santa Fe	9,830			1,038			2,020	2,038	20
(H) College of the Southwest	4,100						1,350	1,120	9
(H) College of the Southwest-Carlsbad	5,760						1,000	1,120	
(H) Eastern New Mexico University - Main Campus		1,440	5,280		1,608	5,448	1,180	1.350	15
(H) International Institute of Chinese Medicine				5,400	1,000	3,440	1,1001	1,550	
(H) National College – Albuquerque	6,480								
Nazarene Indian Bible College	3,265		·				1,350	350	
(H) New Mexico Highlands University		1,384	5,148		1,384	5,148	1,000		5
(H) New Mexico Institute of Mining and Technology		1,784	5,646		1,858			1,480	14
(H) New Mexico State University – Main Campus		1,824	6,024	··· 		5,938	1,346	2,080	19
(H) Southwest Acupuncture College		1,024	0,024	- C 000	1,944	6,144	1,486	1,486	17
(H) St John's College	16,150	· · · · · · · · · · · · · · · · · · ·		6,000	·				
(H) University of New Mexico – Main Campus	10,150	4 700		6,450	; 		2,635	2,815	21
University of Phoenix—Albuquerque NM Campus	· · - = = +	1.788	6,468		1,968	6,660	1,828	1,687	19
(H) Western New Mexico University	5,234			5,714					
World Institute of Religious Education Corresp Sch**	-	1,394	4,652		1,514	4,772	1,140	1,260	18
N. V. I.					i				
New York			- !	· -					
State average+-	8,940	3,024	6,535	7,381	4,282	7,149	2,783	2,043	19
							2,700		
(H) Academy for Creative Learning for Adults**			!	1					
Academy for Jewish Education - Forest Hills**									
Academy for Jewish Education – Brooklyn**	l <u>.</u> i								
Academy for Jewish Education - Jackson Heights**		1		:	!				
Academy for Jewish Education - New York**						- :	1		
Academy for Jewish Religion	!			6,000	··· {·				
Ackerman Institute for Family Therapy@	•		1		!	, i			
(H) Adelphi University	12,250		· ·	12,500			3,400	2,600	
Advanced Institute for Analytic Psychotherapy@	, -1723		- ·		-		3,400	2,000	20
(H) Albany College of Pharmacy	8,705	- 4.					2 700		; -
(H) Albany Medical College	, 5,, 65		·	10,000		+	2,700	1,800	<u>v</u>
(H) Alfred University	15,648	1				· ·i	2,400		
And a mark many a second of the second of th	13,040		:	15,648		:	2,600	2,406	21



Table 1.—Basic charges for full—time, full—year students at 4—year postsecondary institutions, by student level

and residence status, control of institution, state		l uitio	n and re	quirea re	es		İ	ļ	
	Undergra	duate st	udents	Gradi	ate stude	nts	i		
		Pub	lic		Publi	С	İ		
State or other area and institution			Out			Out			Meals
State of other area and manuation		In-	-of	į į	In-	-of-			per
	Private	state		Private	state	state	Room	Board	week
				Dolla	rs				
New York - continued		!		<u> </u>					
New Tork - Continued									
All Saints University of America Inc	2,000			2,500					
H) American Center for the Alexander Technique				6,300					
H) Associated Beth Rivkah Schools**									
H) Audrey Cohen College	11,244			12,030					
(H) Bais Fruma**									ļ
(H) Bais Medrash L' Torah**									
(H) Bank Street College of Education				13,275	<u> </u>				
(H) Bard College	19,154						2,980	3,050	19
(H) Barnard College	17,756						4,558	2,852	14
(H) Belzer Yeshiva – Machzikei Seminary**									
(H) Beth Hamedrash Shaarei Yosher Institute	3,600			0			1,000	*	16
(H) Beth Hatalmud Rabbinical College	3,000			900			600	0	21
(H) Beth Jacob Hebrew Teachers College	3,300						L	ļ	-
Beth Joseph Rabbinical Seminary**							ļ		<u> </u>
(H) Beth Medrash Eeyun Hatalmud	2,100		l						<u> </u>
(H) Beth Medrash Emek Halacha**									ļ
Beth Medrash Jeshurun**									
Blanton Peale Graduate Institute			1	8,000			<u> </u>		
Bnai Arugath Habosem	2,300	:						ļ	<u> </u>
(H) Bnos Jerusalem Seminary**		<u> </u>						ļ 	J
(H) Boricua College	5,900						ļ _ _	ļ	<u> </u>
(H) Canisius College	10,270	T	Ī	7,152	ļ		2,700	2,540) 1:
Catholic Medical Center School of Medical Tech	2,700			2,700				<u> </u>	
(H) Cazenovia Coilege	8,980				<u> </u>		2,304	2,304	2
Center for Modern Psychoanalytic Studies		1		1,830				ļ	
(H) Central Yeshiva Tomchei Tmimim Lubavitz	4,700		1	4,700			2,300		2
(H) Christ the King Seminary				4,442	: L		1,925		
(H) Clarkson University	15,060)		9,036			2,496		
(H) Colgate Rochester – Bexley – Crozer				6,652			1,160	2,15	4 1
(H) Colgate University	18,620			18,620			2,610	2,79	0 1
(H) College of Aeronautics	6,045								
614	11,190			7,530)	!	5,600	*	1
(H) College of Mount Saint Vincent (H) College of New Rochelle	10,600			6,360			2,760	2,00	
	9,56		1	8.310)		2,488	2,80	0 1
(H) College of Saint Hose (H) Columbia University in the City of New York	17,94			17,676	3		3,555	3,05	5 1
(H) Concordia College	9.99		1				2,100	2,60	<u>0 V</u>
····	30		- j	300			4,54	5	
1 1 1 1 1 1 1 1 1 1 1 1 1 1 1 1 1 1 1 1		-i ·		15,380)		2,920	5	
5 1 10-11-	18,22	6		18,20			3,47	5 2,48	8 2
(H) Cornell University – Endowed Colleges (H) Cornell University – NY State Statutory Colleges	4	7,426	14,10	06	8,652	8,65	3,47	5 2,48	8 :
(H) Culinary Institute of America	10,81			-			3 06	0	0
(H) CUNY Bernard M Baruch College		2,56	2 5,16	32	3,375	5,87	5	1	_
	:	2,62			3,462		1		
(H) CUNY Brooklyn College		2,54			3,383				
(H) CUNY City College		2,55	- +		3,458	7		1	
(H) CUNY College of Staten Island	- 1				3,391	1		0	-
(H) CUNY Graduate School and University Center	;	2,55	5 5,1		3,368				1
(H) CUNY Hunter College	- 1	2,55			3,413			1	
(H) CUNY John Jay College Criminal Justice		2,56			3,462		· - 		- 1
(H) CUNY Lehman College (H) CUNY Medgar Evers College	:	2,30			1	1- 3,50			
			T 6.1						



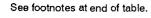
and residence states, control of institution, state				equired fe		year 193		Contin	ueu
	Underg	aduate s	tudents		uate stud	dents	1		
		Puk	olic		Pul		Ī		
State or other area and institution			Out			Out]		Meals
		In-	-of-		In-	-of-			per
	Private	state	state	Private Dolle	state	state	Room	Board	week
New York - continued					118		 	: 	
(H) CUNY York College	<u> </u>	2,534	<u>5,134</u>						
(H) D'Youville College	8,720			6,996			4,130	*	19
(H) Daemen College	8,730			6,174			2,175	2,175	19
(H) Darkei No'Am Rabbinical College	4,150			4,150					
(H) Derech Ayson Rabbinical Seminary (H) Dominican College of Blauvelt	2,100								
(H) Dowling College	8,060	_					5,400	*	19
(H) Elmira College	9,630			11,070			3,240		
(H) Fashion Institute of Technology	13,650	0.700	- 440	9,000			2,500	2,050	V
(H) Five Towns College	6,800	2,796	6,410		4,210	9,110	2,690	2,110	20
Folk Art Institute of Museum of American Folk Art	0,000			F 400					
(H) Fordham University	13,375			5,400					
(H) General Theological Seminary	10,070			10,220			6,840	*	19
Gestalt Center for Psychotherapy and Training@				9,086			2,565	1,894	7
(H) Graduate School of Figurative Art				11,150					
Greater New York Chapter American Inst of Banking**				11,130					
Hadar Hatorah Rabbinical Seminary	6,000			6,000			4.000		
(H) Hamilton College	18,650			- 0,000			4,000 2,450		
Harlem-Lehman Nurse Anesthesia Program	10,000			8,568			1,680	2,400	19
(H) Hartwick College	16,400	_		_ 0,000			2,150	2,400	
(H) Hebrew Union College – Jewish Institute of Religion				7,000			2,130	2,400	21
(H) Hilbert College	7,200				-		1,730	2,580	17
(H) Hobart William Smith Colleges	18,309						2,850	2,766	21
(H) Hofstra University	11,080			9,198			3,350	2,200	V
(H) Holy Trinity Orthodox Seminary	1,050						550	550	21
(H) Houghton College	9,720						1,600	1,800	21
Institute for Contemporary Psychotherapy				1,500					
Institute for Expressive Analysis**									
Institute of Allied Medical Professions**									
(H) Iona College	10,210			5,512			6,100	*	21
(H) Ithaca College	13,642	·		10,224			2,862	2,980	20
(H) Jewish Theological Seminary of America	6,870			8,500			3,780	*	V
(H) Kehilath Yakov Rabbinical Seminary	4,000			2,000			2,000	*	21
(H) Keuka College	9,100						4,350	*	21
King County Hospital School for Nurse Anesthetists					4,900	4,900			
(H) Kol Yaakov Torah Center (H) Laboratory Institute of Merchandising	5,400			5,400			2,300	*	V
(H) Le Moyne College	9,450								
(H) Long Island Seminary of Jewish Studies	10,640						2,730	1,810	19
(H) Long Island University – Brentwood	2,600								
(H) Long Island University – Brooklyn Campus	11,500			9,080					
(H) Long Island University – C W Post Campus	10,670			8,470			2,750	1,980	12
(H) Long Island University - Rockland Campus	11,590			9,170			3,080	2,270	<u></u>
(H) Long Island University - Southampton College	11 000			8,760		··			
(H) Machzikei Hadath Rabbinical College	11,630			9,210			3,090	2,560	15
(H) Manhattan College	4,800	···· 		7 400			1,800		21
(H) Manhattan School of Music	12,700			7,120			4,650	1,950	19
(H) Manhattanville College	11,700			11,700					
(H) Marist College	10,397			6,896			6,250	*	21
(H) Maryknoll School of Theology	10,397			8,042			3,750	2,250	19
(H) Marymount College	11,150			5,400			5,400	*	21
V.,			<u></u> l		- l.		6,200	*	19



	Undergra	aduate st	udents	Gradu	ate stud				
On a second to the Athers		Pub	Out	-	Publ	Out		:	Meals
State or other area and institution		In-	–of−		In-	-of-			per
	Private	state	state	Private	state	state	Room	Board	week
				Dolla	rs	==== 			
New York continued									
(H) Marymount Manhattan College	10,450		_				5,500	1,500	14
(H) Medaille College	8,350						4,300	*	16
(H) Mercy College – Bronx Branch Campus	7,380								
(H) Mercy College - Main Campus	7,380		<u>-</u> .						
(H) Mercy College-White Plains Branch Campus	7,380								
(H) Mercy College - Yorktown Heights Branch Campus	7,380								
(H) Mesivta of Eastern Parkway – Yeshiva Zichron Meilech	4,300			4,300			1,250	1,250	16
(H) Mesivta Torah Vodaath Rabbinical Seminary	4,165			4,515			1,700	1,800	21
(H) Mesivtha Tifereth Jer Amr	3,400			2,700			1,400	1,500	21
Methodist Hospital School of Medical Technology				2,500					
Mid-America Baptist Theological Seminary@									
(H) Mirrer Yeshiva Cent Institute	2,400			2,400			2,000	. *	21
(H) Molloy College	8,700								
(H) Mount Saint Mary College	8,110			6,606			3,150	1,700	20
(H) Mount Sinai School of Medicine@							4,750		
National Institute for the Psychotherapies Trng@			·			.,			
(H) Nazareth College of Rochester	10,390			8,132			∠,640	2,270	V
(H) New School for Social Research	14,210			11,660			5,190		ļ
New York Center for Psychoanalytic Training@									
New York Freudian Society**									
(H) New York Institute of Technology-Central Islip	8,650			5,400			2,760		
(H) New York Institute of Technology-Manhattan Campus	8,650			5,400				2,400	1
(H) New York Institute of Technology-Old Westbury	8,650			5,400				2,400	<u> </u>
(H) New York Medical College				7,300			5,100	ļ	
New York Sch for Psychoanal Psychother & Psychoana@		ļ 							<u> </u>
New York School of Astrology	6,000			3,000					<u> </u>
(H) New York School of Interior Design	8,020						ļ		ļ
(H) New York State College of Ceramics at Alfred Univ	J	6,320	8,870		9,060	9,060	2,600	2,406	21
(H) New York Theological Seminary				6,270			ļ	<u> </u>	
(H) New York University	17,640			13,338			4,230	 	
(H) Niagara University	10,070			5,670			2,348	2,290	<u> </u>
(H) Northeast Center for Judaic Studies**		<u> </u>					ļ		ļ
(H) Nyack College	8,400	 		6,356			1,680		
(H) Ohr Hameir Theological Seminary	4,400	ļ	<u></u>				2,700	*	21
(H) Ohr Somayach Institutions**							ļ	 	1
(H) Pace University - New York	10,780	+		12,300			3,420	+	
(H) Pace University - Pleasantville Briarcliff	10,780	-t		12,300			3,420		
(H) Pace University - White Plains	10,780	 		12,300			3,420		
(H) Polytechnic University	15,580			15,580			2,645		
(H) Pratt Institute - Main	13,298			8,739			4,076	2,380) V
(H) Queens College	_	2,635	5,235		3,456	5,956			-
(H) Rabbi Isaac Elchanan Seminary		ļ	 	12,000	ļ		2,780		
(H) Rabbinical Academy Mesivta Rabbi Chaim Berlin	4,750	-(<u> </u>	4,750			2,900		17
(H) Rabbinical College Bobover Yeshiva Bnei Zion	3,600		<u> </u>	3,200	<u> </u>	ļ	3,000		21
(H) Rabbinical College of Beth Shraga	4,100		 	0			2,100		V
(H) Rabbinical College of Ch'San Sofer New York	4,000	7	<u> </u>	4,000	<u> </u>	ļ	2,400		V
(H) Rabbinical College of Long Island	4,500		ļ. <u>. </u>	 	ļ	ļ	3,300	<u></u>	21
(H) Rabbinical Seminary of Adas Yereim	4,200			4,200		<u> </u>			
(H) Rabbinical Seminary of America	4,000		ļ -	4,000			2,000		-
(H) Rabbinical Seminary of M'Kor Chaim	4,800	. 1	1	2,000		1	2,800)	14



				equired fe			-		
	Undergr	aduate s		Grad	uate stud		-		
State or other area and institution		Pul	blic	-	Put		1		
State or other area and institution		In-	Out -of-		1	Out of-			Meals
	Private	state	state	Private	In~ state	state	Room	Board	per week
				Dolla		State			WEER
New York - continued	1							<u> </u>	
(I) Described Dalate Initial Control	17.007		ļ <u>.</u>						
(H) Rensselaer Polytechnic Institute	17,335		-	12,550			3,400	2,750	19
(H) Roberts Wesleyan College	9,982	ļ	 	2,988			2,210	1,156	21
(H) Rochester Institute of Technology	13,555			14,589		<u></u>	2,934	2,505	14
(H) Rockefeller University	44.000	ļ	 	0			2,734		ļ
(H) Russell Sage College – Main Campus (H) Saint Bonaventure University	11,930			7,968	L 		2,420	2,440	14
(H) Saint John Fisher College	9,656		 -	5,490			2,222	2,514	21
(H) Saint Johns University – New York	9,890	 -		9,960			3,360	1,950	19
(H) Saint Josephs College – Main Campus	8,980		 	8,670					
(H) Sat Josephs College – Suffolk Campus	7,122	 	 						<u> </u>
(H) Saint Josephs Seminary and College@	7,322			 			1 400	*	
(H) Saint Thomas Aquinas College	8,150	<u> </u>	 	6,600			1,400	*	21
Saint Vincents Hospital Medical Technology Program**	0,130	<u> </u>	 -	6,600			5,400		19
(H) Saint Vladimirs Orthodox Theological Seminary			ļ	3,320			1 100	1 600	10
(H) Sarah Lawrence College	18,460	<u> </u>		12,672			1,100 4,716	1,600	V 19
(H) School of Visual Arts	11,720		 	13,170			4,710	1,799	- -
(H) Seminary of the Immaculate Conception@	11,720	i		10,170			4,600	*	20
(H) Sh'Or Yoshuv Rabbinical College	4,400			4,400			3,400	*	17
(H) Siena College	10,505	 	 	4,400			2,865	2,040	21
(H) Skidmore College	17,560		 	6,458			3,036	2,420	19
Sothebys Educational Studies**	17,000	 	ļ — — — —	0,400		- 	0,000	2,420	13
(H) St Bernards Institute				4,838				· · · · · · · · · · · · · · · · · · ·	·
(H) St Francis College	6,710		†-· - ·						
(H) St Lawrence University	17,890		†	5,605			2,870	2,660	21
Sunbridge College			·	9,800			3,200		
(H) SUNY at Albany	1	2,923	6,823		4,141	7,457	2,798	1,338	20
(H) SUNY at Binghamton		2,961	6,861		4,209	7,525	2,640	2,200	- V
(H) SUNY at Buffalo		3,103	7,003		4,355	7,671	2,710	2,098	14
(H) SUNY at Stony Brook		2,946	6,846	†··	4,162	7,478	2,828	1,884	19
(H) SUNY College at Brockport		2,940	6,840	i	4,290	7,606	2,580	1,700	14
(H) SUNY College at Buffalo	ļ	2,890	6,790	İ	4,130	7,446	2,500	1,630	V
(H) SUNY College at Cortland		2,942	6,842		4,232	7.548	2.500	1,900	14
(H) SUNY College at Fredonia	· - · - · - · - · - · - · - · - · -	2,959	6,859		4,249	7,565	2,350	1,850	19
(H) SUNY College at Geneseo	1	2,955	6,855		4,125	7,441	2,494	1,500	21
(H) SUNY College at New Paltz		2,925	6,825		4,275	7,591	2,550	1,910	19
(H) SUNY College at Old Westbury		2,928	6,828				3,170	1,408	19
(H) SUNY College at Oneonta		2,926	6,826		4.276	7,592	2,652	2,300	21
(H) SUNY College at Oswego		2,944	6,844		4,105	7,421	2,680	1,882	21
(H) SUNY College at Plattsburgh		2,925	6,825		4,275	7,591	2,220	1,592	19
(H) SUNY College at Potsdam		2,913	6,813		4,138	7,454	2,650	1,860	v
(H) SUNY College at Purchase		2,943	6,843]	4,293	7,609	2,832	1,610	15
(H) SUNY College of Agric and Techn at Cobleskill		2,954	6,854				2,750	1,990	17
(H) SUNY College of Environmental Science and Forestry	ļ	2,937	6,837		4,243	7,559	3,140	3,180	19
(H) SUNY College of Optometry					4,120	7,436			
(H) SUNY College of Technology at Alfred		2,927	6,827				2,460	1,900	18
(H) SUNY College of Technology at Farmingdale		3,005	6,905				2,540	2,640	15
(H) SUNY Empire State College		2,687	6,587		4,037	7,353			
(H) SUNY Health Science Center at Brooklyn	i	2,885	6,785		4,185	7,501	2,885		
(H) SUNY Health Science Center at Syracuse		2,865	6,765		4,215	7,531	2,735		
(H) SUNY Institute of Technology at Utica - Rome	1	2,915	6,815]]	4,175	7,491	3,150	2,100	14
(H) SUNY Maritime College	1	3,310	7,210		4,038	7,354	2,480	1,864	19





	Undergra			guired fee Gradu	ate stud	ents			l
	J. J. J. J. J. J. J. J. J. J. J. J. J. J	Pub			Publ		_		
State or other area and institution			Out			Out			Meals
State of Street and anomalism		In-	-of-		in-	-of-			per
	Private	state	state	Private	state	state	Room	Board	week
			 I	Dolla	rs		 I	 	!
New York - continued									
(II) Company Hairweite Main Company	14,707			13,282			3,480	3,120	19
(H) Syracuse University - Main Campus (H) Talmudical Institute of Upstate New York	4,350			4,250			3,300	*	21
(H) Talmudical Institute of Obstate New York (H) Talmudical Seminary of Oholei Torah	4,500						2,100	*	21
(H) Teachers College at Columbia University	4,000			11,960	t		5,200		
(H) The College of Insurance	10,500			9,516			8,168	*	19
(H) The Juilliard School	12,000			12,000			6,100	*	V
(H) The Kings College	8,190						1,928	1,992	20
(H) Torah Temimah Talmudical Seminary**									
(H) Touro College	7,130	! !		14,470			4,800		
Training Institute for Mental Health Practitioner				0					
Unification Theological Seminary				5,160			900	1,200	V
(H) Union College	17,877			9,974			3,141	2,799	15
(H) Union Theological Seminary				11,313			3,300		
United Ger Institutions	2,600						ļ		
(H) United Talmudical Academy	3,000			3,000			1,000	1,000	18
(H) University of Rochester	17,345			17,215			3,806	2,480	14
(H) Utica College of Syracuse University	11,980						2,340	2,394	19
(H) Vassar College	18,456		i	18,456			5,750	*	21
(H) Wadhams Hall Seminary College	3,925		<u>.</u>				1,800	2,000	
(H) Wagner College	12,500	 	ļ	10,320	i		2,850	+	·
(H) Webb Institute of Naval Architecture	_0	; 1	İ	ł			2,050	2,950	19
(H) Wells College	13,800	· •	<u> </u>	<u> </u>	L		2,650	2,650	19
Westchester Inst-Trng in Psychoanal & Psychother		i +	ļ	3,600					
William Alanson White Institute**	<u>i</u>		ļ					 	ļ
Yesh Beth Shearm Rabbinical Institute**			i	·			 		
(H) Yeshiva and Kollel Harbotzas Torah**		ļ	ļ						
Yeshiva and Mesifta Maharyatz Margareten**		ļ ——	<u> </u>	ļ					
(H) Yeshiva Bais Yisroel**			ļ					<u> </u>	+
Yeshiva Bnei Torah	3,000		·	3,000	<u></u>		1,000	<u> </u>	
(H) Yeshiva Chofetz Chaim Radun**			<u></u>	L					
(H) Yeshiva Derech Chaim	4,000	-	 -	0	! !		1,500	<u> </u>	1- 16
Yeshiva Gedolah Imrei Yosef D'Spinka	3,500			ļ	! !		1 2000	+ .000	
(H) Yeshiva Karlin Stolin	3,600		 -	0 700	! !		1,200	. 	
(H) Yeshiva Mikdash Melech	3,700		 	3,700	ļ		2,100 2,500		- 2 V
(H) Yeshiva of Nitra Rabbinical College	3,600	+- -	 	3,600	 		2,500	'	
Yeshiva Serdahel**		 	· 	 	 	ļ- 		+	
(H) Yeshiva Shaar Hatorah**	40.050			11,729	İ	:	2,780	1,300) V
(H) Yeshiva University	12,350 4,500	+	 	11,729	 		1,000	,	
Yeshivas Novominsk	3,000		 	1,000	†		1,500		2
(H) Yeshivath Viznitz (H) Yeshivath Zichron Moshe	4,400		i	1,000	 		2,300		2
(T) Testilyaut Zichton Woshe			 	i			- 2,500		1- <u>-</u>
North Carolina			†	i		∤.— !			+
			1	1	!		1	1	1
State average+-	7,760	1,394	7,520	5.318	1,395	7,21	4 1,671	1,750	0 2
(H) Appalachian State University		1,459	7,525		1,489	7,55	5 1,420	1,12	0 V
(H) Barber-Scotia College	4,494		1 1		1	1	1,329		
(H) Barton College	7,363	F			 		1,663		
(H) Belmont Abbey Cullege	8,684	,	• • • • • • • • • • • • • • • • • • • •		1	†	2,528		
(H) Bennett College	6,010		!	1	-+	1	1,5-1		



and residence status, control of institution, stat		Tuitio	on and re	equired fe	es				
	Undergr	aduate st		Gradi	uate stud				
State or other area and institution		Pub			Pub				
State of other area and institution		In-	Out -of-		in-	Out of			Meals per
	Private	state	state	Private	state	state	Room	Board	week
North Carolina continued				Dolla	rs			 	
Horn odomia continues									
(H) Campbell University Inc	8,146			1,800			1,200	1,600	15
(H) Catawba College	9,000	_					2,400	1,550	21
(H) Chowan College	6,730						1,300	1,950	21
(H) Davidson College	16,263						2,470	2,304	19
(H) Duke University	17,163			11,956			2,720	2,830	21
(H) Durham Regional Hospital Sch of Anesth for Nurses		1.000	7.400		1,000	1,000	. ===		 _
(H) East Carolina University	4 260	1,366	7,432		1,366	7,432	1,750	1,650	V
(H) East Coast Bible College (H) Elizabeth City State University	4,360	1,242	6,606				1,200 1,672	1,200 1,340	20
(H) Elon College	8,630	1,242	0,000	3.330			1,640	2,020	19
(H) Fayetteville State University	0,000	1,160	7,226	0,000	1,160	7,226	1,400	1,150	21
(H) Gardner-Webb University	7,680	1,100		3,240	1,100		1,940	2,130	21
(H) Greensboro College	7,816		-				1,640	2,040	19
(H) Guilford College	12,741						2,646	2,424	18
(H) Heritage Bible College	1,790						1,240	1,040	14
(H) High Point University	7,760			3,600			1,420	2,280	19
(H) John Wesley College	4,220						1,400		
(H) Johnson C Smith University	6,338						1,600	1,182	19
(H) Lees-McRae College	8,200						1,350	1,650	21
(H) Lenoir-Rhyne College	10,220			10,220			1,696	2,152	21
(H) Livingstone College	5,200						1,400	2,000	19
(H) Mars Hill College	7,550						1,650	1,900	21
(H) Meredith College	6,340			3,420			1,570	1,530	21
(H) Methodist College	8,850	ļ					1,450	2,100	21
(H) Montreat – Anderson College	7,600						1,446	1,926	21
(H) Mount Olive College	7,100	4.007	7.400	<u> </u>			1,350	1,350	20
(H) North Carolina Agricultural and Technical St Univ (H) North Carolina Central University		1,367	7,433		1,367	7,433	1,780	1,330	21
(H) North Carolina School of the Arts		1,338 1,899	7,404 8,807	!	1,338	7,404	1,619	1,390	21
(H) North Carolina State University at Raleigh		1,389	8,807 8,431	-	1,899	8,807	1,710	1,776	21
(H) North Carolina Wesleyan College	8,350	1,309	0,431		1,395	8,437	1,500 1,800	1,450	15
(H) Pembroke State University	0,000	1,078	6,442		1,078	6,442	1,380	2,330 1,200	19
(H) Pfeiffer College	8,190	1,0,0	0,772	3,510	1,070	0,442	2,130	1,350	21
(H) Piedmont Bible College	3,690						1,092	1,508	21
(H) Queens College	10,400			5,085	—i		2,450	2,100	21
Raleigh School of Nurse Anesthesia@									
Reformed Theological Seminary				4,435	·-·· · - -			~	
(H) Roanoke Bible College	3,236						1,000	1,520	18
(H) Saint Andrews Presbyterian College	9,885						1,740	2,620	21
(H) Saint Augustines College	5,700						1,512	2,088	21
(H) Salem College	10,001	· · · · · · · · · · · · · · · · · · ·		2,610			2,900	3,125	21
(H) Shaw University	5,562				<u>-</u>		1,260	2,114	21
(H) Southeastern Baptist Theological Seminary	1,100	_	- ·	1,100			1,260		
(H) University of North Carolina at Asheville		1,436	6,800		1,436	6,800	1,645	1,670	19
(H) University of North Carolina at Chapel Hill		1,419	8,461		1,411	8,452	1,976	1,900	19
(H) University of North Carolina at Charlotte		1,383	7,449		1,383	7,449	1 662	1,550	
(H) University of North Carolina at Greensboro		1,717	8,759		1,717	8,759	1,715	1,760	19
(H) University of North Carolina at Wilmington	-	1,492	7,558	!	1,492	7,558	2,100	1,580	19
(H) Wake Forest University	13,000			13,000			1,925	1,860	<u></u>
(H) Warren Wilson College (H) Western Carolina University	9.850	4.00	7.46=	7,150			1,426	1,426	21
Lin Medical Carolina Onliversity	. i	1,391	7,457	L l	1,391	7,457	1,280	1,140	21



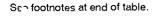
	Undergra	aduate st		quired fee Gradu	ate stude	ents			
	Ondergi	Pub			Publ		1		ı
State or other area and institution			Out			Out			Meals
State of other area and institution		In-	-of-	ļ	in-	-of-			per
	Private	state	state	Private	state	state	Room	Board	week
N. W. Ossalina agentinued				Dollai	8				
North Carolina - continued									
(H) Wingate College	7,410			 			1,550	1,650	19
Winston Salem Bible College**							1 490	1,420	21
(H) Winston-Salem State University		1,172	6,536				1,480	1,420	
North Dakota									
				<u> </u>				1.510	17
State average -	6,012	1,958	4,863		2,229	5,592	927	1,516	17
(H) Dickinson State University		1,782	4,462				2,010	*	15
(H) Jamestown College	7,270						1,330	1,650	
(H) Mayville State University		1,831	4,511				860	1,584	19
(H) MedCenter One College of Nursing	5,510						750	ļ	
(H) Minot State University		1,836	4,600		2,382	6,058	724	1,188	
(H) North Dakota State University Main Campus		2,184	5,498		1,796	4,544	910	1,680	20
Tri College University@							ļ	ļ	ļ
(H) Trinity Bible College	5,008						2,994		19
(H) University of Mary	6,260						1,100	1	
(H) University of North Dakota-Main Campus		2,298	5,612		2,508	6,174	994		
(H) Valley City State University		1,815	4,495	ļ			750	1,510	V
		 		 			. 	<u> </u>	†
Ohio			 				ļ		
State average + -	9,256	3,027	7,117	6,034	4,207	8,820	1,938	1,950	19
Allegheny Wesleyan College	3,680	 	 	-			600	1,600	21
(H) Antioch College	16,042						1,464	1,712	2 19
(H) Art Academy of Cincinnati	8,820		·						
(H) Ashland University	10,733	3		2,388			2,382	2,138	3 19
(H) Athenaeum of Ohio				7,200			2,000	1,900	
(H) Baldwin-Wallace College	10,980			· .			2,070	2,160) <u>V</u>
(H) Bluffton College	9,225	5					1,509	2,217	
(H) Bowling Green State University - Main Campus		3,553	7,72	7	4,627	8,801			
(H) Capital University	12,500					<u> </u>	3,910) *	20
(H) Capital University - Cleveland Center	8,280)				ļ	<u> </u>		
(H) Capital University - Dayton Center	8,28	0		_	ļ 	ļ			
(H) Case Western Reserve University	15,32	2		15,210	ļ	ļ	2,650		
(H) Cedarville College	6,97	4	J		ļ	ļ	1,78		
(H) Central State University		2,811	6,34	8	ļ. <u></u>		2,17	5 2,33	4 2
Christian Union School of the Bible**			_		<u> </u>				
(H) Cincinnati Bible College and Seminary	4,41	6		4,800	<u> </u>		3,21	0 *	1
Cincinnati Christian College	1,45		- -		<u> </u>				-
(H) Cincinnati College of Mortuary Science	7,12			<u> </u>		 			
(H) Circleville Bible College	3,71		_				1,42	4 1,72	20 2
(H) Cleveland College of Jewish Studies	7,02					_			
(H) Cleveland Institute of Art	12,45	0	 		+		2,54	0 1,92	20 2
(H) Cleveland Institute of Music**		<u> </u>			ļ				_
(H) Cieveland State University		3,12	6,25		4,146	8,29		_ -	
(H) College of Mount Saint Joseph	9,18	1	.	5,736	<u> </u>	 	2,18		
(H) College of Wooster	15,42				·	-	2,05	1	
(H) Columbus College of Art and Design	9,43			ļ			3,00		
(H) Defiance College	9,95	io	1	- [1		1,53	30 2,00	00



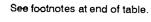
				equired fe				1	
	Undergr	aduate s		Grad	uate stud		ļ		
		Pul	olic		Put	olic	ļ		
State or other area and institution			Out			Out		-	Meals
		In-	-of-		In-	-of-	!		per
	Private	state	state	Private	state	state	Room	Board	weel
Ohio continued			 I	– – Dolla	ars —	 :			1
Ono - continued			ļ						ļ <u></u>
(H) Denison University	15 050		ļ	 			ļ		ļ
(H) Devry Institute of Technology	15,950				<u> </u>		2,420	2,000	V
	5,609								ļ
(H) Dyke College	6,000			 					
(H) ETI Technical College—Cleveland	4,395			ļ				·	ļ
(H) Franciscan University of Steubenville	9,200			5,740			2,100	2,100	19
(H) Franklin University	4,621			3,420					
(H) God's Bible School and College	3,070		! ! :		 		900	1,550	2(
(H) Hebrew Union College - Jewish Institute of Religion				7,000	: : : :		2,000		i
(H) Heidelberg College	13,000						1,890	2,270	20
(H) Hiram College	13,665						2,025	2,571	15
(H) John Carroll University	11,060			6,192			3,000	2,450	19
John W King School of Medical Technology				1,100					ļ
(H) Kent State University - Main Campus		3,740	7,480		3,983	7,723	2,064	1,470	21
(H) Kenyon College	18,140						1,560	2,140	21
(H) Lake Erie College	9,600			7,680			2,200	2,050	19
(H) Lourdes College	6,410								·
(H) Malone College	9,172			4,230			1,850	1,550	21
Marietta Bible College Inc**				,=		··· - · ·	1,200		
(H) Marietta College	13,170			··· · · · · · · · · ·			1,950	1,820	20
McCreary Center for African American Rel Studies**							1,350	1,020	į <u>~ .</u>
(H) Medical College of Ohio					4,844	6,152			;-
(H) Methodist Theological School Ohio**					4,044	0.152			·-·-
(H) Miami University - Oxford		4.226	0.000		4.400				, <u></u> -
Montessori Teacher Education Collaborative**		4.220	9,098	· · · · · · · ·	4,428	9,300	1,800	2,040	21
(H) Mount Carmel College of Nursing	0.750						· · · · · · · · · · · · · · · · · · ·		
(H) Mount Union College	9.750				‡		1,866		
(H) *ount Vernon Nazarene College	12,320				+		1,400	2,130	21
(H) Muskingum College	7,190	;	. :	4.212			1,750	1,450	21
(H) Notre Dame College	12,630			3,960	İ		1,470	2,270	. 21
(H) Oberlin College	7,680						1,390	2,300	19
	18,825		- · .	18.825		:	2,820	2,800	21
(H) Ohio Dominican College	7.730						4.090	*	V
(H) Ohio Northern University	14,775	:	. :	:	i		1,695	2,190	21
(H) Ohio State University – Lima Campus		2,835	8.766	:	4,161	10,977	, , ,,		
(H) Ohio State University-Main Campus	:	2,940	8.871		4,266	11,082	4.278	*	19
(H) Ohio State University - Mansfield Campus		2,835	8,766		4.161	10,977			
(H) Ohio State University – Marion Campus		2,835	8,766	!	4,161	10,977			
(H) Ohio State University - Newark Campus		2,835	8,766	:	4,161	10.977			
(H) Ohio University Chillicothe Branch	1	2,691	6,573		;				
(H) Ohio University Eastern Campus		2,691	6,573	•	•				
(H) Ohio University Ironton Branch	•	2,484	2,592	,		•	- •		
(H) Ohio University Lancaster Branch	:	2.691	6,573	•	3.990	7,872	•		
(H) Ohio University Main Campus		3.384	7,266		3,990	7,872	1 044	2.012	
(H) Ohio University Zanesville Branch	1 1	2,691	6,573		0,330	1,012	1,944	2,013	20
(H) Ohio Wesleyan University	15.726	2,001	0,070		,	- ;	2704		٠ , .
(H) Otterbein College	12,192		- :	12 (02		:	2.724	2.658	V
(H) Pontifical College Josephinum		:	:	12,192		٠	1,866	2,448	21
(H) Rabbinical College Telshe	5.202	;		6.319		,	1,954	1,954	21
Riverside School of Medical Technology**	4,000	:		4,000	:	;	2,000	* 1	21
(H) Saint Mary Seminary							!	:	
the state of the s				5.860		:	7,300	*	21
(H) Shawnee State University	. :	2,529	4,267						
Southwest General Hospital School of Medical Techn			;	1,510		,	•		



and residence status, control of institution, state or	omer ar	Tuitio	n and re	quired fee	es				
	Undergra			Gradu	ate stud	ents			
	<u> </u>	Publ			Pub				
State or other area and institution			Out			Out			Meals
State of other area and members		In-	-of-	1	In-	-of-	İ		per
İ	Private	state	state	Private	state	state	Room	Board	week
				– – Dolla	rs				
Ohio - continued					🛉				
	 								
Temple Baptist College	3,420								
The Christ Hospital Dietetic Internship**	ļ . —								
The Cleveland Clinic Fdtn-Dietetic Internship@	l						··		
The Cleveland Clinic Fdtn-Sch of Cardio Perfusion				7,650					
(H) The McGregor School of Antioch University	8,100	. ———		5,100					
(H) The Union Institute	6,840			7,722	-		2,340	2,440	21
(H) The University of Findlay	10,920			6,000	· - · ·	_· - -	1,900	1,850	19
(H) Tiffin University	7,100			6,000 5,927	- -		945	1,000	
(H) Trinity Lutheran Seminary	·			· · · · · · · · · · · · · · · · · · ·			1,710	252	2
(H) United Theological Seminary	,			7,050			1,710	202	
University Hospital School of Medical Technology	2,000	0.040	7 575	2,000	4 155	7,665	2,336	1,324	15
(H) University of Akron Main Campus	ļ	3,040	7,575	 	4,155 5,688	11,160	4,431	*	19
(H) University of Cincinnati - Main Campus		3,558	8,712	0.700	3,000	11,100	2,010	2,020	15
(H) University of Dayton	11,090			3,736	·		1,575	2,085	19
(H) University of Rio Grande	6,072		7.750	4,500	4,564	9,085	2,313	1,050	V
(H) University of Toledo		3,237	7,758	 	4,364	9,000	1,103	1,190	19
(H) Urbana University	9,025			4 000			1,840	·	20
(H) Ursuline College	9,180			4,092			3,930	· • · ·	19
(H) Walsh University	8,400			5,350			1,632		20
(H) Wilberforce University	6,646			. 	· · · · ·		3,870	1	19
(H) Wilmington College	9,830	·	<u> </u>	4.004		 	3,070	 	+
(H) Winebrenner Theological Seminary	4,984	ļ	ļ	4,984		 	2,022	2,022	21
(H) Wittenberg University	15,726			 	0.004	6,978	3,642	- †· 	8
(H) Wright State University - Main Campus		3,084	6,168		3,894	0,970	2,430		
(H) Xavier University	10,970		! ! ··· <u>:</u> ;	7,440	0.005	4.050	· · · · · · · · · · · · · · · · · · ·		19
(H) Youngstown State University	.	2,772	5,112		2,295	4,050	3,675	<u> </u>	13
Oklahoma						ļ <u>-</u>	ļ		
State average+-	5,084	1,542	3,904	4,307	1,568	4,029	1,148	1,541	18
			ļ		ļ _	J	ļ	-	
(H) Bartlesville Wesleyan College	6,350		<u> </u>		<u> </u>	·	1,400		
(H) Carneron University		1,510	3,789	9	1,517	3,642	1,072	1,240	20
Comanche County Memorial Hospital Sch of Med Tech@	_	ļ	-	- 		ļ <u>-</u>		1	
(H) East Central University		1,490	3,55	3	1,140	2,734			
Hillsdale Free Will Baptist College	3,558		ļ.—	_		0.500	1,300	_ 	
(H) Langston University		1,441	3,780	<u> </u>	1,465	3,590			
(H) Mid America Bible College	3,872		 	_		0.500	1,24		
(H) Northeastern State University		1,429			1,463				
(H) Northwestern Oklahoma State University		1,423	3,58		1,371	3,357			
(H) Oklahoma Baptist University	5,086		.	7,000	7		1,30	— (
(H) Oklahoma Christian University of Science and Arts	5,780		.	4,293			1,52		
(H) Oklahoma City University	6,270)		4,705			1,65	0 1,98	0 18
(H) Oklahoma Missionary Baptist College**	.		+						- =
(H) Oklahoma State University - Main Campus	į	1,882	5.32	8 [1,972	2 555	3,20	4 *	20
(H) Oral Roberts University**			_						
(H) Panhandle State University		1,461					60		
(H) Phillips University	9,310	o]		1,834			1,03	+	
(H) Southeastern Oklahoma State University		1,49	4 3,66		1,51	1 3,63			
(H) Southern Nazarene University	6,21	4	1	3,620	D.		1,67		
(H) Southwestern College of Christian Ministries	3,47			1	İ.	. [2,50	<u> </u>	



	 			equired for			į		İ
	Undergr	aduate s		Grad	uate stud	dents		Ì	
Charles and the state of the state of		Put		-	Put	olic			ļ
State or other area and institution			Out		Ì	Out			Meals
	1	ln-	-of-		in-	-of-			per
	Private	state	state	Private	state	state	Room	Board	week
Oklahoma - continued				Dolla	ars 	 	 	 	
							† 		
(H) Southwestern Oklahoma State University		1,392	3,563		1,432	3,557	1,920	*	19
Tom S Gafford School of Medical Technology@									
(H) University of Biblical Studies and Seminary	1,104			1,320					
(H) University of Central Oklahoma		1,497	3,559		1,525	3,650	2,150	*	20
(H) University of Oklahoma Health Sciences Center		1,713	5,123		1,870	5,453			
(H) University of Oklahoma Norman Campus		1,901	5,348		1,977	5,561	3,526	*	20
(H) University of Science and Arts of Oklahoma		1,408	3,579				640	1,280	19
(H) University of Tulsa	9,995			7,380			1,948	2,000	19
Valley View Regional Hospital School of Med Techn	0		_						
Oregon									
State average +-	9,930	2,937	7,264	7,330	4,244	6,816	2,111	2,092	19
				.,000		5,515	-, ' ' '		13
(H) Bassist College	8,510					_	2,750	_	
(H) Concordia College	9,300						1,500	1,200	20
(H) Eastern Oregon State College		2,619	2,619		3,930	6,294	1,985	1,510	15
(H) Eugene Bible College	4,020					_	2,610	*	20
(H) George Fox College	11,740			8,764			1,980	1,930	21
(H) ITT Technical Institute	7,980								
(H) Lewis and Clark College	15,051			7,632			2,319	2,610	19
(H) Linfield College	12,700			4,370		_	1,770	2,200	21
(H) Marythurst College	8,648			4,880					
Montessori Institute Northwest**									
(H) Mount Angel Seminary	4,650			4,650			1,100	2,400	21
Multnomah School of Bible	5,790			6,080			1,410	1,900	20
(H) Northwest Christian College	8,080			5,580			3,685	*	20
Oregon College of Oriental Medicine				7,100				_	
(H) Oregon Graduate Institute of Science & Technology				12.240					
(H) Oregon Health Science University		4,209	9,228		5,487	7,938	5,562		
(H) Oregon Institute of Technology		2,742	7,605				1,760	2,145	19
(H) Oregon State University		2,877	7,974		4,173	6,663	3,840	*	21
(H) Pacific Northwest College of Art	7,689								
(H) Pacific University	13,470			12,500			1,680	2,020	14
(H) Portland State University		2,826	7,923		4,122	6,612			
(H) Reed College	19,250			5,190			2,560	2.670	٧
(H) Southern Oregon State College		2,667	6,655		3,906	6,279	3,202	*	V
The Process Work Center of Portland Graduate Sch				13,525					
(H) University of Oregon		2,916	9,285		4,212	7,680	1,413	2,120	19
(H) University of Portland	12,100			6,390			1,760	2,400	20
(H) Warner Pacific College	7,602			2,011			4,340	*	14
(H) Western Baptist College	8,500						3,700	*	20
(H) Western Conservative Baptist Seminary				5,400	. .				
(H) Western Evangelical Seminary	-			6,555					
(H) Western Oregon State College		2,637	6,825		3,876	6,249	3,365	*	15
(H) Western States Chiropractic College@					. <u>.</u>]			1	
(H) Willamette University	13,665		· -	11,750			4,420	*	19
			·]						





and residence status, control of institution, state of		Tuitio	n and re	quired fe	es				
	Undergra				late stud	ents			
	Oncora.	Pub			Pub				
State or other area and institution			Out			Out		ļ	Meals
State of other area and institution	1	in-	-of-		in-	-of-			per
	Private	state	state	Private	state	state	Room	Board	week
				Dolla					
Pennsylvania			_	-					
State average+-	10,857	4,342	9,290	7,424	4,245	7,413	2,203	2,015	19
									
Abington Memorial Hospital Medical Technology Prog**							3,351	*	21
(H) Academy of the New Church	3,990	_					2,325	1,925	21
(H) Albright College	15,010			 			2,210	2,110	20
(H) Allegheny College	16,700			2,506			2,210	2,110	20
Allegheny General Hospital School of Medical Techn	0.000			6,042			2,410	2,210	19
(H) Allentown College of Saint Francis De Sales	9,330		_	6,042			2,000	2,000	19
(H) Alvernia College	8,419						2,000	2,000	13
(H) American College@	6,061			4,392			1,450	2,210	21
(H) Baptist Bible College and Seminary	12,510			13,290			5,15C	*	19
(H) Beaver College	12,510			3,709			0,100		<u>''</u>
(H) Biblical Theological Seminary	-	3,458	7,856	+	3,338	5,580	1,576	1,278	10
(H) Bloomsburg University of Pennsylvania	17,660	0,430	7,000	15,660	0,000	0,000	3,750	2,700	
(H) Bryn Mawr College	17,730	_ 		12,120			2,460	2,130	
(H) Bucknell University	10,232			5,400			5,790	*	19
(H) Cabrini College (H) California University of Pennsylvania	10,202	3,760	8,158		3,608	5,850	1,800	1,710	+
Calvary Baptist Theological Seminary		0,700	0,100	3,150	5,000		11322		<u> </u>
	9,650		<u> </u>	9,100			2,392	1,872	19
(H) Carlow College (H) Carnegie Mellon University	16,960			18,132			3,400	2,570	
(H) Cedar Crest College	13,720			1	_		2,880	2,400	19
(H) Chatham College	12,630						2,615	·	_
(H) Chestnut Hill College	9,525		i		i -		2,149	2,626	20
(H) Cheyney University of Pennsylvania		3,319	7,717		3,184	5,426	1,830	1,850	19
Christ the Saviour Seminary	2,100	'- <u></u> -	 				500	700	18
(H) Clarion University of Pennsylvania		3,710	8,108		3,635	5,877	1,610	1,192	20
(H) Clarion University of Pennsylvania - Venango Campus**			<u> </u>						
(H) College Misericordia	10,460			6,204			2,860	2,500	19
(H) Curtis Institute of Music	500			500			Ţ		
(H) Delaware Valley College of Science and Agriculture	11,645						2,100	2,430	V
(H) Dickinson College	17,775		"				2,600	2,330	21
(H) Dickinson School of Law				12,300			2,020		
(H) Drexel University	12,326			14,364			3,933	2,426	14
(H) Duquesne University	11,328			9,528			2,856	2,258	19
(H) East Stroudsburg University of Pennsylvania		3,664	8,062	2	3,520	5,762	2,100	1,122	2 19
(H) Eastern Baptist Theological Seminary				3,200			2,120		
(H) Eastern College	10,620			7,332			2,130	2,400) 20
(H) Edinboro University of Pennsylvania		3,531	7,929	9	3,531	5,773	1,760	1,890	
(H) Elizabethtown College	13,600				<u> </u>		2,150	2,100) 2
(H) Evangelical School of Theology				4,215			1,200)	
(H) Faith Theological Seminary**		<u> </u>							
Family Institute of Philadelphia@			<u> </u>		<u> </u>	J		<u> </u>	
(H) Franklin and Marshall College\$\$	23,655		<u> </u>		<u> </u>		(
(H) Gannon University	9,842	!		7,930	L	J	2,690		
(H) Geneva College	8,850						2,020		
(H) Gettysburg College	18,870				<u> </u>		2,030	2,060) 2
(H) Gratz College	4,620	<u> </u>	ļ	5,225	i				
(H) Grove City College	4,976		1		1	1	1,062		
(H) Gwynedd – Mercy College	10,960			5,490	<u> </u>		5,250		1 1
(H) Hahnemann University	8,550)		9,460		L	4,800)	



and residence status, control of institution, state (Ji Other a			equired fe		year 198	3-34-	-contin	Lea_
	Undergr				uate stud	onts			
	Ondergi	Put		Gradi	Put	·—			
State or other area and institution			Out	 		Out			Meals
		ln-	-of-		in-	-of-			per
	Private	state	state	Private	state	state	Room	Board	week
P		- — — !		– – Dolla	ırs — — —				
Pennsylvania – continued			·					ļ	
(H) Haverford College	18,000	·		 			3,250	2,700	
(H) Holy Family College	8,300			6,600			3,230	2,700	20
(H) Immaculata College	9,620			3,240			2,680	2,430	21
(H) Indiana University of Pennsylvania	3,020	3,539	7,937	0,240	3,455	5,697	1,706	1,276	20
International School for Mental Hith Practitioners@	i		1,001	 		3,037	1,700	1,270	
(H) Juniata College	14,250	·	·				2,140	2,140	21
(H) King's College	10,600			11			2,250	2,570	19
(H) Kutztown University of Pennsylvania		3,558	8,286	!	3,428	5,838	2,000	970	20
(H) La Roche College	8,468			;			2,726	1,830	19
(H) La Salle University	11,560			8,102	i		3,010	2,970	15
(H) Lafayette College	17,880						2,830	2,670	V
(H) Lancaster Bible College	7.410						1,320	1,980	21
(H) Lancaster Theological Seminary				5,007			2,730	1,350	21
(H) Lebanon Valley College	13.700						2,235	2,365	20
(H) Lehigh University	17,750			16,080		· · · - ·	3,160	2,340	٧
(H) Lincoln University]	3,140	4,900	[[4,800	6,900	1,650	1,550	21
(H) Lock Haven University		3,509	8,347		3,509	5,975	1,792	1,672	14
(H) Lock Haven University - Clearfield Campus**	_i								
(H) Lutheran Theological Seminary at Gettysburg				4,494			830	1,710	18
(H) Lutheran Theological Seminary at Philadelphia	····			4,370			945	2,860	18
(H) Lycoming College	13,000						2,200	2,000	21
Manna Bible Institute@	·	· —		ļ	- ·			——. <i></i>	
(H) Mansfield University of Pennsylvania	· · · · · · · · · · · · · · · · · · ·	3,440	7,838		3,300	5,542	1,784	1,446	14
(H) Marywood College	9,950			8,150			2,150	2,150	19
(H) Mercyhurst College	9.838			7,470			1,800	1,850	20
(H) Messiah College	9,804						2,400	2,460	V
(H) Millersville University of Pennsylvania	÷	3,750	8,148		3,750	5,992	2,060	1,560	20
Montgomery Hospital School of Nursing Anesthesia	1		· ····	1,250				0	18
(H) Moore College of Art and Design (H) Moravian College	13,801			,·			3,197	1,946	19
Moravian Theological Seminary	14,490			!			2,470	2,000	19
(H) Mount Aloysius College	7,580			6,540			4.546	4 000	
(H) Muhlenberg College	16,385						1,510	1,980	19
(H) Neumann College	10,150			7 1 4 9			2,280	2,130	19
Penn View Bible Institute**	1 10,130			7,148	····				
Pennsylvania Academy of Fine Arts**									
(H) Pennsylvania College of Optometry	-			9,210			3 200		
(H) Pennsylvania College of Technology	· · · · · · · · · · · · · · · · · · ·	5,166	7,749	3,210			3,200	700	V
(H) Pennsylvania State University - Allentown Campus	-	4,672	10,170		 j			700	·
(H) Pennsylvania State University - Altoona Campus		4,672	10,170				1,780	2,150	17
(H) Pennsylvania State University – Beaver Campus		4,672	10,170	ii			1,780	2,150	<u>17</u>
(H) Pennsylvania State University - Berks Campus		4,672	10,170		··		1,780	2,150	
(H) Pennsylvania State University - Delaware Campus	-	4,672	10,170			· · · · · ·		- 5,100	17
(H) Pennsylvania State University - Du Bois Campus		4,672	10,170				- · · · · · · · · · · · · · · · · · · ·		· · · - · - · - ·
(H) Pennsylvania State University - Erie Behrend College		4,822	10,170		5,386	10,806	1,780	2,150	17
(H) Pennsylvania State University - Fayette Campus		4,672	10,170				:		''
(H) Pennsylvania State University – Great Valley			#1 1.11.		5,386	10,806			
(H) Pennsylvania State University - Harrisburg Capital		4,822	10,170		5,386	10,806	1,780	2,150	17
(H) Pennsylvania State University – Hazleton Campus		4,672					1,780	2,150	17
(H) Pennsylvania State University - M Hershey Med Center	İ				5,386	10,806	·· - ·-		
(H) Pennsylvania State University - Main Campus		4,822	10,170		5,386	10,806	1,780	2,150	17
				1.	1				



				quired fe					
	Undergra	iduate sti		Gradu	uate stud				
		Publ	ic		í ib				
State or other area and institution		}	Out			Out			Meai
		In-	-of-		In-	-of-			per
	Private	state	state	Private	state	state	Room	Board	wee
		·		Dolla	ırs		·		
Pennsylvania – continued									
) Pennsylvania State University – McKeesport Campus	 	4,672	10,170				´1,780	2,150	1
) Pennsylvania State University - Mont Alto Campus	 	4,672	10,170				1,780	2,150	1
	+	4,672	10,170						
) Pennsylvania State University – New Kensington) Pennsylvania State University – Ogontz Campus	 	4,672	10,170			· ·			
) Pennsylvania State University - Ogoniz Gampus) Pennsylvania State University - Schuylkill Campus		4,672	10,170				1,780	2,150	1
	-	4,672	10,170					i	
Pennsylvania State University – Shenango	- 	4,672	10,170	 	- · -				
) Pennsylvania State University – Wilkes – Barre		4,672	12 170	 					1
Pennsylvania State University - Worthington - Scranton		4,672	10,170	<u> </u>	· • • • • • • • • • • • • • • • • •				1
Pennsylvania State University - York Campus	7,140	4,072		6,780			1.900	2,160	
) Philadelphia College of Bible	7,140			0,700		·			†
) Philadelphia College of Osteopathic Medicine@	44.050	!		10,600		· · · · · · · · · · · · · · · · · · ·	3,150	1,970	V
) Philadelphia College of Pharmacy and Science	11,950						2,466	2,596	
) Philadelphia College of Textiles and Science	11,368			6,156	· · · · ·		2,400	2,330	 -
Philadelphia School of Psychoanalysis		·		750		-		 -	
Pittsburgh Psychoanalytic Institute Inc				1,725		· · ·	1 4 4 4 0	· · · ·	. .
) Pittsburgh Theological Seminary	i .			5,906			1,440	0.100	1
) Point Park College	9,312	;		6,960	<u></u>		2,250	2,180	
Reconstructionist Rabbinical College		! ! !!		6,592					ļ,
) Robert Morris College	6,670	! :		6,096		; •	2,294		
) Rosemont College	11,075			1	L		3,070	2,630	·
Sacred Heart Hospital		·- ·- ·		1 0		: +	! •		ļ
Saint Francis College	10,480		: I .	7,964			2,240		→··· —-
1) Saint Josephs University	12,100	!		8,580		: •	3,500		
) Saint Vincent College	9,900			<u>.</u>		<u>.</u>	1,712		
) Saint Vincent Seminary		*		6.600		!	1.954	2,100)
Scranton Medical Technology Consortium	*****			2,400				!	!
1) Seton Hill College@			·		1		1	1	İ
Shippensburg University of Pennsylvania	+	3,710	8,108	3 [[]	3,550	5,792	1,820	1,522	2
Slippery Rock University of Pennsylvania		3,547	7,945	,	3.547	5,789	1.762	1,494	1
St Charles Borromeo Seminary	5,545	1		5,500		:	1,200	2,300)
St Tikhon Theological Seminary	2,270		<u> </u>	1	-	i	600	1	
Susquehanna University**	: =,=		:	1	:	•			
d) Swarthmore College	18,482	·	• • • • •	18,482			3,238	3,062	2
Talmud Yeshiva of Philadelphia**			•	;,	1				
		5.226	9.802)	6,068	8,132	3,358	1,704	4
H) Temple University	•	. 5.225	,	6,910	1		, ,,,,	1 197	-
The Medical College of Pennsylvania		•		5,200			2,000)	· †
The Philadelphia Institute	2.047	, ‡ - ~ ·			• •		1,350		· i ·
The Reading Hospital and Medical Center	3,847		•	12.400	, i ·	İ	3,750		
The University of the Arts	11,900			12,400	′ <u>.</u>	-	2,496	•	2
) Thiel College	10,446	•		40.700		1			-
1) Thomas Jefferson University	13,000		1	10,700	' .	ļ	3,250		
Transylvania Bible School	1,600	7		:	‡		1,800	- ا	
i) Triangle Tech Inc	. 6.559	9;		1		:	•		4
Trinity Episcopal School for Ministry		; 1	•	4,100	•		:		٠. ا
t) University of Pennsylvania	17,838	•	•	18,662	2 '		3,400		•
H) University of Pittsburgh – Bradford		5,124	10,64	6	!		1,980	7-1	,
H) University of Pittsburgh – Greensburg		5,000	10,61	2	ì	:	1,890	1,68	0
H) University of Pittsburgh – Johnstown		5,212	10,73	4 :			2,14	0 1,56	2
H) University of Pittsburgh – Main Campus	•	5,186	•	8	6.854	13,510	2,60		
H) University of Scranton	10,82	ָ <u></u>		8,090) י		3,21	5 2,38	0 .
(H) Ursinus College	14,26	•		į	:	;	4,90		i



and residence status, control of institution, state c	1			quired fe		70a1 100	34_	Contin	
	Undergr	aduate s			uate stud	lents			
		Pub	lic		Pub	lic		•	
State or other area and institution			Out			Out			Meals
	Deivota	In-	-of-	D-14-	in-	-of-	D	D	per
	Private	state	state	Private Dolla	state (state	Room	Board	week
Pennsylvania - continued									ļ
(H) Valley Forge Christian College	4,196						1,052	1,970	20
(H) Villanova University	14,470			9,180			3,280	3,020	20
(H) Washington and Jefferson College	15,620			3,100			1,835	1,905	,
(H) Waynesburg College	8,580			6,120			1,680	1,700	21
(H) West Chester University of Pennsylvania		3,504	7,902	5,,,00	3,386	5,628	2,484	1,504	14
(H) Westminster College	11,770		.,,	9,320		0,020	1.540	1.890	19
(H) Westminster Theologic al Seminary				6,520			1,725	1,000	!
(H) Widener University - Harrisburg Campus@									
(H) Widener University - Main Campus	11.740			13,000			2,540	2,560	19
(H) Wilkes University	10,898			8,880			2,920	1,910	·
Wilkes - Barre General Hospital - School of Med Techn**									
(H) Wilson College	11,546						2,509	2,575	20
(H) Yeshivath Beth Moshe	4,600			4,600			3,000	*	21
(H) York College Pennsylvania	4,995						1,625	1,725	
York Hospital	3,650						1,800		
Rhode Island									
							- 		
State average –	11,938	3,242	8,673	8,094	3,207	6,538	3,161	2,634	18
(H) Brown University	19,556			19,470	<u>;</u>		3,364	2,248	
(H) Bryant College	12,120			10,000			3,504	2,645	19
(H) Johnson & Wales University	9,510			7,020			4,485	± ±	12
Memorial Hospital of Rhode Island Sch of Nrs Anest	+ 			500			7,400		
(H) New England Technical College	9,465				 -i				
(H) Providence College	13,625			2,700			2.800	3,100	19
(H) Rhode Island College	!	2,601	6,739		2,624	5,144	2,445	2,650	
(H) Rhode Island School of Design	15,900			15,900			3,190	3,225	19
(H) Roger Williams University	12,070				i	i	2,780	2,870	19
(H) Roger Williams University School of Law	1			13,500			3,150		
(H) Salve Regina University	14,200			2,760	_·		4,275	2,025	19
(H) St Joseph Hospital School of Medical Technology	1,000			1,000					
(H) University of Rhode Island		3,882	10,606		3,790	7,932	2,872	2,310	20
South Carolina	 								
Oduli Carolina	 								
State average+-	7,128	2,754	6,063	3,687	2,599	3,777	1,731	1,622	20
(H) Allen University	4,850						2,160		
(H) Anderson College	8,320							1,750	19
Baptist Medical Center School of Medical Techn	0,020			175			1,950	1,900	<u>V</u>
(H) Benedict College	5,484			1/3	· 		2,892		
Bob Jones University	4,380			4,380	i		3,540		19
Cathedral Bible College	1,000			,,,,,,,,			3,340		21
(H) Central Wesleyan College	8,100			6,180			1,000	2,080	
(H) Charleston Southern University	7,292			7.292	- · •		2,990	2,080	† ·
(H) Citadel Military College of South Carolina	,,202	2,972	6,707		2,160	2,160	1,530	1 600	21 20
(H) Claflin College	4,412	·	71/ 5/		2,100	2,100	980	1,609 1,420	
(H) Clemson University	1 1215	2,954	7,896		2,954	5,718	1,920	1,689	20
(H) Coastal Carolina University	· · - {	2,470	6,280		1,615	3,262	2,500	1,390	15
(H) Coker College	9,510			···· ··· · · · · · · · · · · · · · · ·	- 1,0,0		2,530	1,750	20
The same of the sa	لاتجزاده الا	1		1					1



	Undergra			equired fe	uate stud	lents			
	Ondergre	Pub		Ciaci	Pub				1
State or other area and institution			Out			Out	i		Meals
		ln-	-of-		In-	-of-	_		per
	Private	state	state	Private	state	state	Room	Board	week
South Carolina - continued	1	1					1	1	
				1					
(H) College of Charleston		2,950	5,900		2,160	2,160	2,100	1,200	21
(H) Columbia Bible College and Seminary	6,260			6,335			1,372	1,890	21
(H) Columbia College	9,750		_				2,000	1,770	21
(H) Converse College	12,050			4,500			3,700	*	21
Cummins Memorial Theological Seminary	1,220			1,220				_	
(H) Erskine College and Seminary	10,630			4,260			1,685	1,995	21
(H) Francis Marion University		2,800	5,600		2,700	5,400	1,480	1,598	19
(H) Furman University	12,605			2,448			2,000	1,952	19
Holmes College of the Bible**									
(H) Johnson & Wales University-Charleston	9,048						2,685		ļ.
(H) Lander University		3,220	4,598		3,220	4,598	2,050	1,060	21
(H) Limestone College	7,200			ļ			1,700	1,800	21
(H) Lutheran Theological Southern Seminary				3,950			1,750	ļ	
McLeod Regional Jedical Center School of Med Techn				1,500					
(H) Medical University of South Carolina		1,980	5,280	<u> </u>	1,980	1,980			L
(H) Morris College	4,290						1,661	1,414	21
(H) Newberry College	8,594			<u> </u>			1,300	1,800	<u>v_</u>
(H) North Greenville College	6,200						1,600	2,000	19
(H) Presbyterian College	11,984						1,608	1,808	21
Richland Memorial Hospital School of Nurse Anesth				2,000					
(H) South Carolina State University		2,500	4,980		2,500	2,500	1,404	1,520	21
Southern Methodist College	2,170						800	1,800	21
(H) University of South Carolina at Aiken		2,320	5,800				1,686	1,220	· v
(H) University of South Carolina at Columbia		3,090	7,808	<u> </u>	3,230	6,524	1,752	1,316	v
(H) University of South Carolina at Spartanburg		2,320	5,800				<u> </u>	800	10
(H) Voorhees College	4,250						1,086	1,436	19
William S Hall Psychiatric Institute@									<u> </u>
(H) Winthrop University		3,470	6,110	<u> </u>	3,470_	3,470	1,990	1,290	21
(H) Wofford College	11,480						1,910	2,150	21
South Dakota									
State average -	7,085	2,454	3,592	7,519	2,146	3,394	1,188	1,343	16
	·								1
(H) Augustana College	10,180			10,180			1,560	1,669	14
(H) Black Hills State University		2,220	3,892		2,270	3,718	1,220	1,092	
(H) Dakota State University		1,770	1,770				1,130	1,230	
(H) Dakota Wesleyan University	7,110			7,110			2,660	*	20
(H) Huron University	6,850			6,450			1,120	1,820	19
(H) Huron University – Sioux Falls Campus	3,965			1			1	1	
L I Institution of Sci and Techn World Open Univ@	.						†··	+	 - -
(H) Mount Marty College	7,470			7,886		ļ ———	2,980	,	19
(H) National College	6,960			1			1,530	1,740	14
(H) National College-Sioux Falls	6,480			<u> </u>			†—·, <u>550</u>	1,7,70	1
(H) North American Baptist Seminary				5,970			1,400		1
(H) Northern State University		2,120	3,792		2,197	3,646	1,074	1,021	19
(H) Oglala Lakota College	· †	5,000	5,000	·+-·		0,040	1,074	1,021	 '3
(H) Presentation College	6,300	0,000	3,000	 		<u> </u>	2,980	*	19
(H) Sinte Gleska University	3,500	1,583	1,583	1	1,800	1,800	2,300	 	19
(H) Sioux Falls College	8,450	1,505	1,000	t	1,000	1,000	1 200	1 900	20
(H) South Dakota School of Mines and Technology		2,391	4,230	+	1,972	3,224	1,290 560	1,800 650	V 20

				equired fe					
	Undergr	aduate st		Gradi	uate stud Pub				
Canar,ab and in ality tion	l	Pub	Out		Pub	Out			Meals
State or other area and institution		in~	–of−		In-	-of-			per
	Private	state	state	Private	state	state	Room	Board	week
				Dolla					
South Dakota - continued				· [
				ļl					
(H) South Dakota State University		2,252	4,214		2,298	3,967	1,040	1,040	V
(H) University of South Dakota		2,294	4,256	 	2,336	4,006	1,144	1,372	14
Tennessee									
State average + -	6,307	1,836	5,745	6,094	2,315	6,225	1,518	1,725	20
(H) American Baptist College**					_				
(H) Austin Peay State University		1,800	5,582		2,290	6,072	1,390	1,258	V
(H) Belmont University	7,300			8,064			1,730	1,880	20
(H) Bethel College	6,200						2,900	*	20
(H) Bristol University – Bristol	4,800			5,056			l		ļ
Bristol University – Knoxville	7,200			7,584					
(H) Bryan College	7,690			<u> </u>			1,750	2,200	21
(H) Carson-Newman College	7,850			2,620			1,200	1,800	21
(H) Christian Brothers University	9,000			7,400			1,320	1,860	19
(H) Crichton College	4,680						1,500		<u> </u>
(H) Cumberland University	5,500			5,500			1,100	1,850	20
(H) David Lipscomb University	5,872			6,202			1,370	1,820	<u> </u>
(H) East Tennessee State University		1,680	5,480	ļ!	2,080	5,880	1,420	1,700	19
(H) Emmanuel School of Religion				3,420				<u> </u>	ļ <u>.</u>
(H) Fisk University	6,240			6,240			2,118	·	20
(H) Free Will Baptist Bible College	3,454						1,270	1,830	21
(H) Freed-Harde:nan University	5,605			2,520			1,430	1,590	21
(H) Harding Graduate School of Religion		 		5,661			965		
(H) Johnson Bible College	3,950			2,250			1,200	1,700	13
(H) King College	8,250			ļ		i	1,600	1,650	21
(H) Knoxville College	5,470						1,300	1,550	19
(H) Lambuth University	4,970			<u> </u>			1,350	1,970	20
(H) Lane College	4,766	+		ļ		ļ	1,078	*	21
(H) Le Moyne – Owen College	4,500			4,500	·	: •	3,000		21
(H) Lee College	4,560	·		<u>i </u>	<u></u>	·	1,500		
(H) Lincoln Memorial University	5,530			5,530		 	1,038	1,650	
(H) Martin Methodist College	5,000	·		}		i 	2,900	<u> </u>	19
(H) Maryville College	10,428	ļ		1		! !	1,900	2,146	<u> 21</u>
(H) Meharry Medical College				9,365	 	i 		 	
(H) Memphis College of Art	8,950			8,950		,	2,950		ļ
(H) Memphis State University		1,828	5,610		2,218	6,000	1,618	1,390	19
(H) Memphis Theological Seminary	_	·		5,130	· • ·	ļ			
(H) Mid America Baptist Seminary	900	·		900		ļ	 	· 	-
Middle Tennessee School of Anesthesiology Inc				8,150		1	ļ <u></u> -		
(H) Middle Tennessee State University		1,668	5,450		2,158	5.940	- 1		
(H) Milligan College	7,500			2,340	! !	1	1,500	1,600	20
Nashville Bible College	2,100				!	 	ļ	 	
North Tennessee Bible Institute	0	.4			: 1				
(H) O'More College of Design	6,625	•		1	t	1 -		1	
(H) Rhodes College	14,916	. !		14,916	 		2,696	2,012	21
(H) Southern College of Optometry@		-					ļ		
(H) Southern College of Seventh - Day Adventists	7,988			-	ļ		1,470	1,890	<u> </u>
Tennessee Bible College	1,080		! !	j	1	†· - <u>-</u>	·	-: -=-	
(H) Tennessee State University		1,702	5,488	1	2,196	5,978	1,556	1,300	∫19



	Undergra			quired fe	es Jate stud	ents			
	Olidelgia	Pub		Gradi	Pub				ļ
State or other area and institution			Out	 		Out			Meals
Office of other and and mondaion		In~	-of-		In-	−of~			per
	Private	state	state	Private	state	state	Room	Board	week
				Dolla	rs				1
Tennessee - continued									ļ
		4.740	- 100		0.000	F 000	1 450	1 010	
(H) Tennessee Technological University	4.400	1,710	5,492	4 400	2,200	5,982	1,450 1,636	1,312 2,084	20
(H) Tennessee Temple University	4,420 6,430			4,420			1,200	2,140	21
(H) Tennessee Wesleyan College	6,721			3,715			1,400	1,870	21
(H) Trevecca Nazarene College	1,520			3,713			675	1,070	
Tri-State Baptist College	7,100			7,260			1,650	1,650	19
(H) Tusculum College	5,380			2,025			1,500	1,290	12
(H) Union University	3,360	1,770	5,550	2,020	2,282	6,062	2,000	1,580	
(H) University of Tennessee - Chattanooga		1,982	5,762		2,412	6,192	1,584	1,678	·
(H) University of Tennessee – Knoxville		1,810	5,590		2,276	6,056	1,430	1,330	
(H) University of Tennessee – Martin		2,410	7,450		3,040	8,086	1,620	1,337	V
(H) University of Tennessee – Memphis	14,910	2,410	1,400	8,532	3,040	0,000	1,930	1,990	21
(H) University of the South				16,295			6,220	*	21
(H) Vanderbilt University	16,925			10,293			0,220		2.1
Texas									
	+								
State average+-	5,828	1,403	5,269	4,776	1,197	3,878	1,634	1,704	19
(H) Abilene Christian University	7,170			5,736			1,565	1,720	15
Ambassador College	2,686						750	2,000	V
(H) Amber University	4,500			3,000					
(H) Angelo State University		1,584	5,664		1.092	3,540	2,268	1,324	20
(H) Arlington Baptist College	2,110						1,320		
(H) Austin College	10,740			10,745			1,785	2,349	20
(H) Austin Presbyterian Theological Seminary				4,350			855	1,798	14
(H) Baptist Missionary Association Theological Sem	1,260			1,260			2,040		
(H) Bay Ridge Christian College	1,950						640	1,520	17
(H) Baylor College of Dentistry	1,565			3,295					
(H) Baylor College of Medicine	5,653			4,100					
(H) Baylor University	7,070			4,440			1,690	2,230	20
Brackenridge Hospital Department of Pastoral Serv**									
Center for Advanced Legal Studies	4,347								
(H) Concordia Lutheran College	6,760		<u> </u>				3,500	*	19
(H) Criswell College	2,650			2,830					<u> </u>
(H) Dallas Baptist University	6,360			3,996			1,330	1,920	
(H) Dallas Christian College	5,580	ļ					2,840	*	14
(H) Dallas Theological Seminary				5,370			2,850	*	18
(H) Devry Institute of Technology	5,609								
(H) East Texas Baptist University	5,100			4,410			1,040		20
(H) East Texas State University		1,596	5,676		1,692	4,956	1,774	1,510	20
(H) East Texas State University - Texarkana		1,425	5,505		1,380	4,644	ļ	·	
(H) Episcopal Theological Seminary of the Southwest		ļ <u>.</u>		7,500		ļ	1,440		
(H) Hardin-Simmons University	6,480	ļ. _		4,080			1,200		
(H) Houston Baptist University	6,464	ļ		4,250	ļ	ļ	1,035	1,125	5 V
(H) Houston Graduate School of Theology				4,500			ļ		
(H) Howard Payne University	5,070			 		ļ	1,250		
(H) Huston-Tillotson College	5,040		ļ	 		ļ	1,484		
(H) Incarnate Word College	8,250		<u> </u>	4,860		-	2,000		20
	0.500	,	1	1	1	1	1,080	\ I	i .
Independent Baptist College (H) Institute for Christian Studies	2,530 900		 -			ļ	1,600		



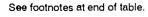
				equired fe				i	
	Undergr	aduate s		Grade	uate stud	lents			
		Pub	lic		Pub				
State or other area and institution			Out			Out			Meals
		In-	-of-		in-	-of-			per
	Private	state	state	Private Dolla	state	state	Room	Board	week
Texas - continued									
La ari al Dilla Calle anti			_						
International Bible College**	1.500			4 500					
International Christian Institute and Graduate Sch	1,500			1,560			4.510	1 550	- 00
(H) Jarvis Christian College	4,110	1.000	C 700	ļ	4 004	4.000	1,510	1,550	20
(H) Lamar University - Beaumont	9.460	1,806	6,702	F 075	1,234	4,068	1,714	1,560	19
(H) Letourneau University	8,460			5,975			4,040	- - -	20
(H) Lubbock Christian University	6,892			3,600			2,954		18
(H) McMurry University	6,648			<u> </u>			1,590	1,862	20
Memorial Hospital and Medical Ctr Sch of Med Techn					0	0		1,000	5
Methodist Hospital School of Medical Technology		1.000	E 740	0	4.044	4 605	1 500	1 504	10
(H) Midwestern State University		1,666	5,746		1,341	4,605	1,536	1,584 *	19
(H) Northwood University	9,105		<u> </u>				4,302		20
(H) Oblate School of Theology				3,515				4 700	
(H) Our Lady of the Lake University - San Antonio	8,160			5,734			2,024	1,732	18
(H) Paul Quinn College	4,000						2,975		20
Permian Basin Graduate Center@							1500		
(H) Prairie View A & M University		1,537	5,617	40.400	656	2,288	1,580	1,890	21
(H) Rice University	9,644			10,493		<u></u> _	2,960	2,500	19
(H) Saint Edwards University	8,902			5,666			3,920	*	21
(H) Saint Marys University	8,276			5,148			2,258	1,600	15
(H) Sam Houston State University		1,536	5,616		1,240	4,504	1,390	1,490	15
(H) Schreiner College	8,610			 			2,700	2,970	19
Southeastern Paralegal Institute@									
(H) Southern Methodist University	13,580		- 050	10,188			2,366	2,574	20
(H) Southwest Texas State University		1,578	5,658		1,130	4,288	2,093	1,358	15
(H) Southwestern Adventist College	6,984			ļi			1,386	2,080	21
(H) Southwestern Assemblies of God College	2,900						2,862	*	21
(H) Southwestern Baptist Theological Seminary**									
(H) Southwestern Christian College	4,386						1,228	1,566	19
(H) Southwestern University	11,000						1,930	2,326	21
(H) Stephen F Austin State University		1,515	5,595	<u> </u>	1,216	4,480	3,602	*	20
(H) Sul Ross State University		1,224	4,488		981	3,429	1,350	1,570	21
(H) Tarleton State University		1,184	4,448		894	3,341	1,492	1,292	15
(H) Texas A & I University		882	3,474		714	2,658	3,090	*	19
(H) Texas A & M International University		1,030	4,294		778	3,226		 	
(H) Texas A & M University		1,646	5,746		1,736	5,384	1,400	1,636	20
(H) Texas A & M University - Corpus Christi		1,186	4,450		892	3,340	1,520		ļ
(H) Texas 4 & M University - Galveston		1,351	5,551				1,676	1,702	21
Texas Baptist Institute and Seminary	780			780					
(H) Texas Chiropractic College@			ļ					ļ	
(H) Texas Christian University	8,970	 	ļ	5,754		ļ	1,810	1,400	V
(H) Texas College	4,020	<u> </u>	ļ	<u> </u>		ļ	900	1,530	
(H) Texas Lutheran College	7,460			<u> </u>		ļ	1,430	1,850	
(H) Texas Southern University		1,082	4,346		981	3,257	3,320	*	20
(H) Texas Tech University		1,550	5,630	į	1,682	4,946	2,231	1,457	20
(H) Texas Tech University Health Sciences Center		1,461	5,361	ļ	853	3,301			<u> </u>
(H) Texas Wesleyan University	6,150			6,150			1,150	1,930	
(H) Texas Woman's University		1,294	4,558		1,416	3,864	1,440	1,501	19
The Houston Galveston Psychoanalytic Institute	·			1,600				L	
(H) The University of Texas at Arlington		1,159	4,422		1,287	3,447	1,380		
(H) The University of Texas at Austin		1,691	5,771		2,051	5,171	1,640	1,768	20
(H) The University of Texas at Brownsville	i	1,240	4,524		1,113	3,561			



		Tuitio	on and re	quired fe	es				
	Undergr	aduate st			uate stud	lents			
		Pub			Pub				
State or other area and institution			Out	ĺ		Out		[[Meals
State of other area and institution		la.	out of-		la.	∽of~			}
	D	In-			ln-		_		per .
	Private	state	state	Private Dolla	state	state	Room	Board	week
Texas continued					118				
(H) The University of Texas at Dallas	+	1,450	5,530		1,846	4,966			
(H) The University of Texas at El Paso		1,480	5,560		1,252	4,516	1,750	1,200	19
(H) The University of Texas at San Antonio		2,298	6,378		2,230	4,390	2,502	1,545	15
(H) The University of Texas at Tyler		1,484	5,564		908	3,356	2,580	113.7	
(H) The University of Texas Health Science Center		1,640	7,760		1,337	6,233			
(H) The University of Texas Health Science San Antonio	- 	812	4,982		648	3,096			
(H) The University of Texas Medical Branch - Galveston		960	4,224		668	3,116	1,950		
(H) The University of Texas of the Permian Basin		1,462	5,542		1,234	4,498	1,350		
(H) The University of Texas Southwest Med Ctr-Dallas		1,439	6,335		1,110	4,782	1,000		
(H) The University of Texas - Pan American at Edinburg	+	1,410	5,490		894	3,342	1,320	650	V
(H) Trinity University	11,720		0,100	11,720		0,0,2	3,100	1,850	21
Union Baptist Bible College	520		-	11,720			0,100	1,050	
(H) University of Central Texas	3,040			2,550					
(H) University of Dallas	10,200			5,040			4,513	*	10
(H) University of Houston-Clear Lake	10,200	1,256	4,520	3,040	1,496	3,476	4,010		19
(H) University of Houston – Downtown		1,506	5,586		1,490	3,470			
(H) University of Houston – University Park					4 000	4 500	0046	0.400	
		1,302	4,566	 	1,896	4,566	2,340	2,160	20
(H) University of Houston – Victoria		1,296	4,560		1,134	3,438			
(H) University of Mary Hardin Baylor	5,250			3,474			1,250	1,680	19
(H) University of North Texas		1,273	4,537		1,221	3,669	1,840	1,738	20
(H) University of North Texas - Hith Sci Ctr at Ft Worth**									ļ
(H) University of Saint Thomas	8,042			5,330			1,970	1,590	10
(H) Wayland Baptist University	5,626			3,712			1,116	1,548	15
(H) West Texas State University		1,444	5,524	 	1,254	3,612	1,198	1,198	19
(H) Wiley College	3,946						1,218	1,454	19
Utah									
State average -	F 700	1.750	E 100	4.101	1.704	E 01 E	1 041	2016	01
Otate average -	5,738	1,759	5,190	4,191	1,704	5,015	1,241	2,016	21
(H) Brigham Young University	2,200			2,580			3,425	*	21
(H) ITT Technical Institute	7,250								
(H) Southern Utah Univer: ity		1,599	4,740		1,719	: 181	1,035	1,599	V
(H) University of Phoenix-Utah Campus	5,280			5,640					1
(H) University of Utah		2,298	6,795		1,868	5,462	1,337	2,310	21
(H) Utah State University		1,896	5,541	†	1,551	4,383	2,985	*	V
(H) Utah Valley State College		1,366	4,008	<u> </u>				 	├ <u>~</u>
(H) Weber State University		1,638	4,866		1,677	5,034	1,290	1,575	V
(H) Westminster College of Salt Lake City	8,220	1,000	1,000	4,352		0,007	1,300	2,580	
Vermont				ļ					
					·		T	1	
State average+-	12,819	4,470	9,820	9 446	3,942	8,773	2,483	2,208	19
(H) Bennington College	20,750			11,400			4,100		19
(H) Burlington College	7,500	1			[1		
(H) Castleton State College		3,738	7,890	1	2,718	5,832	2,548	2,092	21
(H) Champlain College	7,740		T	T			3,337	2,243	
(H) College of Saint Joseph	8,000			7,900			2,300	2,350	
(H) Goddard College	13,400	†		13,400	-		1,980	2,540	
(H) Green Mountain College	10,900	1					1,440	7	



	Undergra			quired fe	uate stud	ents			
	Undergra	Pub		Grade	Pub				
0	}	Pub	Out	}	Fub	Out			Meais
State or other area and institution		ln~	out of-		In-	-of-			per
	Private	state	state	Private	state	state	Room	Board	week
				Dolla					1000
Vermont - continued								_	
TOTAL STREET,									
(H) Johnson State College		3,753	7,905		2,780	5,894	2,548	2,092	21
(H) Lyndon State College		3,989	8,141		3,989	8,141	4,646	*	21
(H) Marlboro College	17,463			14,450			2,430	3,250	21
Medical Center Hospital Vermont School of Cytotech				1,500					
(H) Middlebury College	24,400								
(H) Norwich University	13,460	· .		9,020			5,270	*	19
(H) Saint Michaels College	12,430			4,050			3,355	2,245	
(H) School for International Training	11,071			13,850			1,850	2,414	+
(H) Southern Vermont College	8,590						2,190	2,214	
(H) Trinity College	10,945						2,946	2,124	·
(H) University of Vermont and State Agricultural Coll		6,400	15,344		6,282	15,226	2,868	1,508	V
(H) Vermont Law School**									
				ļ				ļ	
Virginia							<u></u>	ļ	
						. ———			ļ
State average+-	7,982	3,606	8,755	5,376	3,742	8,744	2,000	2,115	19
				<u> </u>			<u> </u>	<u> </u>	ļ —
American Military University@							ļ <u>.</u>		
Atlantic Baptist Bible College Inc	2,386						2,570	*	19
Atlantic University				1,980				*	ļ
(H) Averett College	9,710			1,845			3,900		19
(H) Bluefield College	6,500						1,500	2,600	+
(H) Bridgewater College	10,770	<u></u>					2,130		
(H) Christendom College	8,200	2.402	7.000	 			2,700	700	19
(H) Christopher Newport University		3,196	7,860		4 44 4	10.004	0.000	1 000	+
(H) Covege of William and Mary		4,414	12,604		4,414	12,604	2,208 1,750	1,980	
(H) Eastern Mennonite College and Seminary	9,100			9,120 6,192			1,750	1,030	
(H) Eastern Virginia Medical School	0.546		<u> </u>	0,192			1,820	2,410) 19
(H) Emory and Henry College	8,546				-		1,500		
(H) Ferrum College	8,800			ļ			1,500	2,500	
Fredericksburg Bible Institute**		0.000	10.056	 	3,888	10,056	3,150	1,690) 1!
(H) George Mason University	-	3,888	10,056	ļ	3,000	10,036	3,130	1,030	' '
Graham Bible College**	12,974		1	ļ			1,810	2,728	3 21
(H) Hampden-Sydney College				6,840			1,750		
(H) Hampton University	7,356		-	12,950			3,100		
(H) Hollins College	13,104	 	-	12,530	 -		3,100	2,200	1
(H) Institute of Textile Technology (H) James Madison University		3,798	7,650		2,952	8,064	2,406	1,994	1 20
(H) James Madison University (H) Liberty University	6,600		7,050	3,960	2,302	0,004	4,380		2
Life Bible College – East	2,660	 	 	- 0,300		ļ	2,240		19
(H) Longwood College	2,000	4,106	9,190		4,456	9,190		 	
(H) Lynchburg College	11,600	1	3,130	3,600	† 	3,130	2,900		
(H) Mary Baldwin College	10,654			6,615	ļ ———	l	2,851	4,195	
(H) Mary Washington College	10,004	3,066	7,136	· •	 	 	2,682		
(H) Marymount University	10,804	· 	7,100	6,120		1	5,126	-	2
(H) National Business College	3,811		ļ		1	 	1,875		- =
(H) Norfolk State University	0,011	2,710	5,990	t	3,070	6,850	+		2
Notre Dame Institute for Catechetics		,,,0	1-5,330	3,150	†	1	750		V
(H) Old Dominion University		3,098	7,586		2,972	7,454			
(H) Presbyterian School of Christian Education	-	20,030	1,500	5,000		1	1,300		
(H) Protestant Episcopal Theological Seminary in VA		ļ		5,100	·		1,300		



		Tuitio	n and re	quired fe	es				
	Undergra	aduate st	udents	Grad	uate stud	ents			
		Pub	lic		Pub	lic			l
State or other area and institution			Out			Out			Meals
		in	- of-		In-	-of-			per
	Private	state	state	Private	state	state	Room	Board	week
			State	Dolla					WEEK
Virginia continued					_				
(H) Radford University		2,924	6,684		3,070	5,632	2,256	1,854	19
(H) Randolph-Macon College	12,230		_				2,115	2,635	19
(H) Randolph-Macon Woman's College	13,320						5,780	*	19
(H) Regent University				5,733					
Richmond Virginia Seminary	2,000			2,000					
(H). Roanoke College	12,625						2,175	2,175	21
Rockingham Memorial Hospital School of Med Techn	550								
(H) Saint Pauls College	5,521						1,482	1,898	21
(H) Shenandoah University	9,800			10,500			4,400	*	V
Strayer College - Alexandria Campus	5,850			5,400					İ
(H) Strayer College - Arlington Campus	5,850			5,400					
Strayer College - Fredericksburg Campus	5,850			5,400					
Strayer College - Loudoun Campus	5,850			5,400	1				
Strayer College - Manassas Campus	5,850			5,400	İ			-	
Strayer College - Potomac Mills Campus	5,850			5,400			-		İ
(H) Sweet Briar College	13,890				 		2,165	3,590	20
Tabernacle Baptist Bible College and Theol Sem	1,105			1,105			1,200	- 5,555	
(H) Union Theological Seminary in Virginia	1,103			6,600	ļ		1,650	2,050	V
	13,540			13,640	i		1,360		19
(H) University of Richmond	1 13,340	2.000	6 926	13,040	ļ 		1,680		19
(H) University of Virginia—Clinch Valley College	 	2,988	6,826		4.050	12.254	1,694		
(H) University of Virginia – Main Campus	- -	4,350	12,254	<u></u>	4,350				
(H) Virginia Commonwealth University		3,747	10,305	0.000	4,273	10,231	2,562	1,560	20
Virginia Institute of Pastoral Care				3,960	 -		4 000	0.460	
(H) Virginia Intermont College	8,270						1,820	2,160	
(H) Virginia Military Institute	 -	4,940	10,780	 -			905	2,785	
(H) Virginia Polytechnic Institute and State Univ	<u> </u>	3,812	9,680	ļ	4,400	6,254	1,270	·	
Virginia Seminary and College	1,250		ļ	ļ. —	! +		1,000	1,000	-
(H) Virginia State University	<u> </u>	3,050	6,724	<u> </u>	3,322	7,540	2,650	1	
(H) Virginia Union University	7,061	ļ	ļ +	2,125	 		1,628	1,866	
(H) Virginia Wesleyan College	10,150	l	ļ <u>.</u>	1		! !	2,700		
(H) Washington and Lee University	13,235		ļ 			ļ	2,010	2,500	19
Washington				ļ				ļ	
State average + -	8,876	2.285	7,075	7,049	3.592	9,784	1,916	2,058	19
An An I I I I I I I I I I I I I I I I I			 	 	-j - -	 	į	 	-
(H) Antioch University - Seattle Branch	8,130	ļ .	ļ -	8,775			i. —- —-	ļ	ļ
(H) Bastyr College	7,489	ļ	ļ	6,936	ļ. -	ļ · · · -		·	
Cascade Bible College**		ļ	ļ	!	·	ļ		ļ	
(H) Central Washington University		1,971	6,948		3,138	9,537	1,653	2,020	1
(H) City University	6,400	! !		5,304	1.		ļ		J
(H) Cogswell College North	7,600	·	!		!				
(H) Cornish College of the Arts	9,300		1	:		:			
Deaconess Medical Center - Spokane Sch of Med Techn		i		250	1	i	1	.1	1
(H) Eastern Washington University	t · · · · · · · ·	2,091	7,068		3,258	9,657	1,662	2,121	1:
(H) Evergreen State College	<u> </u>	1,971	6,949		3.138	9,538	*	· •	V
Faith Evangelical Lutheran Seminary**			1 -,5	!	1		1	!	-
(H) Fuller Theological Seminary in Washington**		i		+	1			• •	-
(H) Golden Gate University – Seattle	•		i	6,146		<u>:</u>	1	-;	
(H) Gonzaga University	12,200	i	Ì	12,750	•	i	4,070	*	
TO COURCIA CHUVEIONV	: 12.200			12.730	, ,		- 4.U/L	. 1	· V



	Undoses	aduate st		equired fe	es uate stud	lents			
	Undergr	Pub		Gradi	uate stud Pub				
State or other area and institution		Pub	Out	}	Pub	Out			Meais
State or other area and institution		ln-	-of−		in-	out of-			per
	Private	state	state	Private	state	state	Room	Board	week
				Dolla					WEEK
Washington - continued		l							
(H) ITT Technical Institute - Seattle	7,535								
Laboratory of Pathology-Seattle Inc Medi Tech Prog@									
(H) Lutheran Bible Institute of Seattle	2,840						3,600	*	20
Northwest Baptist Seminary				5,130			1,350		
(H) Northwest College of Art	7,025								
(H) Northwest College of the Assemblies of God	6,647						3,250	*	20
(H) Northwest Institute of Acupuncture & Oriental Med				5,883	_				
(H) Pacific Lutheran University	12,672			7,542			2,352	2,100	20
(H) Puget Sound Christian College	4,680			<u> </u>			3,225	*	15
(H) Saint Martins College	10,740			6,444			1,930	2,930	19
Seattle Bible College	1,530						70		<u> </u>
(H) Seattle Pacific University	11,979			8,775			4,524	*	20
(H) Seattle University	12,150			8,575			3,550	1,390	V
(H) University of Puget Sound	15,220			15,220			2,380	1,920	21
(H) University of Washington		2,532	7,134		3,978	9,963	2,190	1,896	V
(H) University of Washington - Bothell Branch		2,530	7,132	<u> </u>	3,976	9,961			ļ
(H) University of Washington-Tacoma Branch		2,532	7,134		3,978	9,963			
(H) Walla Walla College	10,200			9,275			1,635	1,500	21
Washington Baptist College of Biblical Education**									
(H) Washington State University		2,53?	7,134	ļ	3,978	9,963	1,856	1,976	
(i+) Western Washington University		2,120	7,098	ļ	3,288	9,687	1,978	1,978	
(H) Whitman College	15,650			0.150			2,140	2,650	
(H) Whitworth College	11,965			3,150			2,080	2,220	20
141A Min-ini-							_	 -	ļ
West Virginia							-		
State average	8,045	1,809	4,359	5,427	1,964	5,388	1,610	1 970	10
State average ~	0,045	1,009	4,339	5,427	1,904	3,300	1,610	1,870	19
(H) Alderson Broaddus College	9,838			6,840			1,484	1,696	19
(H) Appalachian Bible College	3,920			0,040			1,100	1,600	
(H) Bethany College	13,942	<u> </u>	·····				1,846	2,872	1
Bluefield College of Evangelism	1,070			 			900	900	
(H) Bluefield State College	1,070	1,832	4,202	 		<u> </u>	300	300	13
(H) Concord College	 -	1,936	4,106	i —			1,454	1,714	10
(H) Davis and Elkins College	8,980	1,550	4,100	 		 	2,000	2,250	19 19
(H) Fairmont State College	0,300	1,800	4,238	 			1,400	1,640	
(H) Glenville State College		1,730	3,944	 			1,380	1,700	
(H) Marshall University		1,882	5,146		2,020	5,602	1,950	1,930	
(H) Ohio Valley College	5,860	1,002	3,140		2,020	3,002	1,360	1,820	
(H) Salem - Teikyo University	9,233	 		3,015		·	1,600	2,352	
(H) Shepherd College	0,200	2,040	4,670			 	1,790		· i — — — —
(H) The College of West Virginia	3,000	2,0,0	4,070				1,750	1,500	13
(H) The University of Charleston	9,250			6,750	- 	 	1,890	1,960	19
(H) West Liberty State College	- 0,200	1,800	3,870			 	1,250		
(H) West Virginia Graduate College		1	3,5.0	 	1,488	4,680	1,200	1,5 10	
(H) West Virginia Institute of Technology		2,018	4,490		2,211	5,114	1,890	1,680	15
(H) West Virginia State College		1,894	4,294			 	1,450	1	+-nv
(H) West Virginia University		2,026	5,870		2,136	6,156	2,198		
(H) West Virginia University at Parkersburg		936	3,120		2,100	0,100	2,130	1	† <u>'</u>
(H) West Virginia Wesleyan College	13,400	1 555	3,120	4,050			1,650	1,850	21
(H) Wheeling Jesuit College	10,000	<u> </u>		6,480			2,000		



Table 1.—Basic charges for full—time, full—year students at 4—year postsecondary institutions, by student level

and residence status, control of institution, state				equired fe					
	Undergra				uate stud	ents			
		Pub			Pub				
State or other area and institution			Out	i		Out			Meals
		In-	-of-		In-	-of-			per
	Private	state	state	Private	state	state	Room	Board	week
				Dolla	rs				
Wisconsin						_			
									-
State average+-	9,373	2,207	6,853	6,424	2,764	8,333	1,544	1,667	18
(1) At O III	7.004			-			1 100	2,280	10
(H) Alverno College	7,884 6,700						1,180	2,200	18
(H) Bellin College of Nursing	15,430		<u> </u>	15,430		_	1,700	1,820	20
(H) Beloit College	7,720			6,000			1,180	2,300	20
(H) Cardinal Stritch College	11,790			0,000	-		1,780	1,780	17
(H) Carroll College	12,400			 			1,780	2,055	''
(H) Carthage College Columbia College of Nursing	11,940			-			2,070	1,190	l v
	8,700		 		_		1,280	2,120	20
(H) Concordia University – Wisconsin				4 690			t	i	
(H) Edgewood College	8,000			4,680			1,560	2,040	20
Immanuel Lutheran College	2,220			0.050			1,200	800	21
(H) Keller Graduate School of Management Inc			 	8,650			4.075	0.005	-
(H) Lakeland College	9,145			3,780			1,675	2,025	2
(H) Lawrence University	16,341					_	1,575	1,980	20
(H) Maranatha Baptist Bible College Inc	4,730		 	3,410			2,700		2.
(H) Marian College of Fond Du Lac	8,650			2,450			1,600	2,030	14
(H) Marquette University	10,700		 -	6,570			4,660	*	14
Marshfield Clinic St Joseph Hospital Sch-Cytotechn**									ļ
(H) Medical College of Wisconsin				6,150					ļ
(H) Milwaukee Institute of Art Design	10,080			 					
(H) Milwaukee School of Engineering	10,800			10,260			1,980	1,200	V
(H) Mount Mary College	8,100			6,480			1,248	1,620	†
(H) Mount Senario Colleye	7,710		<u> </u>	<u> </u>			1,450	1,800	
(H) Nashotah House@		ļ	ļ				1,450	3,300	15
Northland Baptist Bible College**			ļ			ļ			ļ
(H) Northland College	9,800						1,560	2,190	 -
(H) Northwestern College	3,210						430	1,360	15
(H) Ripon College	14,340						1,670	2,140	20
(H) Sacred Heart School of Theology			L	6,500			1,880	2,820	19
Saint Josephs Hospital Medical Technology Program**									⊥
(H) Saint Norbert College	11,465						2,250	1,995	1.
(H) Silver Lake College	8,480			3,150			1,710	1,704	٧
St Lukes Hospital School of Clinical Pastoral Educ**					i				
St Martins College and Seminary@									1
(H) University of Wisconsin - Eau Claire		2,172	6,620		2,605	7,895	1,530	970	19
(H) University of Wisconsin - Green Bay		2,104	6,552		2,637	7,927	1,584	1,800	
(H) University of Wisconsin - La Crosse		2,217	6,665		2,659	7,949	1,280	990	1:
(H) University of Wisconsin-Madison		2,540	8,403		3,530	10,666	1,960		V
(H) University of Wisconsin - Milwaukee		2,548	1		3,529	10,599		952	V
(H) University of Wisconsin-Oshkosh		2,037		+	2,570	7,860	†		+
(H) University of Wisconsin - Parkside		2,113		·	2,568	7,858	-	·	
		2,207	1		2,711	8,001	1,200		
(H) University of Wisconsin – Platteville			T	- +	2,608	7,898		1	
(H) University of Wisconsin – Platteville (H) University of Wisconsin – River Falls		2.145	1 0.09				, .,	, .,	
(H) University of Wisconsin - River Falls		2,145 2,218							V
(H) University of Wisconsin-River Falls (H) University of Wisconsin-Stevens Point		2,218	6,666		2,681	7,971	1,620	1,338	
(H) University of Wisconsin-River Falls (H) University of Wisconsin-Stevens Point (H) University of Wisconsin-Stout		2,218 2,175	6,666 6,623	.	2,681 2,625	7,971 7,915	1,620 1,364	1,338 1,180	1
(H) University of Wisconsin-River Falls (H) University of Wisconsin-Stevens Point (H) University of Wisconsin-Stout (H) University of Wisconsin-Superior		2,218 2,175 2,036	6,666 6,623 6,484		2,681 2,625 2,568	7,971 7,915 7,859	1,620 1,364 1,408	1,338 1,180 1,246	1:
 (H) University of Wisconsin – River Falls (H) University of Wisconsin – Stevens Point (H) University of Wisconsin – Stout (H) University of Wisconsin – Superior (H) University of Wisconsin – Whitewater 	9 770	2,218 2,175 2,036 2,178	6,666 6,623 6,484		2,681 2,625	7,971 7,915	1,620 1,364 1,408 1,420	1,338 1,180 1,246 1,006	1 1 V
(H) University of Wisconsin-River Falls (H) University of Wisconsin-Stevens Point (H) University of Wisconsin-Stout (H) University of Wisconsin-Superior	8,770 8,600	2,218 2,175 2,036 2,178	6,666 6,623 6,484		2,681 2,625 2,568	7,971 7,915 7,859	1,620 1,364 1,408	1,338 1,180 1,246 1,006 1,920	1 1 V



and residence status, control of mathation, state	United a			equired for		year 133	J-94-	Contin	ueu
	11-4					1 4			
	nugetå	aduate s		Grad	uate stud				
	1	Put	ī		Put				}
State or other area and institution			Out			Out			Meals
		In-	-of-		ln-	-of-			per
	Private	state	state	Private		state	Room	Board	week
				Dolla	ars				
Wisconsin - continued				ļ					ļ <u>-</u>
(H) Wisconsin School of Professional Psychology**									
		ļ		ļ — — —					
Wyoming			<u>'</u>						
				ļ					
(H) University of Wyoming		1,648	5,182	ļ	1,994	5,528	1,422	1,921	21
		ļ		<u> </u>	_				
					<u> </u>				
United States Service Schools			İ	ļ					ļ
	_	<u> </u>			-	_			
(H) Air Force Institute of Technology		 		ļ	0	0			ļ <u>-</u>
(H) Naval Postgraduate School				 	0	0			
(H) Uniformed Services University of the Health Sci		 	ļ		0	0		<u> </u>	
(H) United States Air Force Academy		0	0	ļ	_		0	0	21
(H) United States Army Command & General Staff College			ļ		0	0		ļ	
(H) United States Coast Guard Academy		0	0						
(H) United States Merchant Marine Academy	 .	1,750	1,750	1			0	0	
(H) United States Military Academy		0	0	!			0	0	
(H) United States Naval Academy		0	0		ļ		0	0	21
			_		ļ			ļ . <u></u>	<u> </u>
,								İ	
Outlying Areas		ļ	l						
		<u> </u>		<u> </u>	ļ				
American Samoa(#)		 							
	_	ļ	ļ			<u> </u>			
	 -	ļ		-	ļ				
Federated States of Micronesia(#)	-	ļ <u>.</u>			 			į	
				ļ	ļ				ļ
			-	<u> </u>	<u> </u>				
Guam					<u> </u>			ļ	
(1) 11: 1/ (2)		<u></u>							
(H) University of Guam		1,575	3,315		1,707	3,003	3,286		
		<u> </u>	ļ						
\$4. T. 11 1.T J. / (6)		ļ. 		ļ					
Marshall Islands(#)		1	 		 				
		 		 	 		ļ <u>-</u>		
AL AL AL ARTHUR		ļ	 		 -				ļ
Northern Mariana Islands(#)	_	-	 		ļ <u>-</u>				
		 -	ļ <u> </u>	 -	ļ				ļ
D 1 ///		· 	ļ 	ļ		ļ		ļ	
Palua(#)			 	<u> </u>	 	ļ		<u> </u>	
		 		ļ	ļ	<u> </u>		ļ	
		·	ļ. ———-	ļ	 			<u> </u>	
		 	ļ	 	ļ -			ļ	<u></u>
		 	ļ	 		ļ	ļ	 -	
				 	 -	ļ	ļ		ļ
			 	ļ	 -	<u> </u>	ļ	ļ	
			ļ		ļ				
	ļ .		<u> </u>	 		<u> </u>		L	ļ
The second secon		i			ļ. .	ļ	ļ		
				<u> </u>				ļ	
	<u> </u>	1.	i	L	1	l	l	1	L



		Tuitio	n and re	quired fe	es				
	Undergr	aduate st	udents	Grad	uate stud	ents			
		Pub	lic		Pub	lic			
State or othe, area and institution			Out			Out			Meals
		In-	-of-		ln-	-of-			per
	Private	state	state	Private	state	state	Room	Board	week
				Dolla	ars				
Puerto Rico									
Area average+-	2,703	1,381	2,144	3,838	2,072	3,239	834	1,571	18
									<u> </u>
(H) American University of Puerto Rico - Bayamon	1,150								
American University of Puerto Rico-Manati	1,150								
(H) Atlantic College	3,315								
(H) Bayamon Central University	2,814	<u> </u>		2,992					
(H) Caribbean Center for Advanced Studies**									
(H) Caribbean University - Bayamon	2,500			2,740					
(H) Caribbean University - Carolina	2,500								
(H) Caribbean University-Ponce	2,500								
(H) Caribbean University-Vega Baja	2,500								
(H) Center for Advanced Studies on PR & the Caribbean				1,990					
Centro Caribeno de Estudios Postgrad - San Juan				2,018		_			T
(H) Colegio Biblico Pentecostal de Puerto Rico**	-					_			
Colegio Universitario Bautista de Puerto Rico	1,130						1,350	*	14
(H) Columbia College - Caguas	2,880								
(H) Conservatory of Music of Puerto Rico	2,000	580	580	 -					
(H) Electronic Data Processing College of PR Inc	2,799	300		3,939	 		<u> </u>	 	-
(H) Escuela De Artes Plasticas ICPR	2,755	1,526	1,526	0,000					
		1,020	1,020		-				·
Evangelical Seminary of Puerto Rico**	2,836			 	 		 		
(H) Inter American Univ of Puerto Rico - Aguadilla	2,836			 	 				+ $-$
(H) Inter American Univ of Puerto Rico - Arecibo	2,700						 -	 	+
(H) Inter American Univ of Puerto Rico – Barranquitas				 	 				
(H) Inter American Univ of Puerto Rico – Bayamon	2,700	+		-	 			 	
(H) Inter American Univ of Puerto Rico – Fajardo	3,300				-		<u> </u>	<u> </u>	
(H) Inter American Univ of Puerto Rico-Guayama	3,000			2,790	<u> </u>			-	 -
(H) Inter American Univ of Puerto Rico – Metro	2,700		-	2,790			 -	-	
(H) Inter American Univ of Puerto Rico-Ponce	2,836		ļ	0.050	<u> </u>		700	4.000	4.
(H) Inter American Univ of Puerto Rico - San German	2,836	 	<u> </u>	2.656	·	 	760	1,300	15
(H) Ponce School of Medicine		ļ	ļ	16,998	ļ		 	-	 -
(H) Pontifical Catholic Univ of Puerto Rico-Arecibo	2,640		ļ <u>.</u>				ļ. <u> </u>	├ ─-—	
(H) Pontifical Catholic Univ of Puerto Rico-Guayama	2,945	7							<u> </u>
(H) Pontifical Catholic Univ of Puerto Rico-Mayaguez	2,713	+			ļ	ļ			
(H) Pontifical Catholic Univ of Puerto Rico-Ponce	3,129	ļ		2,396		ļ	765	1,912	2
Seminario Evangelico de Puerto Rico		ļ		4,052		 	1,080	ļ	
(H) Universidad Adventista de las Antillas	2,850	+			<u> </u>		650	1,500	2
(H) Universidad Central del Caribe	2,700	+	ļ	1,934	i – – –		<u> </u>		1
(H) Universidad del Turabo	3,220	<u> </u>		3,100		ļ			<u> </u>
(H) Universidad Metropolitana	3,220	<u> </u>		3,100	<u> </u>				
(H) Universidad Politecnica de Puerto Rico	3,450	<u> </u>		4,300	<u> </u>				
University of Phoenix - Puerto Rico Campus@		ļ		<u> </u>			ļ	<u> </u>	
(H) University of Puerto Rico-Arecibo Campus		1,302	2,752	·	· 			;	<u> </u>
(H) University of Puerto Rico-Bayamon Tech Univ Col		1,569	2,900		.		ļ		
(H) University of Puerto Rico-Cayey University College		1,335	2,400						
(H) University of Puerto Rico-Humacao University Col		1,494	2,874		1				
(H) University of Puerto Rico-Mayaguez		1,600	4,000		2,077	5,577	.1	.1	i.
(H) University of Puerto Rico-Medical Sciences Campus		1,416			1,866	1,866		1	
(H) University of Puerto Rico-Ponce Technical Univ Col		1,494			1		T	T	!
(H) University of Puerto Rico - Rio Piedras Campus		1,494			2,274	2,274	550		
	3,245	7	i	2,570		1	1,200		
(H) University of Sacred Heart	3,245		 -	2,570	/ 		1,200	' 	



and residence states, control of institution, state	Of Other a	rea, and	montu	don. Ac	ducino	Cai 100	0 34	COTTAIN	
		Tuitio	on and re	equired fe	es				
	Undergr	aduate st	tudents	Grad	uate stud	lents			
		Pub	lic		Pub	lic			
State or other area and institution			Out			Out			Meals
	ļ	in-	-of-		In-	-oi-			per
	Private	state	state	Private	state	state	Room	Board	week
	T			Dolli	ars				
Vîrgin Islands									
Area average –		1,500	4,500		2,160	4,320	1,300	3,000	21
(H) University of the Virgin Islands	_	1,500	4,500		2,160	4,320	1,300	3,000	21
(H) University of the Virgin Islands - Kingshill		1,500	4,500		2,160	4,320	1,500	0,000	

Note: Data are not present in every column for responding institutions because the item was not applicable or the data were not reported.

- (H) Higher education institution, that is, accredited at the college level by an agency recognized by the Secretary, U.S. Department of Education.
- * Indicates that there is a combined charge for room and board. The combined charge is listed in the Room column, but is not part of the state average calculations.
- ** Nonrespondent Institution did not provide information on basic student charges.
- \$\$ Indicates that the tuition and required fees amount also includes room and board charges.
- V Indicates that the number of meals per week varies by meal plan.
- (#) No 4-year postsecondary institutions were identified in this state or area.
- @ Indicates that the school has no full-time students, thus tuition charges will be blank.
- + Indicates that the state average is the average of respondent institutions only. It will differ from the state average for all institutions to the degree that respondents are not representative of nonrespondents.

SOURCE: U.S. Department of Education, National Center for Education Statistics, Integrated Postsecondary Education Data System (IPEDS), "Institutional Characteristics" survey, 1993–94.



2-year institutions



	Tuition au	nd require					
•	-	Pub			,	Meals	
		ln-	Out-of-	_		per	
State or other area, and institution	Private	state	state -Dollars	Room	Board	week	
Alabama			-conars				
111 one with the							
State average+-	4,126	1,072	1,756	771	1,229	17	
H) Alabama Aviation and Technical College		981	1,650	855			
H) Alabama Southern Community College		1,116	1,784				
H) Atmore State Technical College		933	1,563				
H) Bessemer State Technical College		981	1,717				
H) Bevill State Community College – Brewer Campus		1,050	1,838				
H) Bevill State Community College – Walker Campus		1,050	1,838				
Birmingham College of Court Reporting**							
H) Bishop State Community College		1,026	1,694				
H) C A Fredd State Technical College		1,314	2,124				
H) Central Alabama Community College		1,161	1,854				
H) Chattahoochee Valley Community College		1,116	1,953				
H) Chauncey Sparks State Technical College		1,672	2,926				
H) Concordia College	4,506			1,200	1,400	21	
Coosa Valley Medical Center School of Nursing	2,880						
DCH Regional Medical Center School of Rad Techn		500	500				
H) Douglas MacArthur Technical College		900	1,575				
H) Draughons Junior College	4,525						
H) Enterprise State Junior College		1,215	1,958				
H) Faulkner University - Birmingham	5,400						
H) Faulkner University - Florence	5,400						
H) Faulkner University – Huntsville	5,400						
H) Faulkner University – Mobile	5,400						
H) Gadsden State Community College		1,293	2,085	2,250	¢	15	
H) George C Wallace State Community Coll - Hanceville		999	1,674	1,050			
H) George C Wallace State Community College - Dothan		981	1,575				
H) George C Wallace State Community College-Selma		1,200	2,100				
H) Harry M Ayers State Technical College		909	1,590				
Herzing Institutes of Alabama	4,680						
Huntsville Business Institute - School of Crt Rptg	4,960						
Huntsville Hospital School of Radiologic Techn	500						
H) J F Drake State Technical College		792	1,332				
J F Ingram State Technical College		1,248	1,248				
H) James H Faulkner State Community College		1,125	1,867	900	1,275	15	
H) Jefferson Davis Community College - Brewton Campus		933	1,563				
H) Jefferson State Community College		1,215	1,935				
H) John C Calhoun State Community College		1,248	2,004	500	·	 	
H) John M Patterson State Technical College		1,125	1,867			 	
H) Lawson State Community College		999	1,584			-	
H) Lurleen B Wallace State Junior College		1,026	1,795			 	
H) Marion Military Institute	5,686	1,020	1,100	3,790	*	2	
Montgomery Regional Medical Center Rad Tech Prog	2,000			5,130		-	
H) Northeast Alabama State Community College		792	1,278			{- -	
H) Northwest Alabama Community College		1,116	1,785	525	··	i	
Opelika State Technical College					<u></u>	 	
Phillips Junior College	A 47E	1,116	1,784				
H) Phillips Junior College - Birmingham	4,475					ļ	
	3,940			·			
(H) Phillips Juníor College – Huntsville (H) Prince Institute of Professional Studies Inc	3,555					 -	
(n) Finice institute of Floressional Studies inc	3,960					1	



	Tuition a	nd require Pub				Meals
		ln-	Out-of-			per
State or other area, and institution	Private	state	state	Room	Board	week
Alabama continued			−Dollars− − 			
Alabana - Commude						
H) Shelton State Community College		1,095	1,916			
H) Shoals Community College		1,116	1,785			
H) Snead State Community College		1,035	1,710	600	1,043	15
Southeast College of Technology	6,300					
H) Southern Union State Junior College		1,116	1,809	750	1,200	15
Southern Vocational College	2,700					
H) Trenholm State Technical College		1,197	2,061			
H) Walker College	2,136			760	1,228	14
Alaska				~		
	7.00	1.000	0.704	0.600		
State average+-	7,102	1,268	3,764	2,688		
Alaska Baptist Native School of Theology**						
H) Alaska Junior College	12,703					
Far North Bible College	1,500			3,825		
(H) Prince William Sound Community College		1,268	3,764	1,550		
Arizona						
State average+-	6,649	1,735	3,627	1,250	1,578	17
ABC Technical and Trade Schools	6,360					
Academy Business College	5,001					
American Institute	5,175					
Apollo College**						
Apollo College - Phoenix Inc**						
Apollo College – Tri City Inc**						
Apollo College - Westridge Inc**						
Arizona Institute of Business and Tech-Phoenix**						
Arizona Institute of Business and Tech-Phoenix**						
Arizona Institute of Business and Tech-Mesa**						
(H) Arizona Western College	,	780	5,100	1,000	1,670	18
Aztech College Tempe	9,550					
Aztech College – Mesa	9,550					
(H) Central Arizona College		510	3,918	1,020	1,760	19
(H) Chandler/Gilbert Community College***		2,842				
Chaparral Career College	4,500					
(H) Cochise College		620	3,668	1,070	1,880	19
Coconino County Community College		600				
Cook College and Theological School	3,750		1	2,200		1
Denver Business College	7,758				1	
(H) Eastern Arizona College		668	3,920	900	1,848	V
Estrella Mountain Community College***		2,842		T	1	1
(H) Gateway Community College***		2,842		T		1
(H) Glendale Community College***		2,842		1	1	1
High - Tech Institute	11,300					
(H) ITT Technical Institute – Tucson	7,040					1
(H) ITT Technical Institute - Tucson (H) ITT Technical Institute - Phoenix	8,016	 	 			1
	5,935		-	 		
Lamson Business College Lamson Junior College - Phoenix	4,104				İ	



	Tuition a	nd require				
		Pub		Ì	Ì	Meals
		in-	Out-of-	_		per
State or other area, and institution	Private	state	state	Room	Board	week
Arizona - continued			-Dollars			
All ZOHA - COMMINDED						
Lamson Junior College-Mesa	4,464					
H) Mesa Community College***		2,842	3,7,8			
Metropolitan College of Court Reporting	3,600					
(H) Mohave Community College		520	3,450			
(H) National Education Center-AZ Automotive Institute	7.800					
(H) Navajo Community College		620	620	1,120	1,620	19
H) Northland Pioneer College		600	2,000	1,400	840	8
H) Paradise Valley Community College***		2,842	3,778			_
Paralegal Institute@						
H) Phoenix College***		2,842	3,778			
H) Pima Community College		700	3,576			
Pima Medical Institute—Tucson	4,886					
Pima Medical Institute - Tempe	5,214					
Refrigeration School	6,350					
Rice Aviation – A Division of A & J Enterprises**	0,000					
		2,842	3,778			
(H) Rio Salado Community College***		2,042	3,776			
Ron Keyes School of Art**		0.040	0.770			
(H) Scottsdale Community College***	10 100	2,842	3,778			
Scottsdale Culinary Institute	13,460					
(H) South Mountain Community College***		2,842	3,778			
The Art Center	5,000					
Tohano O'Odham – Skill Center**					<u> </u>	
Universal Technical Institute Inc	6,475					
(H) Yavapai College		666	5,116	1,290	1,430	21
Arkansas						
Olds	4.800	909	1,264	1,275	1,650	20
State average+-	4,893	909	1,204	1,275	1,030	
(H) Arkansas State University - Beebe Newport		1,080	1,824	1,799	*	20
Baptist Schools of Nursing and Allied Health	3,500					
Black River Technicai College		792	1,920			
(H) Capital City Junior College of Business	5,926					
Carti School of Radiation Therapy Technology**						
Central Flying Services Inc	25,000					
Cossatot Technical College		640	640			
Crowleys Ridge College	3,870			750	1,650	21
Delta Technical Institute		750	750			
(H) East Arkansas Community College***		1,020	1,275			<u> </u>
Foothills Technical Institute	· -	672	672		 	
Forest Echoes Vocational Technical School		600	600		 	
						
(H) Garland County Community College***		1,008	1,920		ļ	ļ
Gateway Technical College		792	792		ļ	
Jefferson Regional Medical Center - Sch of Rad Techn	1,800					 -
Jefferson School of Nursing	1,200		ļ		ļ	ļ
Mid-South Community College***		864	1,068			
(H) Mississippi County Community College***		984	1,944		 	ļ
Morris - Booker Memorial College**	·		<u> </u>		ļ	
(H) National Education Center - AR Coll of Tech Campus	6,335		<u> </u>		ļ	<u> </u>
(H) North Arkansas Community Technical College***		1,008	1,920		L	<u> </u>
(H) Northwest Arkansas Community College***	1	1,440	1,680	ļ	I	



residence status, control of institution, state or other			year 199	3-94	continued	
	Tuition a	nd require				
		Pub				Meals
Chata as ather area and ignitive	Private	In- state	Out~of~	Room	Doord	per week
State or other area, and institution	Filvate	State	-Dollars	noom	Board	MARK
Arkansas – continued			-Donais	·		
Arkanoas - Commueu					_	
Ouachita Technical College		1,027	1,027			
Petit Jean Technical College		792	792	-		-
(H) Phillips County Community College***		1,008	1,920			
Pines Technical College		1,140	1,140			
Pulaski Technical College		855	855			
Rice Belt Vocational Technical School		720	720		_	
(H) Rich Mountain Community College***		840	1,044			
Saint Edward Mercy Medical Center Sch of Rad Techn	1,100					
Saint Vincent Infirmary School of Radiology	2,400					
(H) Shorter College	2,100			1,150	*	19
(H) South Arkansas Community College***		888	1,248			
(H) Southern Arkansas University Tech		917	1,325	1,800		
Sparks Regional Medical Center Sch of Radiography	596				·	
(H) Westark Community College***		1,076	1,988			
<u> </u>						
California						
State average+~	5,276	398	3,075	1,669	1,520	17
Academy of Court Reporting Inc	2,700					
Acupressure Institute@						
Alexander Educational Center Teacher Training Prog**						
Alexander Training Institute of Los Angeles	16,500					
(H) Allan Hancock College		338	2,834			
(H) American Academy of Dramatic Arts - West	7,800					
(H) American River College		390	3,810			
(H) Antelope Valley College**						_
Arabic and Islamic University	6,580					
(H) Bakersfield College		312	3,350	3,102	*	12
(H) Barstow College		312	4,134			
(H) Brooks College	6,580			4,280	*	19
Bryan College of Court Reporting	3,840					
(H) Butte College		360	3,800			
(H) Cabrillo College		408	2,952			
(H) California Academy of Merchandising Art and Design	6,695					
California Art Institute	1,200					
California School of Court Reporting	4,080					
California Technical University**						
(H) Canada College		332	2,732			
Cancer Foundation Schools of Technology	700					
(H) Central California Commercial College**					_	
Century Business College**			! -			
Century Schools	7,173					
(H) Cerritos College		240	2,616			
(H) Cerro Coso Community College		312	2,760			
(H) Chabot College		405	3,240			
(H) Chaffey Community College		324	2,547			
Childrens Hospital School of Xray Technology	800	·				
(H) Citrus College		392	2,192			
(H) City College of San Francisco**						
Cladic Seminary	0			0		



	Tuition ar	nd require	d fees			continu
		Pub	lic			Meals
		ln-	Out-of-	į	٠.	per
State or other area, and institution	Private	state	state	Room	Board	week
			-Dollars			
California - continued						
Clark Business College	3,900					
H) Coastline Community College**						
H) College of Alameda		312	2,664			~
College of Buddhist Studies@						
College of Instrument Technology	8,000					
H) College of Marin		410	3,500			
H) College of Oceaneering	8,230					
H) College of San Mateo		417	3,807	- i		
H) College of the Canyons		377	3,137			
H) College of the Desert		156	1,272			
H) College of the Redwoods		280	3,556	2,052	2,141	19
H) College of the Sequoias		410	3,500			
H) College of the Siskiyous		422	3,542	1,400	2,260	19
H) Columbia College - Columbia		342	3,150	2,400		
H) Compton Community College**				~_ -		
Concorde Career Institute - Anaheim	5,350					
Concorde Career Institute - North Hollywood	10,650					
Conservatory of Dance	240	~ ~~~~~		~~~~		
H) Contra Costa College	240	312	3,040			
Copper Mountain Campus		312	2,544			
H) Cosumnes River College		312	3,048			
Court Reporter Training Center	4,800		3,040			
H) Crafton Hills College	4,800	420	3,480			
(H) Cuesta College		382	2,878			<u> </u>
(H) Cuyamaca College**		302	2,018	~~~~~		
(H) Cypress College		415	3,445			
(H) D-Q University	3,800	410	3,445	2,612	1,740	21
Daniel Freeman Hospital School of Radiologic Techn	500			2,012	1,740	<u></u>
(H) De Anza College**	300				~	
(H) Diablo Valley College		323	3,515			
(H) Don Bosco Technical Institute	4,510	323	3,313			ļ
<u> </u>	4,510	300	2.000			·
(H) East Los Angeles College (H) Educational Cultural Complex**		300	3,960			
			0.504			
(H) El Camino College	7.005	312	3,504			<u> </u>
Empire College School of Business	7,365					ļ
Eric Morris Actors Workshop	2,400					
Ernest Holmes College - Huntington Beach**						
Estelle Harman Actors Workshop	3,885					
(H) Evergreen Valley College**			ļ	<u> </u>		
(H) Fashion Institute of Design and Merch-Costa Mesa	10,765			ļ	ļ	ļ
(H) Fashion Institute of Design and Merch-Los Angeles	10,765		ļ			
(H) Fashion Institute of Design and Merch – San Diego	10,765					
(H) Fashion Institute of Design and Merch - San Fran	10,765		<u> </u>	<u> </u>		
(H) Feather River Community College District		351	3,351	 		
(H) Foothill College**						
Foundation College**			L		ļ	
(H) Fresno City College		384	3,548			
(H) Fullerton College		402	3,420			ļ
(II) Carillan Callanatt	1 1		i	1	į.	í
(H) Gavilan College** (H) Glendale Community College		356	3,020			

	LUITION 8	nd require		Į		Masts
	-	Pub				Meals
Out of the state of	D-14	In-	Out-of-	D	Dd	per
State or other area, and institution	Private	state	state _Dollars~~	Room	Board	week
California apprinted			-Dollars			
California ~ continued						
H) Grossmont College**						
Harbor – UCLA Medical Center		0	0			
H) Hartnell College		390	3,180			
H) Heald Business College-Oakland**						
H) Heald Business College-Stockton**						
H) Heald Business College-Hayward**						
H) Heald Business College-Sacramento**						
H) Heald Business College-San Francisco**						
H) Heald Business College-Walnut Creek**						
H) Heald College**						
H) Heald Institute of Technology-Martinez	5,850					
H) Heald Institute of Technology-Sacramento	7,800					
H) Heald Institute of Technology-San Jose**						
Hollywood Art Center School	1,950					
H) Humphreys College - Sacramento	4,704			4,660	*	٧
Huntington Memorial Hospital School of Xray Techn	0					
(H) Imperial Valley College		390	3,450			
Institute of Computer Technology**						
Institute of Psycho-Structural Balancing	960					
Interlanguage Service System USA Inc@						
(H) Irvine Valley College**						
(H) ITT Technical Institute - Sacramento	6,675					
(H) ITT Technical Institute - San Diego**						
(H) ITT Technical Institute - Van Nuys	8,898					
(H) ITT Technical Institute - Carson	7,835					
(H) ITT Technical Institute - San Bernandino**						
Jobs for Progress Inc Ser**						
(H) Kelsey-Jenney Business College-A-San Diego**						
(H) Kelsey-Jenney Business College-San Diego	8,088					
(H) Kings River Community Col:≥ge		410	3,800	1,200	850	14
(H) Lake Tahoe Community College	i	444	4,179			
(H) Laney College		312	2,664			
(H) Las Positas College		405	3,690			
(H) Lassen College		319	3,007	3,586	*	1
Lee Strasberg Theatre Institute**						
(H) Long Beach City College	 	· 312	2,376			
(H) Los Angeles City College		300	3,960			
Los Angeles County Medical Center School of Nrsg		1,200	1,200	1,365	1,946	2
Los Angeles Culinary Institute Inc**						
(H) Los Angeles Harbor College		300	3,960			Ť – –
(H) Los Angeles Mission College		300	3,960			1
(H) Los Angeles Pierce College		300	3,960	İ	<u> </u>	1
(H) Los Angeles Southwest College		300	3,960			
(H) Los Angeles Trade Technical College		300	3,960		1	†
(H) Los Angeles Valley College		300	3,960		† -	
(H) Los Medanos College	· · · · · · · · · · · · · · · · · · ·	392	3,812	t	† -	<u> </u>
Lutheran Bible Institute in California	1,800		0,012	2,450	t	
M T I Western Business College**	1,000			2,700		
(H) Marymount College	11,554		 	5,800		1
(U) Mandaging Callage	11,054	334	3,360	1 3,000		<u> </u>
(H) Merced College		332		∤ , - •		



	Tuition a	nd require				Monte
		Pub				Meals
Ohaha an allow and a malandian	D-:4-	In-	Out-of-	D	D1	per
State or other area, and institution	Private	state	state -Dollars	Room	Board	week
California ~ continued			-Duitais]
Outroina Contract						
Merit College	5,850		1			
H) Merritt College		312	2,664			
Mike Russ Schools**						
H) Mira Costa College		345	2,793			
H) Mission College**						
H) Modesto Junior College		342	2,982	_		
H) Monterey Peninsula College		410	1,630			
Monïessori Teacher Education Center - San Fran Bay	2,250					
Montessori Training Center of San Diego	2,865					
H) Moorpark College		390	2,972			
H) Mount San Jacinto College**						ļ
H) Mt San Antonio College**						
MTI College	6,600					
Nakumura Institute of Oriental Medicine	300					
H) Napa Valley College		312	2,976			
National Education Center - National Inst of Techn	7,315		_			
National Education Center - Sawyer Campus	7,202					
National Education Center-Skadron College of Bus	5,154					
New Life Bible College	925		!			<u> </u>
Nova Institute of Health Technology**						
Oakland College of Court Reporting**						
(H) Ohlone College**						
(H) Orange Coast College**]	_		
(H) Oxnard College		156	2,952			
H) Palo Verde College**						
H) Palomar College**						
H) Pasadena City College**						
(H) Phillips College Inland Empire Campus**						
(H) Phillips Junior College	6,075					
Phillips Junior College of Clovis	5,577				ļ	L
(H) Phillips Junior College-Condie Campus	5,250					
H) Phillips Junior College – Los Angeles South	7,200					
(H) Porterville College		332	2,780			ļ
Primal Training Center	6,500					ļ <u> </u>
(H) Queen of the Holy Rosary College	2,500					ļ. <u></u>
(H) Rancho Santiago College		375	2,895			<u> </u>
Rawhide Vocational College	2,400			1,300	*	21
(H) Rio Hondo College		312	1,714		<u> </u>	
(H) Riverside Community College		_319	2,767			ļ
Roston Institute Inc	6,000					
(H) Sacramento City College		390	3,810			ļ
H) Saddleback College**					ļ. <u></u>	<u> </u>
Saint Johns Hospital School of Radiologic Techn	0				<u> </u>	ļ
H) San Bernardino County Medical Center**						
H) San Bernardino Valle College**					ļ	
(H) San Diego City Colles 3		312	2,520		L	.L
San Diego Golf Academy	6,900				1	ļ
(H) San Diego Mesa College		312	2,520		ļ	
H) San Diego Miramar College		312	2,520			
H) San Francisco College of Mo. uary Science**					ļ	<u></u>
H) San Joaquin Delta College		364	3,444			1



	luition ar	nd require				14
	-	Pub	Out-of-			Meals per
State or ather area, and institution	Private	In- state	state	Room	Board	week
State or other area, and institution			-Dollars			WOOK
California ~ continued	1			1		
			_			
San Joaquin General Hospital School of Rad Techn		400	3,600			
San Joaquin Valley College Visalia	6,500					
San Joaquin Valley College – Bakersfield	6,500					
H) San Jose City College .		332	2,972			<u>-</u>
H) Santa Barbara City College		332	2,540			
H) Santa Monica College		430	3,940			
H) Santa Rosa Junior College		328	3,136	1,600		
School of Healing Arts	5,200					
H) Shasta College		266	2,594	1,953	200	V
Sierra Academy of Aeronautics Technical Institute	13,728				_	
H) Sierra College		327	3,063	3,934	*	15
Sierra Valley Business College	4,575					
Skills and Business Education Center		200	200			
H) Skyline College**			0.000			
" Solano County Community College District	1000	326	3,062			
South Coast College of Court Reporting	4,200					
Southern California College of Business and Law**	0.150					
Southern California College of Court Reporting Southern California School of Evangelism	3,150 580			2,200		
	360	425	3,335			
Southwestern College Sutter Community Hospitals School of Rad Techn	600	420	0,000			
H) Taft College		455	3,515	800	1,500	13
The Salvation Army School for Officers' Training	1,800		5,0.0	1,600	*	21
Theatre of Arts**	.,,,,,					
H) Ventura College		470	3,530			
Veterans Administration Med Ctr-Sch of Rad Tech		0	0			
H) Victor Valley College**						
H) Vista College		312	2,664			
Watterson Coliege Pacific	8,720					
H) West Hills Community College		390	3,480			
H) West Los Angeles College		300	3,960			
H) West Valley College**						
Western Institute for Traditional Studies		4,900	4,900			
H) Yuba College**						İ
0-1(
Colorado						
State average+-	6.579	1,354	4,443	1,290	2,137	18
(H) Aims Community College***		1,440	4,392			
American Diesel and Automotive College Ltd	7,730	- 			i	1
H) Arapahoe Community College		1,303	5.023			
H) Bel-Rea Institute of Animal Technology	4,750					<u> </u>
H) Blair Junior College	5,700			[
(H) Colorado Institute of Art	8,425					
(H) Colorado Mountain College***		1,870	5,425	3,600	*	1
(H) Colorado Northwestern Community College***		1,136	3,426	1,200	2,080	19
Colorado School of Tracitional Chinese Medicine	4,550				L	
(H) Community College of Aurora		1,238	4,958			
(H) Community College of Denver		1,710	6,360			
Consolidated Health Institutes of Colorado	2,950			1		



	luition ar	nd required				841-
	-	Pub				Meals per
and the state of	0.5	In-	Out-of-	Do	Board	per week
State or other area, and institution	Private	state	state -Dollars	Room	Board	WEEK
Onland to another d			-DOMAIS			
Colorado - continued						
Denver Academy of Court Reporting**	-					_
Denver Academy of Court Reporting - Main Campus	4,200					
Denver Automotive and Diesel College	7,300					
Denver Business College	6,990					
) Denver Institute of Technology	7,890					
Denver Institute of Technology - Health Careers Div	5,727				_	
Emery Aviation College	24,555					
Emily Griffith Opportunity School		540	3,780			
H) Front Range Community College		1,255	4,975			
H) Lamar Community College		1,414	3,910	1,170	2.236	20
Memorial Hospital School of Radiologic Technology		1,750	1,750			
H) Mile Hi College	5,100					
H) Morgan Community College	- 5,100	1,224	4,994			
H) Northeastern Junior College***		1,568	3,830	1,450	1,952	14
H) Otero Junior College		1,330	3,826	1,340	2,280	19
Hi Parks Junior College	5,040	1,000				
H) Parks Junior College – Aurora	3,780					
(H) Pikes Peak Community College	0,760	1,257	4,977			
Pima Medical Institute	5,199		7,577			
	6,000					
Platt College	7,680					
PPI Health Careers School Presbyterian – St Lukes Ctr Hith Sci Ed – Sch Rad Tech	1,700					
Pueblo Cc!lege of Business and Technology	4,981	1,360	5,080			
(H) Pueblo Community College		1,300	5,080	_		
Radiologic Technology Academy**		4.005	F 01 F			
(H) Red Rocks Community College	1 100	1,295	5,015		ļ	
St Anthony Hospitals School of Radiologic Techn	1,100				ļ . -	
(H) Technical Trades Institute - Colorado Springs	7,680					
(H) Technical Trades Institute - Grand Junction	7,680	4 000	0.010	0.500	*	_
(H) Trinidad State Junior College		1,332	3,818	3,598		2
O and a Maria				 		ļ _
Connecticut					-	·
State average+-	5,133	1,367	3,959	1,858	2,650	2
State average + -				1,000		
Albano Ballet & Performing Arts Academy	2,000		 	1,600	 -	
(H) Asnuntuck Community - Technical College	2,000	1,398	4,206			
	9,019	1,000	7,200	2,296		†
(H) Briarwood College	2,764			1,100		
Bridgeport Hospital School of Nursing	2,704	1,398	4,206	1		 -
(H) Capital Community - Technical Cullege		1,090	4,200	 	 	
Connecticut Institute of Art**	4 600			 	 	
Connecticut Institute of Technology	4,600			0.700	0 000	l
Department of Ed Hartford Hosp Sch of Allied Hith	700			2,700	2,800	\V
(H) Gateway Community-Technical College		1,398	4,206			ļ - ···
Hartford Secretarial School Inc	9,600			1		_
(H) Housatonic Community-Technical College		1,398	4,206	ļ		
Institute of Childrens Literature**			ļ			-
Katharine Gibbs School	7,415		¦ -	ļ. <u></u>		
Lawrence and Memorial Hospital School of Rad Techn	515			ļ		
(H) Lyme Academy of Fire Arts	5,200					į
(H) Manchester Community Technical College		1,398	4,206	1.	i .	1



residence status, control of institution, state of other	Tuition and required fees		Jua. 1000 11		Continued	
		Pub				Meals
		in-	Out-of-			per
State or other area, and institution	Private	state	state	Room	Board	week
			-Dollars			
Connecticut - continued					-	
Manchester M morial Hospital School of Rad Techn	1,000				_	
(H) Middlesex Community - Technical College		1,398	4,206			
(H) Mitchell College	10,600			2,390	2,500	20
Morse School of Business	8,950				*	0.4
Mount Sacred Heart College	2,700	4.000	4.000	1,000		21
(H) Naugatuck Valley Community - Technical College		1,398	4,206			
New Britain General Hospital School of Rad Techn	-	1,000	1,000			
(H) Northwestern Connecticut Community - Technical Coll		1,398	4,206			
(H) Norwalk Community—Technical College	 	1,398	4,206		·	
(H) Quinebaug \'\ley Community-Technical College	+	1,398	4,206			
Radiologic Technology Program – Windham Memorial Hos**	 					
Saint Francis Hospital School of Nursing	6,215			1,200		
Saint Marys Hospital School of Nursing	5,596				_	
School of the Hartford Ballet	6,850					
St Vincents College of Nursing	7,133			2,916		
St Vincents Medical Center School of Rad Techn	1,500					
Stamford Hospital School of Radiography	810					
Stone Academy	7,640					
Swiss Hospitality Institute	13,300			4,000	*	19
(H) Three Rivers Community-Technical College		1,398	4,206			
(H) Tunxis Community – Technical College		1,398	4,206			
Veterans Memorial Medical Center	1,650			360		
Westlawn Institute of Marine Technology Inc	1,895					
(H) Wilcox College of Nursing	5,530			2,163		
Delaware						
State average+ -	3,036			1,000	·····	
				1,000		
Beebe Hospital School of Nursing	3,036			1,000		
(H) Delaware Technical & Comm Coll - Stanton - Wilmington**						
(H) Delaware Technical & Community College - Southern**						
(H) Delaware Technical & Community College - Terry**						
District of Columbia						
State average —	2,110			1,560		ļ
Julio atolago	2,110			1,360		
Ardis School of Fashion Design	2,000					
National Conservatory of Dramatic Arts	3,750					
Washington Hospital Center School of Rad Techn	300			1,560		
Washington School of Psychiatry	2,390					
Florida				· · · - · · · · · · · · · · · · · · · ·		
State average+ -	5,738	916	3,595	1,938	1,456	15
Acupressure - Acupuncture Institute Inc	E 000					ļ
	5,000	· ·				
American Flyers College	9,676			3,800	-	
American Trades Institute	13,995					
ATI Career Training Center	8,371					i



	i uition 3	nd require				Meals	
	-	Pub	Out-of-	į		meals per	
State or other area, and institution	Private	In- state	state	Room	Board	per week	
State of other area, and institution	FIVALE	State]	-Dollars-~	MOOIII]	Doard	HECK	
Florida - continued		1	Donais	1			
Thomas dominates			1				
H) ATI Health Education Center	12,995		1				
Atlantic Vocational Technical Center		520	3,987				
Barna Institute of Health Sciences	4,500					-	
Bradford Union Area Vocational Technical Center**				-	-		
H) Brevard Community College		1,020	3,750			_	
H) Briarcliffe College	5,745						
H) Broward Community College		1,503	5,676				
H) Broward Community College-North**							
Career City College	4,555			<u>-</u>			
Career City College Branch Campus	4,455						
Central Florida Carpenters JATC@							
d) Central Florida Community College		1,408	4,980				
Charlotte Vocational Technical Center		530	1,055				
H) Chipola Junior College		1,010	3,850	1,100	1,220	10	
Cooper Academy of Court Reporting Inc	4,590						
Countryside Christian Training Center	840						
D G Erwin Technical Center***		2.442	2,442				
Daytona Beach Community College		1,074	4,027				
d) Edison Community College		1,087	4,005				
Ernest Holmes College - Orlando Church	1,750		1,000				
Flagler Career Institute	8,950						
H) Florida College	4,375			1,300	1,800	21	
H) Florida Community College at Jacksonville	1,070	1,044	3,780	1,000	1,000		
Florida Hospital College of Health Science	2,912	1,0-4-1	0,700	1,920			
H) Florida Institute of Traditional Chinese Medicine	6,333			1,520			
H) Florida Keys Community College	0,000	990	3,690				
Florida National College	4,000	- 350	0,000				
Florida Programming and Educational Center Inc	5,700						
Florida School of Preaching	0,700						
Florida Technical College - Orlando	5,095		<u>i</u>				
Florida Technical College - Tampa	5,095						
Florida Technical College of Jacksonville Inc	5,095						
George Stone Area Vocational T. hnical Center	3,033	500	3,042				
George T Baker Aviation School		380	2,000				
H) Gulf Coast Community College		900					
		938	3,477	<u>-</u>			
			3,525				
	9.630	883	3,532				
H) International Fine Arts College ITT Technical Institute – Jacksonville	8,620			2,620			
	8,974						
ITT Technical Institute – FT Lauderdale	6,093					ļ	
Jackson Memorial Hospital - School of Radiation Techter		900	900	1,200			
-l) Keiser College of Technology	6.300						
H) Keiser College – Melbourne	6,300						
H) Keiser College – Tallahapsee	6,300			**************************************			
H) Lake City Commurity College		945	3,645	1,114	1,782	15	
Lake County Area Vocational Technical Center		615	2,645		1	! 	
H) Lake-Sumter Community Co":ege	- +	1,088	4,043				
Leesburg Bible Institute	625			- 1			
Legal Career Institute - FT Lauderdale	4,220			_			
Legal Career Institute - Rivera Beach	4,220		!	,			



	Tuition and required fees					
	1	Pub				Meals
		in-	Out-of-	·		ber
State or other area, and institution	Private	state	state	Reom	Board	week
Florida continued			-Dollars			
riorda – commided	-		_			
Martin Technical College	3,000					
Miami Technical College	2,500	i				
H) Miami-Dade Community College		1.072	3,652			
Mid-Florida Technical Institute		910	4,161			
H) National Education Center-Bauder College Campus-Miami	7,309	_		1,908		
National School of Technology Inc-North Miami Beach	6,882					
National School of Technology Inc-Hialeah	6,882					
H) New England Institute of Technology - Palm Beach	8,475					
H) North Florida Junior College		802	3,180			
North Technical Education Center		540	4,158			
H) Okaloosa - Walton Community College		977	3,548			
Orlando Academy of Beauty Culture	5,000					
H) Palm Beach Community College		1,200	4,800	2,965		
H) Pasco-Hernando Community College		1,076	3,750			
H) Pensacola Junior College	 	929	3,458		l — — —	
H) Phillips Junior College - Daytona Beach	9,400	0.0	0, 100			
H) Phillips Junior College - Melbourne	4,995					· ·
Pinellas Technical Education Center - Clearwater	4,000	948	4,512			
Pinellas Technical Education Center-St Petersburg**	 		7,012		,	
H) Polk Community College	 	1.075	4,027		 	 -
H) Prospect Hall School of Business	5,280	1,070	7,021		 	
Radford M Locklin Vocational Technical Center	3,200	408	3,299			
Saint Johns River Community College		1,040	4,160		<u> </u>	 -
Saint Petersburg Junior College	 	1,040	3,951			 -
Santa Fe Community College	· [1.050	3,975			·
Sarasota County Technical Institute	<u>-</u>					
Segal Institute	F 440	899	6,147			
d) Seminole Community College	5,440	004	0.570		ļ	
Sheridan Vocational Center	·	994	3,570		 -	
		728	5,062			
South College	4,500					ļ. .
H) South Florida Community College		864	3,096	1,450	1,023	
Southern Career Institute**						ļ
Southern College	4,710				ļ	i
Southwest Florida College of Business	4,712				i	ļ
Suwannee - Hamilton Area Vocational and Adult Center**						<u> </u>
Taliahassee Community College		990	3,660			
Taylor Technical Institute	ļ	369	738		ļ 	ļ
The Career Center	5,400					1
The Romanian Theological Institute@	<u> </u>				· 	ļ
The Stenotype Institute of Jacksonville Inc	4,200		<u></u>			<u>-</u> <u>-</u>
l) Valencia Community College	! !	1,072	3,855		l	
Washington-Holmes Area Vocational Technical Center	; <u> </u>	699	5,134			
Webster College	6.825					
Webster College Inc- Gainesville	6,825				İ	
Webster College Inc-New Port Richey	9.800					
Webster College Inc-FT Pierce	4,800	,				† · ·
West Technical Education Center		496	992			
William T McFatter Vocational Technical Center	1	664	2,700			
Wilma Boyd Career Schools**	-				1	†
Winter Park Adult Vocational Center	1	522	4,186		İ	
Willer Falk Adult Vocalional Center						



esidence status, control of institution, state or other	TUILON AN	and required fees		1		Public		Meals
	-		Out-of-		Board	per week		
		In-		Room				
State or other area, and institution	Private	state	state -Dollars	10011				
			-10011a13	1	Ì			
Georgia								
	4,979	924	1,786	1,395	1,502	19		
State average+-	- 1,0.0							
H) Abraham Baldwin Agricultural College		1,311	3,294	1,110	1,275			
H) Albany Technical Institute		591	1,182					
H) Altamaha Technical Institute		614	1,190					
H) Andrew College	4,590			1,800	1,980	20		
H) Athens Area Technical Institute		591	1,182					
Atlanta Area Technical School		504	828					
H) Atlanta Metropolitan College		1,164	3,147					
H) Augusta Technical Institute		633	1,209					
H) Bainbridge College		1,089	3,072	0.70.4				
H) Bauder College	6,380		1.404	2,784		L		
H) Ben Hill-Irwin Technical Institute		615	1,191					
Brown College of Court Reporting and Medical Trans	4,050							
H) Brunswick College		1,179	3,162					
(H) Carroll Technical Institute		603	1,206			!		
(H) Chattahoochee Technical Institute		672	1,284			 -		
(H) Columbus Technical Institute		576	1,152					
(H) Coosa Valley Technical Institute		588	1,164					
Dalfort Aircraft Tech	12,000	4.074	3,057		 	 		
(H) Dalton College		1,074 576				 		
Dalton School of Healtn Occupations Practical Nrsg			<u> </u>			†		
(H) Parton College		1,119	3,102		 			
De Kalb ,vledical Center School of Radiologic Techn	600	1,159	2,847		<u> </u>			
(H) DeKalb College		687		·	 			
(H) DeKalb Technical Institute		1,089				1		
(H) East Georgia College		591			T			
(H) Flint River Technical Institute		1,089						
(H) Floyd College		1,107						
(H) Gainesville College			+	†	1			
Georgia Luptist Hospital School of Rad Technology**		2,305	2,305	1				
(H) Georgia Military College - Fort Gordon Center		1,855	_					
(H) Georgia Military College – Fort McPherson Center(H) Georgia Military College – Kings Bay Center		2,080						
(H) Georgia Military College - Nings bay Certier		2,72		1,656	1,99	5 1		
(H) Georgia Military College - Main Campus (H) Georgia Military College - Moody Center		1,94				┙		
		1,49						
		1,16		91	5 1,21	5		
(H) Gordon College Grady Memorial Hospital Professional Schools	1	80		90	0			
		60	0 1,178	3	_			
5 War of Company Company	5,200			,)	ļ			
		75	6 1,15	2				
(H) Gwinnett Technical Institute (H) Heart of Georgia Technical Institute		59						
Kennestone Radiation Technology Program	300					. }		
Kerr Business College	4,160	l	1			~· {		
Lane School of Art**				ļ		_		
(H) Lanier Technical Institute		50						
		1,11	3 3,09	6				
		. 60	1.75	2		-		
(H) Macon Technical Institute (H) Macon Technical Institute – Milledgeville Center**	m.,	•			,	1		



residence status, control of institution, state or ot	Tuition a	ind require	d fees			
		Public			Duand	Meals per
State or other area, and institution	Private	In- Out-of-	n			
	Tilvate	state	state -Dollars	Room	Board	week
Georgia - continued						
(H) Meadows Junior College	2.805					
Medical Center Inc - School of Radiologic Technical	2,825					
Medical Center of Central Georgia	1,500					
(H) Middle Georgia College		1,200	1,200			
(H) Middle Georgia Technical Institute		1,293	3,276	1,080	1,365	15
(H) Moultrie Area Technical Institute		601	1,202			
(H) North Georgia Technical Institute		576	1,152			
(H) North Metro Technical Institute		645	1,221	300	1,095	15
(H) Ogeechee Technical Institute		606	1,182			
(H) Okefenokee Technical Institute		622	1,198			
(H) Pickens Technical Institute		576	1,152			
Portfolio Center	7.005	585	1,161			
(H) Savannah Technical Institute	7,905					
(H) South College	4.505	648	1,044			
(H) South Georgia College	4,525	1.50				
(H) South Georgia Technical Institute		1,152	3,135	1,170	1,500	
(H) Southeastern Technical Institute		645	1,221	450	1,395	19
H) Swainsboro Technical Institute		642	1,218			
H) The Art Institute of Atlanta	0.175	576	1,152			
H) Thomas Technical Institute	8,175			3,150		
H) Truett-McConnell College		612	1,188			
H) Valdosta Technical Institute	4,335			1,350	1,260	19
H) Walker Technical Institute		630	1,260			
H) Waycross College		576	1,152			
H) West Georgia Technical Institute		1,100	2,999			
H) Young Harris College		600	983			
7	5,200			1,470	1,935	21
Hawaii						
State average -	5,250	480	2,820	1,604	1,619	10
H) Hawaii Community College		510	2,850	1,496	1,619	10
Heald Business College of Honolulu	8,400					
H) Honolulu Community College		470	2,810			
Kapiolani Community College		480	2,820			
d) Kaua: Community College		470	2,810			
f) Leeward Community College		475	2,815			
i) Maui Community College		478	2,818	1,712		
Style Center School of Fashion Design	2,100					
Mindward Community College		480	2,820			
Idaho						
State average+ -	2 044	1 570				
	3,844	1.573	2,370	1,202	1,853	19
Aero Technicians Inc	3,480					·
American Institute of Health Technology Inc**						
Boise Business School**						
Delege of Southern Idaho***		1,900	2,100	1.500	1.570	
Eastern Idaho Technical College				1,500	1,570	<u>v</u>
f) ITT Technical Institute	6,387	890	2,478			



	Tuition and required fees Public					Meals	
	-						
CA A man at horse and a more time at a sale in	n-t	In-	Out-of-	n		per	
State or other area, and institution	Private	state	state -Dollars	Room	Board	week	
Idaho continued			-Donars				
Taurio Correrando	 						
H) North Idaho College***		1,930	2,532	1,000	2,130	19	
H) Ricks College	1,664			1,105	1,860	19	
Illinois							
State average+ -	5,011	2,910	4,352	857	2,300	18	
Chale Averago 4	3,011	2,310	4,002		2,000	10	
Airgo Inc	19,950			200			
(H) American Academy of Art	9,480						
H) Belleville Area College***		3,180	4,080				
H) Black Hawk College - East Campus***		3,240	5,610				
H) Black Hawk College – Quad Cities***		3,240	5.610				
Blessing Hospital School of Radiologic Techn	600						
Bloomington Normal School of Radiography	975						
H) Carl Sandburg College***		3,062	5,163				
Catherine College Inc**							
Centralia School of Cosmetology**							
Chicago College of Commerce	7,200						
Chicago Manufacturing Institute**							
Chicago School of Violin Making	3,920						
H) City Colleger of Chicago - Chicago City - Wide College**	+						
1) City Colleges of Chicago - Harold Washington College***		1,922	2,963				
H) City Colleges of Chicago Harry S Truman College***		1,922	2,963			<u> </u>	
H) City Colleges of Chicago – Kennedy – King College*** H) City Colleges of Chicago – Malcolm X College***		1,922	2,963 2,963				
H) City Colleges of Chicago - Olive - Harvey College***		1,922	2,963			ļ	
H) City Colleges of Chicago - Richard J Daley College***		1,922	2,963				
H) City Colleges of Chicago – Wilbur Wright College***		1,922	2,963				
H) College of Du Page***	-	3,600	4,680				
H) College of Lake County***		5,112	6,387				
Cook County Hospital School of Xray Technology		250	250	264			
H) Danville Area Community College***	-	3,055	4,332				
Decatur Memorial Hospital - Surgical and Rad Techn	1,500					<u> </u>	
EHS Trinity Hospital School of Radiation Techn	1,388	~~~~					
H) Elgin Community College***		3,953	4,827				
Faith School of Theology	4,500						
Freeman's Fashion Academy	7,800						
H) Gem City College	3,150						
Graham Hospital School of Nursing	4,085	•		650			
Heartland Community College***		2,448	3,264				
Henry J Kutsch School of Nursing	5,200			0		 	
H) Highland Community College***	_	2,912	3,897			L	
H) Illinois Central College***		3,734	4,531				
H) Illinois Eastern Comm Colls - Frontier Comm College***		3,236	4,314				
H) Illinois Eastern Comm Culls - Lincoln Trail College***		3,236	4,314				
H) Illinois Eastern Comm Colls - Olnay Central College***		3,236	4,314			ļ	
H) Illinois Eastern Comm Colls - Wabash Valley College ***		3,236	4,314				
(H) Illinois Valley Community College***		2,779	3,73€				
Insurance School of Chicago ²						ļ	
(H) ITT Technical Institute – Hoffman Estates (H) John A Logan College***	7,535	2,646	4 240		*	ļ	



		nd require Pub				Meals
	-	In-	Out-of-	1		per
State or other area, and institution	Private	state	state	Room	Board	week
State of other area, and institution	TIVALE		-Dollars			WEEK
Illinois - continued		1	Donais	1		
minors - continued						
H) John Wood Community College***		3,152	5,344			
H) Joliet Junior College***	- <u> </u> -	3,779	4,488			
H) Kankakee Community College***		1,990	5,824			
H) Kaskaskia College***		2,376	4,760			
H) Kishwaukee College***		3,528	4,481			
H) Lake Land College***		2,280	4,140			
H) Lewis and Clark Community College***		2,744	4,710			
H) Lexington Institute of Hospitality Careers	4,800			3,300	*	20
H) Lincoln College	8,160			1,300	2,300	14
H) Lincoln Land Community College***		2,105	3,550			
H) MacCormac College	6,300					
McDonough District Hospital**						
H) McHenry County College***		4,494	5,429			
Memorial Medical Center School of Radiologic Techn**						
Methodist Medical Center of Illinois School of Nur	5,470			1,300		
(H) Midstate Coilege	4,800			1,575		
(H) Montay College	5,630					
(H) Moraine Valley Community College***		4,472	4,952			
(H) Morrison Institute of Technology	6,520			1,000		
(H) Morton College***		3,520	4,435			
National Barber-Styling College	4.625					
Northwest Community Hospital School of Xray Techn	200					
Northwestern Business College	5,230					
Northwestern Business College - Southwestern Campus	5,880					·
(H) Oakton Community College***		3,348	3,798			
(H) Parkland College***		3,028	4,584			
(H) Prairie State College***		2,664	3,528			
H) Rend Lake College***		2,516	3,522			
(H) Richland Community College***		2,102	4,021			
(H) Robert Morris College-Orland Park Branch	8,100					
(H) Robert Morris College - Springfield Branch	8,100					
(H) Rock Valley College***		3,653	5,860			
Rockford Business College	4,575					
(H) Saint Augustine College	4,400					
Saint Francis Hospital School of Nursing	5,485					
Saint Sava Serbian Orthodox Seminary	0			0	*	2
(H) Sauk Valley Community College***		2,699	3,625			ļ <u>.</u>
(H) Shawnee Community College***		2,285	5,318			
(H) South Suburban College***		2,187	7,747			<u> </u>
(H) Southeastern Illinois Coilege***		3,270	4,321	ļ		ļ
Sparks College	3,600					ļ
(H) Spoon River College***		2,898	5,696	ļ		ļ
(H) Springfield College in Illinois	5,590			1,500		ļ
Springfield School of Court Reporting	2,520	·· - -		ļ +		
St Joseph School of Radiologic Technology	800		ļ 	ļ		
(H) State Community College		792	2,488	ļ	L	
Swedish American Hospital School of Radiography	1,000			480		ļ
(H) Taylor Business Institute	6,450					
The College of Office Technology	4,525			ļ		
The Cooking and Hospitality Institute of Chicago	5,680			Ì	l	1



	Tuition and required fees			ļ	ł	Meals
	-	Pub				per
		in-	Out-of-	Room	Board	week
State or other area, and institution	Private	state	state Dullars	- ROUIII		
				1	Ì	
Illinois - continued						
Table 0.1 1 / D. Barraha	1,425			1,000		
Trinity School of Radiography		3,894	5,762			
H) Triton College*** United Samaritans Medical Center Sch of Rad Techn	1,600	_~_=				
Universal Technical Institute Inc	13,300					
Universal rechnical institute inc H) Waubonsee Community College***		4,583	5,437			
H) Walliam Rainey Harper College***		4,437	5,522			
H) William Rainey Harper College						
Indiana						
HIGIAIIA						<u> </u>
State average+-	5,300	1,443	2,645	2,817	1,250	20
Otale average i						ļ
H) Ancilla Domini College	2,429					
Aristotle College of Medical - Dental Technology	4,870					ļ
Ball Memorial Hospital School of Radiologic Techn	1,250					ļ
College of Court Reporting Inc	4,494					<u> </u>
H) Commonwealth Business College - La Porte	4,080					ļ
(H) Commonwealth Business College - Main Campus	4,080				L	ļ
(H) Davenport College - Merrillville	6,588					ļ
(H) Davenport College - South Bend	6,588					ļ
Fort Wayne School of Radiography	1,200					
Good Samaritan Hospital		400	400			
(H) Holy Cross College	5,165				ļ	
Indian Business College - Anderson	6,440			<u> </u>	ļ	-
Indiana Business College-Indianapolis	4,830		<u> </u>		ļ	 -
Indiana Business College-Marion	4,830		<u> </u>	ļ	<u> </u>	
Indiana Business College - Columbus	4,830				ļ	
Indiana Business College - Muncie	4,830		ļ		ļ	
Indiana Business College - Vincennes	4,830	_ ~ ~ ~ ~ ~		 		
Indiana Business College Terre Haute	4,830		ļ	ļ	<u> </u>	
Indiana Business College - Lafayette	4,830		J			
Indiana College of Commerce@				- 		
Indiana Vocational Technical College - Bloomington		1,613				
(H) Indiana Vocational Technical College-Central in		1,613		·		
(H) Indiana Vocational Technical College-Columbus		1,612				
(H) Indiana Vocational Technical College - East Central		1,613				
(H) Indiana Vocational Technical College - Kokomo		1/13				
(H) Indiana Vocational Technical College-Lafayette		1,613			Ļ	-
(H) Indiana Vocational Technical College - North Central		1,613				
(H) Indiana Vocational Technical College - Northeast		1,613		-1		
(H) Indiana Vocational Technical College-Northwest		1,61	- 4	- +		
(H) Indiana Vocational Technical College - South Central		1,61				
(H) Indiana Vocational Technical College-Southeast		1,61				~ }- · · -
(H) Indiana Vocational Technical College-Southwest		1,61				
(H) Indiana Vocational Technical College - Wabash Valley		1,61		+	-	.
(H) Indiana Vocational Technical College-Whitewater		1,61	3 2,93	- 1 -		
(H) International Business College	8,490	-		3,50		
(H) International Business College - Indianapolis	6,772			2,88	ŭ †.	-
(H) ITT Technical Institute - Evansville	7,935	• -	1		. •	.
Lincoln Technical Institute	7,782	-1 -				-
Michiana College-South Bend	6,546	;		1	. 1	



	Tuition a	nd require	Academic d fees			
	P		olic			Meals
		ln~	Out-of-			per
State or other area, and institution	Private	state	state	Room	Board	week
Indiana – continued			-Dollars			
marana - communed						
(H) Mid-America College of Funeral Service	5,200					
Northern Indiana School of Radiologic Technology	2.463					
Porter Memorial Hospital School of Radiography	2,403	650	CEO.	~		
Professional Career Institute**		050	650			
Reid Hospital & Hith Care Service Sch of Rad Techn		325	205			
Rudaes School of Beauty Culture	4,950	023	325			
Saint Elizabeth Hospital School of Nursing	6,605			4.075	*	
Sawyer College - Hammond	6,300			4,875		20
Sawyer College - Merrillville	6,300				~	
Stenotype Institute of Indianapolis	5,325					
(H) Vincennes University	3,323	2010	F 400			
Wright Beauty College	5,950	2,019	5,166	2,070	1,250	19
	3,950					
lowa						
State average+-	3,449	1,687	2,751	1,607	1.000	
			2,731	1,007	1,320	15
Allen Memorial Hospital Radiologic Technology Sch	785			1,634		
Allen Memorial Hospital School of Nursing	3,996			1,634		
H) American Institute of Business	4,950					
American Institute of Commerce-Davenport	5,445			1,800		
American Institute of Commerce-Cedar Falls**						
Covenant Medical Center School of Radiologic Techn	1,000			~		
Davenport Barber College	5,100					
H) Des Moines Community College	9,100	1,486	0.700	~		
H) Eastern Iowa Community College District			2,798			
H) Hawkeye Community College		1,515	2,190			
H) Indian Hills Community College		1,905	3,645			
H) Indian Hills Community College - Centerville Campus**		1,440	2,040	1,200	915	8
H) Iowa Central Community College						
f) lowa Lakes Community College		2,051	2,961	1,225	1,575	15_
lowa Methodist Medical Center-School of Rad Techn		1.764	2,852	1,150	1,220	15
H) Iowa Methodist School of Nursing	400			1,650		
Iowa Valley Community College District	4,572			1,520	1,600	V
H) Iowa Western Community College		1,630	2,950	1,620	1,240	19
Jennie Edmundson Mernorial Hospital Sch of Nursing		1,800	2,610	1,400		
Jennie Edmundson, Memorial Hospital School Rad Tech	2,607			1,350		
1) Kirkwood Community College	1,000			1,800		
d) Lincoln Technical Institute**		1,470	2,760			
Marian Health Center School of X Ray Technology				~		
Mercy Hospital Medical Center School of Nursing	1,950					
Mercy Hospital Medical Center School of Rad Tecl 1	2,877			1,620		
National Education Center - National Inst of Techn	600			2,340		
North Iowa Area Community College	9,410					
North Iowa Mercy Health Center		1,620	2,355	1,028	1.542	20
Northeast Iowa Community College - Calmar	500					
Northeast lowa Community College - Calmar Northeast lowa Community College - Peosta**		2,070	3,880			
Northwest lowa Community College - Peosta**						
		1,800	2,580	1,700		
Saint Lukes School of Nursing 1) Southeastern Community College	6,809]	1,947		
1) Southwestern Community College	-	1,372	2,010	1,400	992	9
Southwestern Community College		1,725	2,400	1,152	1,248	15



	Tuition and required fees Public				Meals	
		ln-	Out-of-	Ì		per
State or other area, and institution	Private	state	state	Room	Board	week
			-Dollars			
lows - continued						
Spencer College	5,963			1,770		
St Lukes Methodist Hospital School of Rad Techn	625			2,832		
H) Waldorf College	8,740			1,700	1,550	20
H) Western Iowa Tech Community College		1,664	3,232	1,500		
Young Cosmetology College	2,545					
Young Cosmotology College	2,545					
Kansas						
State average+-	5,231	984	3,635	1,062	1,457	18
State average+						
(H) Allen County Community College		1,120	2,512	2,600	*	17
Apostolic Faith Bible College**						
(H) Barton County Community College		1,020	2,325	1,080	1,080	17
Bethany Medical Center School of Radiologic Techn	2,100					<u> </u>
(H) Butler County Community College		960	2,317	1,396	1,404	19
(H) Cloud County Community College		1,020	2,175	940	1,440	15
Coffeyville Aircraft	3,500					
(H) Coffeyville Community College		900	2,340	1,150	1,250	18
(H) Colby Community College		1,056	2,592	1,573	979	18
(H) Cowley County Community College		900	2,265	750	1,690	19
(H) Dodge City Community College		1,080	2,370	1,390	1,310	19
(H) Donnelly College	2,600					
Flint Hills Technical School		1,100	1,100			
(H) Fort Scott Community College		360	1,020	838	1,496	19
(H) Garden City Community College		1,056	2,464	2,550	*	20
(H) Hesston College	7,500			1,380	2,070	20
(H) Highland Community College		1,050	2,400	1,300	1,088	14
(H) Hutchinson Community College		1,024	2,416	2,480	*	20
(H) Independence Community College		1,224	2.970	920	1,280	19
Johnson County Area Vocational Technical School		433	2,889			
(H) Johnson County Community College		990	2,970			
Kansas City Area Vocational Technical School		1,096	7,301			
(H) Kansas City Kansas Community College		1,080	2,808	 		
(H) Kansas State University Salina College of Techn		1,280	4,272			
Kaw Area Vocational Technical School		952	6,350		<u> </u>	
(H) Labette Community College		870	2,580	2,200	*	17
Liberal Area Vocational Technical School		1,056	7,022	900		ļ
Manhattan Area Technical Center		791	5,184		ļ	
(H) Neosho County Community College		840	2,205	870		7
North Central Kansas Area Vocational Technical Sch		1,139	7,593	1,145	1,500	1!
Northeast Kansas Area Vocational Technical School		960	6,390		ļ	
Northwest Kansas Area Vocational Technical School		1,223	7,211	880	+	
(H) Pratt Community College		992	2,528	1,040	1,550	1։
Remington University	11,500				<u> </u>	J
Saint Francis Regional Medical Ctr Sch of Rad Sci	1,850					
Saint Joseph Medical Center	3,000				ļ	
Salina Area Vocational Technical School		1,156	3,091			
(H) Seward County Community College		900	2,250	500	2,200	1
Southeast Kansas Area Vocational Technical School		1,001	6,674			1

	, and a	nd require Pub	lic		•	Meals
		In-	Out-of-			per
State or other area, and institution	Private	state	state	Room	Board	week
V			-Dollars			
Kansas - continued						
The Brown Mackie College-Salina	7,175					
Wichita Area Vocational Technical School		864	5,724			
Wichita Business College**			=11=1			
Wichita Technical Institute	6,285	~ ~~				
Kentucky						
State average + ~	3,868	741	1,934	1,330	1,380	17
H) Ashland Community College		840	2,520			
d) Careercom Junior College of Business	3,315					
Draughon's Junior College	1,620					
Elizabethtown Community College		840	2,520			
H) Franklin College**			1			
Fugazzi College	4,992					
H) Hazard Community College		840	2,520			
H) Henderson Community College		840	2,520			
H) Hopkinsville Community College		840	2,520			
H) Institute of Electronic Technology	5,250					
1) Jefferson Community College		840	2,520			
Kentucky Advanced Technology Center		550	1,085			
Kentucky Career Institute - Florence	4,500					
Kentucky Career Institute - Louisville	3,750					
H) Kentucky College of Business	4,992					
Kentucky Dept for Adult and Tech Ed-Central KY AVTS		500	1,000			
Kentucky Tech-Ashland Voc Tech School		550	1,090			
Kentucky Tech-Bowling Green State Voc Tech School		500	1,000			
Kentucky Tech - Jefferson State Voc Tech School		500	1,000			
Kentucky Tech-Laurel County State Voc Tech School		550	1,080			
Kentucky Tech - Rowan State Voc Tech School		535	1,035	·		
Kentucky Tech - Somerset Campus		550	1,085			
Kentucky Tech - West Kentucky State Voc Tech School		550	1,085	~~~~		
Kings Daughters Hospital - School of Xray Techn	350					
H) Lees College	3,900			1,300	1,400	19
H) Lexington Community College		1,938	5,178	3,074	*	10
Lexington Electronic Institute Inc	5,400	.,000		0,074		
H) Louisville Technical Institute**						
H) Madisonville Community College		840	2,520			
Mayo State Vocational Technical School	+	580	1,300			
H) Maysville Community College		840	2,520			
Montgomery County Area Vocational Education Center		500	500			
H) National Education Center - KY College of Technology	7,270		- 500			
Northern Kentucky State Vocational Technical Sch	1210	550	1,085			
H) Owensboro Community College		840	2,520			
H) Owensboro Junior College of Business	4,741					
H) Paducah Community College	~ *'/41 +	040	0.500			·
H) Prestonsburg Community College	· ·	840	2,520			ļ
H) RETS Electronic Institute	1 404	840	2,520			
H) Saint Catharine College	4,421					
	4,200			1,360	1,360	21
Saint Joseph Hospital School of Radiologic Techn H) Somerset Community College	500	840	2,520			



	Tuition a	Tuition and required fees				
		Pub	lic			Meals
		ln	Out-of-			per
State or other area, and institution	Private	state	s t at e	Room	Board	week
Kontunky, antinuad		<u>-</u>	-Dollars			
Kentucky - continued						
H) Southeast Community College		840	2,520			
H) Southern Ohio College – Fort Mitchell	5,750					ļ. <u>_</u>
Southwestern College of Business	900					
H) Sullivan College - Lexington	7,200					
The Stenotype Institute of Louisville@						l
Vogue of Lexington Inc	435					
Louisiana						
			4.000	000		ļ. — —
State average+-	6,280	566	1,030	800		<u> </u>
Acadian Technical Institute		425	850			
Alexandria Regional Technical Institute		420	840			
Ascension Vocational Technical School		420	840			1
Avoyelles Technical Institute		400	800			
Baton Rouge College	5,175					
Baton Rouge General Medical Center School of Nurs	2,100					
Baton Rouge General Medical Center-Rad Tech	1,500					ļ
Baton Rouge Regional Technical Institute		420	840			†
Baton Rouge School of Computers	6,300					·
Belinda Cambre Constant School of Reporting@						
H) Bossier Parish Community College***		700	1,200			
Charles B Coreil Technical Institute		420	840			
Claiborne Technical Institute		420	840			
Concordia Technical Institute		425	845			
H) Delgado Community College		1,126	2,506	800		ļ
Delta School of Business and Technology	5,925	1,120	2,000			
(H) Elaine P Nunez Community College	3,323	860	2,060			
Evangeline Vocational Technical School		420	840	ļ		
Fleeman Aviation**		420	040	-		
Florida Parishes Technical Institute		420	605			
Folkes Technical Institute		425	845			
	3,000	420	04 5			
Franklin College of Court Reporting Gulf Area Technical Institute	3,000	400	940		 	
		420 420	840 840			-
Huey P Long Technical Institute ITI Technical College**		420	840			
	- - 	400	940	 	 -	
Jefferson Technical Institute		420	840			
Jumonville Memorial Technical Institute	——————————————————————————————————————	420	840			
Lafayette Regional Technical Institute		420	840	 	 	 -
Lamar Salter Vocational Technical School		425	845	 		
H) Louisiana State University – Alexandria		530	530		ļ	
(H) Louisiana State University - Eunice	_	1,056	2,256	†	ļ <u>.</u>	-
Mansfield Technical Institute		425	850	ļ	ļ	ļ -
Natchitoches Technical Institute		420	840	ļ	ļ	ļ
New Orleans Regional Technical Institute		420	840	ļ	ļ <u>.</u> _	ļ
North Central Technical Institute		420	840		ļ. 	ļ <u>.</u>
Northeast Louisiana Technical Institute		425	845		!	ļ
Northwest Louisiana Technical Institute		425	845			1
Oakdale Technical Institute		420	800			J
Ou: Lady of the Lake Coll of Nursing & Allied Hith	3,440			1		
Pelican Aviation Corp	25,000			1		

esidence status, control of institution, state of other	Tuition a					
		Pub				Meals
		In	Out-of-	İ		per
State or other area, and institution	Private	state	state	Room	Board	week
		i	–Dollars – –			
Louisiana - continued						
l) Phillips Junior College	3,655					
Port Sulphur Technical Institute		320	640			
Rapides General Hospital School of Radiologic Tech	+	4,500	4,500			
RETS Training Center	4,365	- 17				
River Parishes Technical Institute		420	840			
Sabine Valley Vocational Technical School		420	840	-		
Shreveport - Bossier Regional Technical Institute		420	840			
Sidney N Collier Technical Institute		420	840			
Slidell Technical Institute		420	840	•		
South Louisiana Regional Technica! Institute		420	840			
H) Southern Technical College	10,500					
Southern University - Shreveport - Bossier City Campus		910	2,140			
Southwest School of Health Careers	4,400					
Sowela Regional Technical Institute		720	1,440	-		
Sullivan Technical Institute		425	845			
T H Harris Technical Institute	+	425	850			
Tallulah Technical Institute		420	840			
Teche Area Vocational Technical School		420	840			
Thibodaux Area Technical Institute	 	420	840			
University Medical Center		300	300			
West Jefferson Technical Institute		420	840			
Westside Vocational Technical School		420	840			
Westside Vocational Technical School		420	040			
Maine						
State average + -	3,444	2,004	4,056	1,611	2,100	19
Air Tech Inc	6,000					
H) Andover College	4,550					
H) Beal College	4,270			2,000		
H) Casco Bay College	5,295			2,600		
H) Central Maine Medical Center School of Nursing	2,495			1,170		
Central Maine Medical Center School of Rad Techn	315			2,340		
H) Central Maine Technical College		2,122	4,366	1,100	2,100	17
H) Eastern Maine Technical College		2,005	3,955	3,200	*	19
Faith School of Theology**				500	*	19
H) Kennebec Valley Technical College		1,770	3,420	,		
Mercy Hospital - School of Xray Technology	1,350					
Mid-Maine Medical Center School of Radiologic Tech	1,925			•		
(H) Mid-State College-Auburn	4,000			1,800	i	
Mid-State College-Augusta	4,240					
New England School of Broadcasting**						f
H) Northern Maine Technical College		1,775	3,755	1,140	2,100	19
H) Southern Maine Technical College	·	1,810	3,790	1,100	2,100	20
H) Washington County Technical College		2,543	5,051	1,250		
Maryland						
State average -	4,743	2,872	4,421	1,755		 -
Aesthetics Institute Cosmetology	3,900		***********			t



	l uition a	Tuition and required fees Public				Meals
	-					
and the state of	n	In-	Out-of-	D	Do and	per week
State or other area, and institution	Private	state	state -Dollars——	Room	Board	MAGK
NA 1 1 - At - At -			-Dollars	 I		
Maryland - continued						
H) Allegany Community College***	-	1,891	2,491			
H) Anne Arundel Community College***		2,464	4,576			
Arundel Institute of Technology	11,350					
H) Baltimore City Community College	1,,,,,,,,,,,,,,,,,,,,,,,,,,,,,,,,,,,,,,	1,060	3,508			
H) Baltimore International Culinary College	11,505			3,825	*	_10
H) Carroll Community College***		2,580	4,156			
Catonsville Community College***		2,640	4,216			
H) Cecil Community College***		3,150	4,200			
H) Charles County Community College***		2,608	3,856			
H) Chesapeake College***		2,551	4,591			
H) Dundalk Community College***		2,640	4,216			
H) Essex Community College***		2,640	4,216			
Fleet Business School	6,500					
H) Frederick Community College***	_	3,803	5,993			
H) Garrett Community College***		1,770	3,270			
Greater Baltimore Medical Center - Radiologic Techn	750			0.005		
H) Hagerstown Business College	5,535		0.500	2,385		
H) Hagerstown Junior College***		2,660	3,590			
H) Harford Community College***	0	2,834	4,124	0		
Harry Lundeberg Seamanship School Inc		3,438	5,298			
H) Howard Community College***	950	3,430	5,290	2,880		
Johns Hopkins Hospital School of Radiologic Techn L'Academie De Cuisine	12,500			2,000		
Le Millet Private Art School	2,450					
MacQueen Gibbs Willis School of Nursing	2,944					
(H) Maryland College of Art and Design	7,930					
Maryland General Hospital School of Rad Techn	400					
Mercy Medical Center Radiologic Technology	500					
(H) Montgomery College of Germantown***		3,627	5,079			
(H) Montgomery College of Rockville***		3,627	5,079			
(H) Montgomery College of Takoma Park***		3,627	5,079			
(H) Prince Georges Community College***		4,090	6,520			
Radio Electronic Television Schools Inc	7,200					
Schuler School of Fine Arts	1,400					
TESST Electronics and Computer Institute	7,800					
UMBC Ultrasound Technology Program	6,000					
Washington Adventist Hospital Sch of Radiography	500					
(H) Wor-Wic Community College***		3,740	4,370			
		<u>-</u>				 -
Massachusetts						
				0.404	0.400	
State average+-	7,646	2,737	5,921	2,464	2,100	17
	7700					
(H) Aquinas College at Milton	7,700					
(H) Aquinas College at Newton	7,050			6 200	*	14
(H) Bay State College	7,825			6,200		 '
Bay State Medical Center School of Nursing	5,842			4 010	*	19
(H) Becker College - Leicester	8,205 8,205			4,210 4,210	· · · ·	19
(H) Becker College – Worcester	8,205	2,145	6,645	7,210		1
(H) Berkshire Community College		2,145			 	



	}	Tuition and required fees Public				
		1			l	Meals
State or other area, and institution	Private	In- state	Out-of-	Room	Doord	per week
Otate of Other area, and institution		State	-Dollars	noon	Board	Meak
Massachusetts - continued						
Brockton Hospital School of Nursing	7,664					
f) Bunker Hill Community College**	7,004			·		
Burdett School – Boston**	+ +					
Burdett School-Boston-	7 000					
Butera School of Art	7,200					<u>_</u>
d) Cape Cod Community College	8,900	2.060	7.500			
d) Dean Junior College	9,655	3,060	7,500	2 000	2 100	
East Coast Aero & Technical Park	7,700			3,900	2,100	19
Essex Agricultural Technical Institute***	7,700	5,250	5,250			
f) Fisher College	10,300	5,250	5,250	6,000	*	
Framingham Union Sch of Nursing-Merrowest Med Ctr	6,045	-				19
Franklin Institute of Boston	0,043	9 200	p 200	1,350		
d) Greenfield Community College		8,290 1,914	8,290 5,514	-		
Heritage Baptist Institute**	+	1,914	5,514			
H) Holyoke Community College		2,842	7,612			
f) ITT Technical Institute - Framingham	14,655	2,042	1,012	-		
H) Katharine Gibbs School	7,595	-				
h) Laboure College	8,595					
Lawrence Memorial Hospital School of Nursing	6,500		1	2,120		
d) Marian Court Junior College	6,850			2,120		
h) Massachusetts Bay Community College	0,030	1,608	F 460			
Massacitusetts bay confinding conege Massasoit Community College	+		5,160 6,930	_		
f) Middlesex Community College		2,490 2,700				
Mount Auburn Hospital Radiography Program	1,500	2,700	7,140			
Mount Wachusett Community College**	1,300					
New England Baptist Hospital School of Nursing	8,098			2,550	-	 :
New England Flying School	4,500			2,550	-	
New England School of Art and Design Incorporated	9,370					_
New England School of Photography	7,800					
Newbury College Inc	10,740			F 7F0	*	
North Bennet Street School	8,125			5,750		14
l) North Shore Community College	0,123	1,948	5,500	-		
h) Northern Essex Community College		2,100	6,840	-		
H) Quincy College		1,850	1,850			
d) Quinsigamond Community College	_+ +	-	5,556			
RETS Electronic School	9,170	2,110	3,336			
Roxbury Community College**	9,170					
Saint Elizabeths Hospital School of Nursing	7,510					
Somerville Hospital School of Nursing	~ — —			2 400		_
Southeastern Technical Institute	5,640	704	70.4	2,400		
d) Springfield Technical Community College***	+	734	734			
Tew-Mac School of Aeronautics	4,500	3,176	7,016			
The New England Banking Institute@	4,500					
The Salter School	E 050					
William J Dean Technical High School**	5,950					
Woburn Electrical School of Code and Theory**						
Wordester Technical Institute***		0.555	6.0=6			
AAOLGOSTOL LOCHILICAL IUSTITUTO		2,000	6,373			
		· ·	1			



	Tuition a	nd required		ļ		Ma
		Public			İ	Meals
		In-	Out-of-			per
State or other area, and institution	Frivate	state	state	Room	Board	week
			-Dollars			
Michigan						
01.1	3,937	1,850	2,310	1,424	1,424	13
State average + -	3,337	1,000	2,010	1,72-7	1,421	
Academy of Court Reporting	5,800					
(H) Alpena Community College***		1,652	2,156			
Annapolis Hospital School of Xray Technology	600					
(H) Bay De Noc Community College***		2,124	3,404	1,634		
H) Bay Mills Community College		1,500	1,500	1,800		
Bronson Methodist Hospital	3,300			1,190	1,200	14
Brooks Aero Inc	3,000					
H) Davenport College of Business - Holland	6,840					
H) Delta College***		2,274	3,174			
Detroit Institute of Ophthalmology	2,520					
Elsa Cooper Institute of Court Reporting	3,759					
Genesys Regional Medical Center Sch of Radiography	300					
(H) Glen Oaks Community College		1,364	1,574			
(H) Gogebic Community College***		1,300	1,300	1,169		
(H) Grand Rapids Community College***		2,160	2,640			
(H) Great Lakes Junior College of Business	4,735	2,100	2,040			
	4,735	_				
(H) Great Lakes Junior College of Business – Bad Axe	4,735					
(H) Great Lakes Junior College of Business Bay City	4,735					
(H) Great Lakes Junior College of Business – Caro	4,735					
(H) Great Lakes Junior College of Business - Midland	4,735	2,300	2,300			
(H) Henry Ford Community College***	500	2,300	2,300	175		
Henry Ford Hospital School of Radiologic Techn		1,370	1,610			
(H) Highland Park Community College		1,370	1,610			
Hoffman Flying Service Inc**	_	0.000	0.260	1,600	540	
Hurley Medical Center School of Nursing		2,362	2,362	1,000	340	<u> </u>
ITT Technical Institute - Grand Rapids	8,029					
ITT Technical Institute – Troy	6,093					<u> </u>
Jackson Business Institute	5,540	4 04 0	0.004			
(H) Jackson Community College***		1,812	2,064			
(H) Kalamazoo Valley Community College***		1,984	2,914		ļ	
(H) Kellogg Community College***		1,899	2,968			
(H) Kirtland Community College***		1,815	2,520			
Krainz Woods Academy of Medical Laboratory Techn	5,480					<u> </u>
(H) Lake Michigan College***		1,650	1,950			ļ — —
(H) Lansing Community College***		2,318	3,229			
(H) Lewis College of Business	4,900				ļ	ļ
(H) Macomb Community College***		2,232	2,697	ļ. <u></u>		
Marquette General Hospital	1,100					
Michigan Institute of Aeronautics	7,477					
(H) Mid Michigan Community College***		2,184	2,819		L	ļ
(H) Monroe County Community College***		1,455	1,455		ļ	
(H) Montcalm Community College***		1,863	2,240			
(H) Mott Community College**						<u> </u>
(H) Muskegon Community College***		1,700	2,100			
New Tribes Mission Inc-New Tribes Bible Institute**						
(H) North Central Michigan College***		1,636	2,026	1,165	2,117	
(H) Northwestern Michigan College***		2,739	3,063	2,080	1,564	V
(H) Oakland Community College***		1,898	2,642			
Oakwood Hospital School of Radiologic Technology	500				1	1

esidence status, control of institution, state of other	Tuition and required fees					Continue	
	10,000	Pub				Meals	
		In-	Out-of-			per	
State or other area, and institution	Private	state	state	Room	Board	week	
			-Dollars				
Michigan – continued					_		
		770					
Port Huron Hospital School of Radiologic Techn		750	750			·	
Rapid Air Inc	3,500						
S J Williams School of Religion**							
Saint John Hospital and Med Ctr Sch of Rad Techn	250						
H) Schoolcraft College***		1,634	2,342				
H) Southwestern Michigan College***	1	1,674	2,046			_ .	
H) St Clair County Community College***		2,398	3,230				
H) Suomi College	8,990			2,000	1,700	19	
The Education Inst-American Hotel and Motel Assoc@							
H) Washtenaw Community College***		1,661	2,091				
H) Wayne County Community College***		1,714	1,961				
H) West Shore Community College***		1,942	2,392				
William Beaumont Hospital	200			_		<u>-</u>	
Minnesota	-						
State average+-	5,603	1,848	3,594	1,586	1,230	20	
Academy of Accountancy	7,300						
Academy of Aviation	16,100		1			i	
H) Alexandria Technical College	1	2,200	4,300				
Anoka-Hennepin Technical College		3,400	5,300	-			
H) Anoka-Ramsey Community College		1,704	3,392				
H) Anoka-Ramsey Community College-Cambridge Campus		1,935	3,819				
Association Free Lutheran Bible School	1,450			1,050	1,335	20	
H) Austin Community College		1,935	3,870				
H) Bethany Lutheran College	7,291			2,080	1,080	20	
H) Brainerd Community College		1,935	3,864				
(H) Brainerd/Staples Technical College - Brainerd Campus		1,845	3,634				
H) Brainerd/Staples Technical College - Staples Campus		1,845	3,634				
(H) College of Saint Catherine - Saint Marys Campus	9,550			1,460			
H) Dakota County Technical College		1,824	3,616				
Dearborn Financial Institute	175						
Duluth Community College Center		1,800	3,600				
Duluth Technicai College**							
Dunwoody Industrial Institute	3,453						
H) Fergus Falls Community College		1,897	3,703				
Fond du Lac Community College Center**		,				_	
Globe College of Business	6,900					_	
H) Hennepin Technical College		1,819	3,612				
(H) Hibbing Community College		1,884	3,768				
H) Hutchinson/Willmar Regional Tech Coll – Hutchinson		2,015	3,808		1		
H) Hutchinson/Willmar Regional Tech Coll - Willmar		1,853	3,646				
H) Inver Hills Community College		1,811	3,578	· 			
H) Itasca Community College	 	1,766	3,532	,	,	1	
H) Lakewood Community College		1,769	3,434				
H) Lowthian College	4,590	1,703	0,704	_	-		
H) Medical Institute of Minnesota	5,970					_	
H) Mesabi Community College	3,370	1,932	3,864			 	
Methodist Hospital School of Radiologic Technology	300	1,502	0,004			 	
	, 000		4			1	



	Tutton at	na required	1662		394	Meals
	_	Publ				per
		In-	Out-of-	Room	Board	week
State or other area, and institution	Private	state	state	ROOIII	- DOAIG	WOOK
			-0011818			
Minne - continued	·					
		1,766	3,375			
H) Minneapolis Community College		1,700	0,070			1
Minneapolis Drafting School**		1,721	3,401			
Minneapolis Technical College		1,721				1
Minnecota Riverland Technical College - Austin**		1,680	3,361			
Minnesota Riverland Technical College - Faribault		1,850	3,700			
Minnesota Riverland Technical College - Rochester	8,435					
Minnesota School of Business	8,435					
Minnesota School of Business – Brooklyn Center	5,769					
H) National Education Center-Brown Institute Campus	5,720					
H) NEI College of Technology		1,811	3,577			
H) Normandale Community College		1,766	3,532			
H) North Hennepin Community College	0					
North Memorial Medical Center School of Xray Techn		1,681	3,362			
Northeast Metro Technical College		1,766	3,532			
H) Northland Community College						
H) Northwest Technical College Bemidji**		2,634	5,268			
H) Northwest Technical College - Detroit Lakes		1,680	2,144			
(H) Northwest Technical College - East Grand Forks		1,840	3,634			
(H) Northwest Technical College - Moorhead		1,681	3,362			
(H) Northwest Technical College - Thief River Falls		2,454	4,908			1
(H) Northwest Technical College – Wadena	7,465	2,707	4,000			
(H) Northwest Technical Institute	7,465					
Palmer Writers School Inc**		1,822	3,619		 	
Pine Technical College		1,687	3,375	1,620		
(H) Rainy River Community College		1,793	3,586			
(H) Range Technical College - Eveleth Campus		1,793	3,586	 		
(H) Range Technical College - Hibbing Campus	7,780	1,700	9,500			
Rasmussen Business College - Eagan	5,835				 	
Rasmussen Business College - Mankato	7,780			 		
(H) Rasmussen Business College - Minneapolis	7,780	2,324	4,602			
(H) Red Wing/Winona Technical College - Red Wing		2,324				
(H) Red Wing/Winona Technical College – Winona		375				
Rice Memorial Hospital School of Xray Technology		1,825				
(H) Rochester Community College	450		3,000	 	1	
Saint Cloud Hospital School of Xray Technology	450	1,653	3,646		 	
Saint Cloud Technical College		1,714				
(H) South Central Technical College - Albert Lea Campus		1,715			1	
(H) South Central Technical College - Mankato		1,713			+	
(H) Southwestern Technical College - Canby					†	1
(H) Southwestern Technical College - Granite Falls		1,365			 	_
(H) Southwestern Technical College – Jackson						
(H) Southwestern Technical College - Pipestone		1,865	3,00	'		
St Cloud Business College	7,780					
St Paul Ramsey Med Ctr Sch of Ophthalmic Med Techn	2,500		0.00			
(H) St Paul Technical College		1,698			5 10	75 V
(H) Vermilion Community College		1,88			5 1,2	· · · · · · · · ·
Veterans Affairs Medical Center Sch of Rad Techn		45				
(H) Willmar Community College		1,93			 -	
(H) Worthington Community College	1	1,93	2 3,86	4	1	l



	Tuition a	and require	ed fees	year 198		continue
		Put				Meals
State or other and the state		In-	Out-of-			pe:
State or other area, and institution	Private	state	state	Rocm	Board	week
Mississippi			-Dollars			 ,
State average+-	3,331	984	2,288	757	1 1 4 0	
			2,200	737	1,143	16
(H) Coahoma Community College***		1,310	2,810	779	1,138	20
(H) Copieh Lincoln Junior College		1,000	2,200	740	1,000	14
(H) Copiah-Lincoln Junior College-Natchez Campus (H) East Central Community College		1,000	2,200			
(H) East Mississippi Community College		1,000	2,200	750	1,080	15
(H) East Mississippi Community College – Golden Triangle		1,000	2,000	640	1,200	21
(H) Hinds Community College – Jackson		1,000	2,000			
(H) Hinds Community College - Rankin Campus		1,070	3,276			
(H) Hinds Community College - Raymond Campus		1,070	3,276			
(H) Hinds Community College – Utica Campus		1,070	3,276	700	880	14
(H) Hinds Community College - Vicksburg - Warren County		1,070	3,276	700	880	14
(H) Holmes Community College		1,070	3,276			
(H) Itawamba Community College		1,004	2,004	500	1,000	14
(H) Jones County Junior College		910	1,700	720	1,020	15
(H) Mary Holmes College	4,100	792	1,792	534	1,206	21
(H) Meridian Community College	4,100	960	2.000	1,800	2,000	19
Mississippi Baptist Medical Center School of Rad	450	300	2,000	1,000	1,200	14 .
(H) Mississippi Delta Community College		860	1,870	450	4 000	
(H) Mississippi Gulf Coast Community College		860	1,760	450	1,000	15
Natchez College**			1,700	350	752	15
(H) Northeast Mississippi Community College		970	1,760	750	990	45
(H) Northwest Mississippi Community College		1,060	2,060	850	960	15
(H) Pearl River Community College		850	1,850	1,800	*	<u> </u>
(H) Pearl River Community College - Forrest County Ctr		850	1,850	1,000		15
(H) Phillips Junior College - Gulfport	4,680					
(H) Phillips Junior College – Jackson	4,475				·	
(H) Southwest Mississippi Community College		870	1,900	600	1,050	5
(H) Wood Junior College	2,950			1,000	2,076	21
Missouri						
THE COURT OF THE C						
State average+-	4,947	4 700				
	4,547	1,728	2,344	1,340	1,773	20
Aero Mechanics School	8,000					
Barnes School of Radiologic Technology	1,035					
(H) Basic Institute of Technology**						
(H) Burge School of Nursing of the Lester E Cox Med Ct	5,540			1,500		
(H) Cottey College	5,700			2,800	*	
(H) Crowder College***		1,410	2,040	840	1,660	20 19
(H) East Central College***		1,440	2,250		1,000	19
Electronics institute	5,072					
(H) Heart of the Ozarks Technical Community College***		1,184	1,616			
(H) Jefferson College***		1,427	1,787			
(H) Kemper Military School and College	7,600			1,200	1,400	21
Linn Technical College (H) Longview Community College		3,562	3,562			
(H) Longview Community College***		2,010	2,910			
Lutheran Medical Center School of Nursing (H) Maple Woods Community College***	6,500			150		
(H) Mineral Area College***		2,010	2,910			
1. 7 miles Allea College		1,440	1,500			



	Tuition a	nd required				
		Pub				Meals
man and the state of		In-	Out-of-	_		per
State or other area, and institution	Private	state	state -Dollars	Room	Board	week
Mingaret a gamtinuad			- Dollars -			
Missouri - continued						
Mineral Area Regional Medical Ctr-Sch of Rad Techn	1,325					
Missouri Baptist Medical Center School of Nursing	4,950			1,400		
Missouri School for Doctors Assistants**	4,500					
H) Moberly Area Community College***		1,660	3,160	1,200		
Mountain Grove Area Vocational - Technical School		2,650	2,650	.,,		
H) North Central Missouri College***		1,590	2,520	1,100		
H) Northwest Missouri Community College	3,600	, i				
Patricia Stevens College	8,890			3,000		
H) Penn Valley Community College***		2,010	2,910			
H) Phillips Junior College	3,498					
H) Ranken Technical College	4,650					
Research Medical Center School of Radiologic Techn	3,930			1,740		
Rolla Area Vocational Technical School		1,500	1,500			
Saint Johns Mercy Medical Center Sch of Rad Techn	1,800					
Saint Johns Mercy Medical Center-Resp Care Program	4,500					
Saint Johns School of Nursing	5,600					
H) Saint Louis Community College - Florissant Valley***		1,500	1,830			
H) Saint Louis Community College - Forest Park***		1,500	1,830			
H) Saint Louis Community College - Meramec***		1,500	1,830			
H) Saint Louis Conservatory and Schools for the Arts**						
H) Sanford-Brown Business College**						
(H) Southwest Missouri State University-West Plains		1,244	2,468			
H) St Charles County Community College***		1,757	2,777			
H) St Johns Regional Health Center-School of Rad Tech	825					
St Lukes Hospital Schools of Medical Imaging	100					
(H) State Fair Community College***		1,616	3,072			
(H) Three Rivers Community College***		1,450	2,275			
Tri County Technical School		1,825	1,825			
Vatterott College	9,800					
Watterson College-St Louis Missouri	6,000					
(H) Wentworth Military Academy	9,915			1,265	2,260	2
DB mala ma						
Montana						
State average -	1,127	1,394	2,292	1,040	1,950	1
Ciale average -	1,127	1,054	2,232	1,040	1,330	<u>'</u>
Billings Business College	4,960					
Billings Vocational Technical Center		1,408	2,826			
(H) Blackfeet Community College	1,371	1,400				-
Butte Vocational Technical Center	1,0,1	1,348	2,776			
Columbus Hospital School of Radiologic Technology	200	1,040	2,110			
(H) Dawson Community College***		1,350	2,214	1,080		
(H) Dull Knife Memorial College	894	1,000	2,217	1,000		
(H) Flathead Valley Community College***		1,600	2,440			-
(H) Fort Belknap College		1,854	1,854			 -
(H) Fort Peck Community College		990	990			
Great Falls Vocational Technical Center		1,348	2,776		_	
Helena Vocational Technical Center		1,348	2,776			
(H) Little Big Horn College		550	550			
(H) Miles Community College***	 	1,946	3,892	1,000	1,950	
Missoula Vocational Technical Center		1,352	2,780	1,000	1,500	



	Tuition a	and require				
		Pub			1	Meals
		In-	Out-of-	_		per
State or other area, and institution	Private	state	state Dollars	Room	Board	week
Montana - continued			-Dollars			
Montana Deaconess Medical Center Sch of Rad Techn						
Saint Patrick Hospital School of Radiologic Techn	240					
Saint Vincent Hospital School of Radiography	225					
H) Stone Child College		1,630	1,630			
ry Storie Child College		1,030	1,030			
Nebraska			-	i		
State average -	4,405	1,229	1,659	1,125	1,458	16
Archbishop Bergan Mercy Medical Center Rad Techn	1,250					
Bahner College of Hairstyling - Fremont	4,800			2,100	*	14
Bahner College of Hairstyling - Omaha	5,500					
Bryan Memorial Hospital School of Nursing	4,000					
H) Central Community College Area		1,050	1,575			
College of Hair Design	6,895					
H) Gateway Electronics Institute	6,800					
H) Gateway Electronics Institute - Lincoln	6,800					
Hollywood Beauty College	1,835				·	
Immanuel Medical Center School of Radiologic Techn	2,050					
ITT Technical Institute	8,880				_	
Lincoln School of Commerce	4,650			1,326		
Mary Lanning Memorial Hospital School of Rad Techn	1,357			1,080		
H) McCook Community College		898	1,042	1,760	920	15
Metropolitan Community College Area		990	1,980		·	
H) Mid Plains Community College		1,008	1,170	900		
Nebraska College of Business	4,650					
Nebraska College of Technical Agriculture		1,578	3,036	846	1,704	14
H) Nebraska Indian Community College		2,000	2,000			
H) Northeast Community College		966	1,116	1,044		
Omaha College of Health Careers	5,272					
Railway Educational Bureau@						-
Regional West Medical Center School of Rad Techn@						
Saint Joseph Hospital School of Radiologic Techn	1,300					-
H) Southeast Community College Area		1,462	1,846			
Spencer School of Business	4,437	1,102	_ 1,040	1,462		
The Craftsman School@	7,107			1,102		
H) Western Nebraska Community College		1,110	1,170	580	1,750	19
News						
Nevada			 			
State average	4,912	825	3,898	0	0	19
American Computer Institute	5,200					ļ
Career College of Northern Nevada	6,900					ļ
H) Community College of Southern Nevada		882	3,882			
H) Deep Springs College	0			0	0	19
Education Dynamics Institute	8,305					ļ
H) Northern Nevada Community College		1,000	5,000			
Phillips Junior College	4,155					
H) Truckee Meadows Community College		706	3,000			
H) Western Nevada Community College		711	3,711			



	1411,017 4	nd required fees Public		į	i	Meals
	-	In-	Out-of-	ļ		per
State or other area, and institution	Private	state	state	Room	Board	week
State of other area, and institution			Dollars			
New Hampshire	_					
State average -	5,473	2,420	5,228	2,210	1,355	18
H) Castle College	4,550					
H) Hesser College	6,950			2,200	1,600	15
Lebanon College@						
H) McIntosh College	3,590					<u></u>
H) New Hampshire Technical College at Berlin		2,220	5,230	2,080		ļ
H) New Hampshire Technical College at Claremont		2,300	5,310			
H) New Hampshire Technical College at Laconia***		3,418	5,318			
H) New Hampshire Technical College at Manchester		2,220	5,230			
	1	2,292	5,003			
H) New Hampshire Technical College at Nashua (H) New Hampshire Technical College at Stratham		2,220	5,230			
(H) New Hampshire Technical College at Stratham (H) New Hampshire Technical Institute		2,268	5,278	2,350	1,110	19
(H) White Pines College	6,800			3 800	*	19
n) Wille Filles Odliege						
New Jersey						ļ
	4,071	2,440	4,142	1,322		}
State average+-		2,440	7,176			
American Business Academy	6,075					
Ann May School of Nursing – Jersey Shore Med Ctr	3,210			2,500	*	21
(H) Assumption College for Sisters	1,200			0		ļ
Atlantic City Medical Center School of Xray Techni	1,525					<u> </u>
(H) Atlantic Community College***		3,219	5,459			
Bayonne Hospital School of Nursing@						
(H) Bergen Community College***		2,933	5,463			
(H) Berkeley College of Business - West Paterson	9,150			4,125		
Berkeley College of Business - Waldwick	9,675					
(H) Brookdale Community College***		3,188	6,376			
Burdette Tomlin Memorial Hosp School of Xray Tech		750	750			
(H) Burlington County College		1,469	3,081			
(H) Camden County College		1,594	1,594			
Charles E Gregory School of Nursing	2,500				ļ	
Christ Hospital School of Nursing	3,266			500		
Cittone Institute**						
(H) County College of Morris***		2,980	4,051			
(H) Cumberland County College***		2,952	5,760	<u> </u>	ļ	
(H) Devry Technical Institute	5,609					
Ducret School of Arts	6,000			1,600	 	
Elizabeth Caneral Medical Center-School Rad Sci	4,613					<u> </u>
Englewood Hospital and Medical Center Sch of Rad	1,500				J	
Englewood Hospital Medical Center School of Nrsg	5,025			1,260	ļ	
(H) Essex County College***		2,979	4,365			<u> </u>
(H) Gloucester County College		1,616	5,844		1	
Hackensack Medical Center School of Radiography	2,500					
Helene Fuld Medical Center Program of Radiography	1,000]	<u> </u>	
Helene Fuld School of Nursing	1,420	· · -		500		
Helene Fuld School of Nursing in Camden County**						
Holy Name Hospital School of Nursing	5,037			2,373	3	
Hudson Area School of Radiologic Technology	1,750					
(H) Hudson County Community College***		2,625	3,809	1		



State or other area, and institution New Jersey — continued Joe Kubert School of Cartoon and Graphic Art Katharine Giobs School — Piscataway (H) Katharine Gibbs School — Montclair (H) Mercer Courity Community College*** Metropolitan Technical Institute (H) Middlesex County College*** Monmouth Medical Center School of Radiologic Techn Mountainside Hospital School of Radiography Muhlenberg Regional Medical Center School of Rad** Mi — enberg Regional Medical Center School of Nurs Newark School of Fine and Industrial Arts (H) Ocean County College*** Our Lady of Lourdes School of Nursing (H) Overlook Hospital School of Radiography Pascack Valley Hospital School of Radiography Pascack Valley Community College Pennco Tech (H) Raritan Valley Community College Pennco Tech Saint Francis Hospital School of Nursing Saint Michael's Medical Center School of Nursing Saint Michael's Medical Center School of Radiography (H) Salem Community College SJHS School of Radiologic Technology Solberg Flight Training Center (H) Sussex County Community College*** The Cittone Institute The Mountainside Hospital School of Nursing (H) Union County College***	7,695 7,370 7,495 6,860 2,475 1,000 5,100 1,750 1,000 11,945 1,000 3,067 2,772 850	750 3,000 750 3,064	ic Out-of- state Dollars- 4,032 3,000 1,500 5,961	360 1,300	Board	Meals per week
New Jersey — continued Joe Kubert School of Cartoon and Graphic Art Katharine Globs School — Piscataway (H) Katharine Globs School — Montclair (H) Mercer Courity Community College*** Mercer Medical Center School of Nursing** Metropolitan Technical Institute (H) Middlesex County College*** Monmouth Medical Center School of Radiologic Techn Mountainside Hospital School of Radiography Muhlenberg Regional Medical Center School of Nurs Newark School of Fine and Industrial Arts (H) Ocean County College*** Our Lady of Lourdes School of Nursing (H) Overlook Hospital School of Radiography Pascack Valley Hospital School of Radiography Pascack Valley Hospital School of Radiography Pennco Tech (H) Raritan Valley Community College Pennco Tech Saint Francis Medical Center School of Nursing (H) Saint Francis Medical Center School of Nursing Saint Michael's Medical Center School of Nursing Saint Michael's Medical Center School of Nursing Saint Michael's Medical Center School of Nursing Saint Michael's Medical Center School of Nursing Saint Michael's Medical Center School of Nursing Saint Michael's Medical Center School of Nursing Saint Michael's Medical Center School of Nursing Saint Michael's Medical Center School of Nursing Saint Michael's Medical Center School of Nursing Saint Michael's Medical Center School of Nursing Solberg Flight Training Center (H) Sussex County Community College SJHS School of Radiologic Technology Solberg Flight Training Center The Mountainside Hospital School of Nursing	7,695 7,370 7,495 6,860 2,475 1,000 5,100 3,697 1,750 1,000 11,945 1,000 3,067 2,772	2,472 3,000 750 3,064	3,000 1,500 5,961	2,300 360 1,300	Board	
New Jersey — continued Joe Kubert School of Cartoon and Graphic Art Katharine Globs School — Piscataway (H) Katharine Globs School — Montclair (H) Mercer Courity Community College*** Mercer Medical Center School of Nursing** Metropolitan Technical Institute (H) Middlesex County College*** Monmouth Medical Center School of Radiologic Techn Mountainside Hospital School of Radiography Muhlenberg Regional Medical Center School of Nurs Newark School of Fine and Industrial Arts (H) Ocean County College*** Our Lady of Lourdes School of Nursing (H) Overlook Hospital School of Radiography Pascack Valley Hospital School of Radiography Pascack Valley Hospital School of Radiography Pennco Tech (H) Raritan Valley Community College Pennco Tech Saint Francis Medical Center School of Nursing (H) Saint Francis Medical Center School of Nursing Saint Michael's Medical Center School of Nursing Saint Michael's Medical Center School of Nursing Saint Michael's Medical Center School of Nursing Saint Michael's Medical Center School of Nursing Saint Michael's Medical Center School of Nursing Saint Michael's Medical Center School of Nursing Saint Michael's Medical Center School of Nursing Saint Michael's Medical Center School of Nursing Saint Michael's Medical Center School of Nursing Saint Michael's Medical Center School of Nursing Solberg Flight Training Center (H) Sussex County Community College SJHS School of Radiologic Technology Solberg Flight Training Center The Mountainside Hospital School of Nursing	7,695 7,370 7,495 6,860 2,475 1,000 5,100 3,697 1,750 1,000 11,945 1,000 3,067 2,772	2,472 3,000 750 3,064 1,860	3,000 1,500 5,961	2,300 360 1,300	Board	Week
Joe Kubert School of Cartoon and Graphic Art Katharlne Giobs School – Piscataway (H) Katharlne Gibbs School – Montclair (H) Mercer Courty Community College*** Mercer Medical Center School of Nursing** Metropolitan Technical Institute (H) Middlesex County College*** Monmouth Medical Center School of Radiologic Techn Mountainside Hospital School of Radiologic Techn Mountainside Hospital School of Radiography Muhlenberg Regional Medical Center School of Rad** Millenberg Regional Medical Center School of Nurs Newark School of Fine and Industrial Arts (H) Ocean County College*** Our Lady of Lourdes School of Nursing (H) Overlook Hospital School of Radiography Pascack Valley Hospital School of Radiography (H) Passalc County Community College Pennco Tech (H) Raritan Valley Community College Pennco Tech Saint Francis Medical Center School of Nursing (H) Saint Francis Medical Center School of Radiography (H) Salem Community College SJHS School of Radiologic Technology Solberg Flight Training Center The Cittone Institute The Mountainside Hospital School of Nursing	7,370 . 7,495	750 3,064 1,860	3,000 1,500 5,961 3,720	360 1,300 1,400		
Joe Kubert School of Cartoon and Graphic Art Katharine Giobs School – Piscataway H) Katharine Giobs School – Montclair H) Mercer County Community College*** Mercer Medical Center School of Nursing** Metropolitan Technical Institute H) Middlesex County College*** Monmouth Medical Center School of Radiologic Techn Mountainside Hospital School of Radiography Muhlenberg Regional Medical Center School of Rad** Millienberg Regional Medical Center School of Nurs Newark School of Fine and Industrial Arts H) Ocean County College*** Our Lady of Lourdes School of Nursing H) Overlook Hospital School of Radiography Pascack Valley Hospital School of Radiography H) Passalc County Community College Pennco Tech H) Raritan Valley Community College*** Riverview Medical Center School of Nursing H) Saint Francis Medical Center School of Nursing Saint Michael's Medical Center School of Radiography H) Salem Community College SJHS School of Radiologic Technology Solberg Flight Training Center H) Sussex County Community College*** The Cittone Institute The Mountainside Hospital School of Nursing	7,370 . 7,495	750 3,064 1,860	3,000 1,500 5,961 3,720	360 1,300 1,400		
Katharlne Giobs School – Piscataway H) Katharlne Gibbs School – Montclair H) Mercer County Community College*** Mercer Medical Center School of Nursing** Metropolitan Technical Institute H) Middlesex County College*** Monmouth Medical Center School of Radiologic Techn Mountainside Hospital School of Radiography Muhlenberg Regional Medical Center School of Rad** Mi enberg Regional Medical Center – School of Nurs Newark School of Fine and Industrial Arts H) Ocean County College*** Our Lady of Lourdes School of Nursing H) Overlook Hospital School of Radiography Pascack Valley Hospital School of Radiography H) Passalc County Community College Pennco Tech H) Raritan Valley Community College*** Riverview Medical Center School of Nursing H) Saint Francis Medical Center School of Nursing Saint Michael's Medical Center School of Nursing Saint Michael's Medical Center School of Radiography H) Salem Community College SJHS School of Radiologic Technology Solberg Flight Training Center H) Sussex County Community College*** The Cittone Institute The Mountainside Hospital School of Nursing	7,370 . 7,495	750 3,064 1,860	3,000 1,500 5,961 3,720	360 1,300 1,400		
Katharlne Giobs School – Piscataway H) Katharlne Gibbs School – Montclair H) Mercer County Community College*** Mercer Medical Center School of Nursing** Metropolitan Technical Institute H) Middlesex County College*** Monmouth Medical Center School of Radiologic Techn Mountainside Hospital School of Radiography Muhlenberg Regional Medical Center School of Rad** Mi enberg Regional Medical Center – School of Nurs Newark School of Fine and Industrial Arts H) Ocean County College*** Our Lady of Lourdes School of Nursing H) Overlook Hospital School of Radiography Pascack Valley Hospital School of Radiography H) Passalc County Community College Pennco Tech H) Raritan Valley Community College*** Riverview Medical Center School of Nursing H) Saint Francis Medical Center School of Nursing Saint Michael's Medical Center School of Nursing Saint Michael's Medical Center School of Radiography H) Salem Community College SJHS School of Radiologic Technology Solberg Flight Training Center H) Sussex County Community College*** The Cittone Institute The Mountainside Hospital School of Nursing	7,370 . 7,495	750 3,064 1,860	3,000 1,500 5,961 3,720	360 1,300 1,400		
(H) Katharine Gibbs School — Montclair (H) Mercer County Community College*** Mercer Medical Center School of Nursing** Metropolitan Technical Institute (H) Middlesex County College*** Monmouth Medical Center School of Radiologic Techn Mountainside Hospital School of Radiography Muhlenberg Regional Medical Center School of Rad** Millenberg Regional Medical Center — School of Nurs Newark School of Fine and Industrial Arts (H) Ocean County College*** Our Lady of Lourdes School of Nursing (H) Overlock Hospital School of Radiography Pascack Valley Hospital School of Radiography (H) Passalc County Community College Pennco Tech (H) Raritan Valley Community College*** Riverview Medical Center School of Nursing (H) Saint Francis Medical Center School of Nursing Saint Michael's Medical Center School of Nursing Saint Michael's Medical Center School of Radiography (H) Salem Community College SJHS School of Radiologic Technology Solberg Flight Training Center H) Sussex County Community College*** The Cittone Institute The Mountainside Hospital School of Nursing	7,495 6,860 2,475 1,000 5,100 3,697 1,750 1,000 11,945 1,000 3,067 2,772	750 3,064 1,860	3,000 1,500 5,961 3,720	1,300		
H) Mercer County Community College*** Metropolitan Technical Institute (H) Middlesex County College*** Monmouth Medical Center School of Radiologic Techn Mountainside Hospital School of Radiography Muhlenberg Regional Medical Center School of Rad** Millenberg Regional Medical Center School of Nurs Newark School of Fine and Industrial Arts (H) Ocean County College*** Our Lady of Lourdes School of Nursing (H) Overlook Hospital School of Radiography Pascack Valley Hospital School of Radiography (H) Passalc County Community College Pennco Tech (H) Raritan Valley Community College*** Riverview Medical Center School of Nursing (H) Saint Francis Medical Center School of Nursing Saint Michael's Medical Center Sch of Radiography (H) Salem Community College SJHS School of Radiologic Technology Solberg Flight Training Center The Cittone Institute The Mountainside Hospital School of Nursing	5,100 3,697 1,750 1,000 11,945 1,000 3,067 2,772	750 3,064 1,860	3,000 1,500 5,961 3,720	1,300		
Metropolitan Technical Institute (H) Middlesex County College*** Monmouth Medical Center School of Radiologic Techn Mountainside Hospital School of Radiography Muhlenberg Regional Medical Center School of Rad** Millenberg Regional Medical Center School of Rad** Millenberg Regional Medical Center—School of Nurs Newark School of Fine and Industrial Arts (H) Ocean County College*** Our Lady of Lourdes School of Nursing (H) Overlook Hospital School of Radiography Pascack Valley Hospital School of Radiography (H) Passalc County Community College Pennco Tech (H) Raritan Valley Community College*** Riverview Medical Center School of Nursing (H) Saint Francis Medical Center School of Nursing Saint Michael's Medical Center School of Nursing Saint Michael's Medical Center School of Radiography (H) Salem Community College SJHS School of Radiologic Technology Solberg Flight Training Center H) Sussex County Community College*** The Cittone Institute The Mountainside Hospital School of Nursing	2,475 1,000 5,100 3,697 1,750 1,000 11,945 1,000 3,067 2,772	750 3,064 1,860	3,000 1,500 5,961 3,720	1,300		
Metropolitan Technical Institute H) Middlesex County College*** Monmouth Medical Center School of Radiologic Techn Mountainside Hospital School of Radiography Muhlenberg Regional Medical Center School of Rad** Muhlenberg Regional Medical Center—School of Rud** Muhlenberg Regional Medical Center—School of Nurs Newark School of Fine and Industrial Arts H) Ocean County College*** Our Lady of Lourdes School of Nursing H) Overlook Hospital School of Radiography Pascack Valley Hospital School of Radiography Pascack Valley Hospital School of Radiography H) Raritan Valley Community College Pennco Tech H) Raritan Valley Community College*** Riverview Medical Center School of Radiologic Tech Saint Francis Hospital School of Nursing H) Saint Francis Medical Center School of Nursing Saint Michael's Medical Center Sch of Radiography H) Salem Community College SJHS School of Radiologic Technology Solberg Flight Training Center H) Sussex County Community College*** The Cittone Institute The Mountainside Hospital School of Nursing	2,475 1,000 5,100 3,697 1,750 1,000 11,945 1,000 3,067 2,772	750 3,064 1,860	1,500 5,961 3,720	1,300		
H) Middlesex County College*** Monmouth Medical Center School of Radiologic Techn Mountainside Hospital School of Radiography Muhlenberg Regional Medical Center School of Rad** Millenberg Regional Medical Center School of Nurs Newark School of Fine and Industrial Arts (H) Ocean County College*** Our Lady of Lourdes School of Nursing (H) Overlook Hospital School of Radiography Pascack Valley Hospital School of Radiography (H) Passalc County Community College Pennco Tech (H) Raritan Valley Community College*** Riverview Medical Center School of Radiologic Tech Saint Francis Hospital School of Nursing (H) Saint Francis Medical Center School of Nursing Saint Michael's Medical Center Sch of Radiography (H) Salem Community College SJHS School of Radiologic Technology Solberg Flight Training Center (H) Sussex County Community College*** The Cittone Institute The Mountainside Hospital School of Nursing	2,475 1,000 5,100 3,697 1,750 1,000 11,945 1,000 3,067 2,772	750 3,064 1,860	1,500 5,961 3,720	1,300		
Monmouth Medical Center School of Radiologic Techn Mountainside Hospital School of Radiography Muhlenberg Regional Medical Center School of Rad** Millienberg Regional Medical Center - School of Nurs Newark School of Fine and Industrial Arts H) Ocean County College*** Our Lady of Lourdes School of Nursing H) Overlook Hospital School of Radiography Pascack Valley Hospital School of Radiography Pascack Valley Hospital School of Radiography H) Passalc County Community College Pennco Tech H) Raritan Valley Community College*** Riverview Medical Center School of Radiologic Tech Saint Francis Hospital School of Nursing H) Saint Francis Medical Center School of Nursing Saint Michael's Medical Center School of Radiography H) Salem Community College SJHS School of Radiologic Technology Solberg Flight Training Center H) Sussex County Community College*** The Cittone Institute The Mountainside Hospital School of Nursing	1,000 5,100 3,697 1,750 1,000 11,945 1,000 3,067 2,772	750 3,064 1,860	1,500 5,961 3,720	1,300		
Mountainside Hospital School of Radiography Muhlenberg Regional Medical Center School of Rad** Millianserg Regional Medical Center - School of Nurs Newark School of Fine and Industrial Arts (H) Ocean County College*** Our Lady of Lourdes School of Nursing (H) Overlook Hospital School of Radiography Pascack Valley Hospital School of Radiography Pascack Valley Hospital School of Radiography (H) Passalc County Community College Pennco Tech (H) Raritan Valley Community College*** Riverview Medical Center School of Radiologic Tech Saint Francis Hospital School of Nursing (H) Saint Francis Medical Center School of Nursing Saint Michael's Medical Center School of Radiography (H) Salem Community College SJHS School of Radiologic Technology Solberg Flight Training Center (H) Sussex County Community College*** The Cittone Institute The Mountainside Hospital School of Nursing	1,000 5,100 3,697 1,750 1,000 11,945 1,000 3,067 2,772	1,860	3,720	1,300		
Muhlenberg Regional Medical Center School of Rad** Missenberg Regional Medical Center - School of Nurs Newark School of Fine and Industrial Arts H) Ocean County College*** Our Lady of Lourdes School of Nursing H) Overlook Hospital School of Radiography Pascack Valley Hospital School of Radiography Passalc County Community College Pennco Tech H) Raritan Valley Community College*** Riverview Medical Center School of Radiologic Tech Saint Francis Hospital School of Nursing H) Saint Francis Medical Center School of Nursing Saint Michael's Medical Center Sch of Radiography H) Salem Community College SJHS School of Radiologic Technology Solberg Flight Training Center H) Sussex County Community College*** The Cittone Institute The Mountainside Hospital School of Nursing	5,100 3,697 1,750 1,000 11,945 1,000 3,067 2,772	1,860	3,720	1,400		
Minimizer Regional Medical Center - School of Nurs Newark School of Fine and Industrial Arts H) Ocean County College*** Our Lady of Lourdes School of Nursing H) Overlook Hospital School of Radiography Pascack Valley Hospital School of Radiography H) Passalc County Community College Pennco Tech H) Raritan Valley Community College*** Riverview Medical Center School of Radiologic Tech Saint Francis Hospital School of Nursing H) Saint Francis Medical Center School of Nursing Saint Michael's Medical Center Sch of Radiography H) Salem Community College SJHS School of Radiologic Technology Solberg Flight Training Center H) Sussex County Community College*** The Cittone Institute The Mountainside Hospital School of Nursing	3,697 1,750 1,000 11,945 1,000 3,067 2,772	1,860	3,720			
Newark School of Fine and Industrial Arts H) Ocean County College*** Our Lady of Lourdes School of Nursing H) Overlook Hospital School of Radiography Pascack Valley Hospital School of Radiography H) Passalc County Community College Pennco Tech H) Raritan Valley Community College*** Riverview Medical Center School of Radiologic Tech Saint Francis Hospital School of Nursing H) Saint Francis Medical Center School of Nursing Saint Michael's Medical Center Sch of Radiography H) Salem Community College SJHS School of Radiologic Technology Solberg Flight Training Center H) Sussex County Community College*** The Cittone Institute The Mountainside Hospital School of Nursing	3,697 1,750 1,000 11,945 1,000 3,067 2,772	1,860	3,720			
H) Ocean County College*** Our Lady of Lourdes School of Nursing H) Overlook Hospital School of Radiography Pascack Valley Hospital School of Radiography H) Passalc County Community College Pennco Tech H) Raritan Valley Community College*** Riverview Medical Center School of Radiologic Tech Saint Francis Hospital School of Nursing H) Saint Francis Medical Center School of Nursing Saint Michael's Medical Center Sch of Radiography H) Salem Community College SJHS School of Radiologic Technology Solberg Flight Training Center H) Sussex County Community College*** The Cittone Institute The Mountainside Hospital School of Nursing	1,750 1,000 11,945 1,000 3,067 2,772	1,860	3,720			
Our Lady of Lourdes School of Nursing (H) Overlook Hospital School of Radiography Pascack Valley Hospital School of Radiography H) Passalc County Community College Pennco Tech H) Raritan Valley Community College*** Riverview Medical Center School of Radiologic Tech Saint Francis Hospital School of Nursing H) Saint Francis Medical Center School of Nursing Saint Michael's Medical Center School of Radiography H) Salem Community College SJHS School of Radiologic Technology Solberg Flight Training Center H) Sussex County Community College*** The Cittone Institute The Mountainside Hospital School of Nursing	1,750 1,000 11,945 1,000 3,067 2,772	1,860	3,720			
H) Overlook Hospital School of Radiography Pascack Valley Hospital School of Radiography H) Passalc County Community College Pennco Tech H) Raritan Valley Community College*** Riverview Medical Center School of Radiologic Tech Saint Francis Hospital School of Nursing H) Saint Francis Medical Center School of Nursing Saint Michael's Medical Center School of Radiography H) Salem Community College SJHS School of Radiologic Technology Solberg Flight Training Center H) Sussex County Community College*** The Cittone Institute The Mountainside Hospital School of Nursing	1,750 1,000 11,945 1,000 3,067 2,772					
Pascack Valley Hospital School of Radiography H) Passalc County Community College Pennco Tech H) Raritan Valley Community College*** Riverview Medical Center School of Radiologic Tech Saint Francis Hospital School of Nursing H) Saint Francis Medical Center School of Nursing Saint Michael's Medical Center School of Radiography H) Salem Community College SJHS School of Radiologic Technology Solberg Flight Training Center H) Sussex County Community College*** The Cittone Institute The Mountainside Hospital School of Nursing	1,000 11,945 1,000 3,067 2,772					
H) Passalc County Community College Pennco Tech H) Raritan Valley Community College*** Riverview Medical Center School of Radiologic Tech Saint Francis Hospital School of Nursing H) Saint Francis Medical Center School of Nursing Saint Michael's Medical Center Sch of Radiography H) Salem Community College SJHS School of Radiologic Technology Solberg Flight Training Center H) Sussex County Community College*** The Cittone Institute The Mountainside Hospital School of Nursing	11,945 1,000 3,067 2,772					
Pennco Tech H) Raritan Valley Community College*** Riverview Medical Center School of Radiologic Tech Saint Francis Hospital School of Nursing H) Saint Francis Medical Center School of Nursing Saint Michael's Medical Center Sch of Radiography H) Salem Community College SJHS School of Radiologic Technology Solberg Flight Training Center H) Sussex County Community College*** The Cittone Institute The Mountainside Hospital School of Nursing	1,000 3,067 2,772					
H) Raritan Valley Community College*** Riverview Medical Center School of Radiologic Tech Salnt Francis Hospital School of Nursing H) Saint Francis Medical Center School of Nursing Saint Michael's Medical Center School of Radiography H) Salem Community College SJHS School of Radiologic Technology Solberg Flight Training Center H) Sussex County Community College*** The Cittone Institute The Mountainside Hospital School of Nursing	1,000 3,067 2,772	2,932	5,668			
Riverview Medical Center School of Radiologic Tech Saint Francis Hospital School of Nursing (H) Saint Francis Medical Center School of Nursing Saint Michael's Medical Center Sch of Radiography (H) Salem Community College SJHS School of Radiologic Technology Solberg Flight Training Center (H) Sussex County Community College*** The Cittone Institute The Mountainside Hospital School of Nursing	3,067 2,772					
Saint Francis Hospital School of Nursing (H) Saint Francis Medical Center School of Nursing Saint Michael's Medical Center Sch of Radiography (H) Salem Community College SJHS School of Radiologic Technology Solberg Flight Training Center (H) Sussex County Community College*** The Cittone Institute The Mountainside Hospital School of Nursing	3,067 2,772				i	
Saint Francis Medical Center School of Nursing Saint Michael's Medical Center Sch of Radiography Salem Community College SJHS School of Radiologic Technology Solberg Flight Training Center Sussex County Community College*** The Cittone Institute The Mountainside Hospital School of Nursing	2,772			1,000		
Saint Michael's Medical Center Sch of Radiography (H) Salem Community College SJHS School of Radiologic Technology Solberg Flight Training Center (H) Sussex County Community College*** The Cittone Institute The Mountainside Hospital School of Nursing		1				~
H) Salem Community College SJHS School of Radiologic Technology Solberg Flight Training Center H) Sussex County Community College*** The Cittone Institute The Mountainside Hospital School of Nursing						
SJHS School of Radiologic Technology Solberg Flight Training Center H) Sussex County Community College*** The Cittone Institute The Mountainside Hospital School of Nursing	}	1,765	1,765			
Solberg Flight Training Center H) Sussex County Community College*** The Cittone Institute The Mountainside Hospital School of Nursing	770		1,1,50			
H) Sussex County Community College*** The Cittone Institute The Mountainside Hospital School of Nursing	14,000					
The Cittone Institute The Mountainside Hospital School of Nursing	11,000	3,231	4,809			
The Mountainside Hospital School of Nursing	6,000	- 0,201	4,003			
	2,899			1,190		
	2,000	2,912	5,544	1,130		
Valley Hospital School of Xray Technology	750	2,312	3,044			
(H) Warren County Community College***	750	2,952	4,428			
West Jersey Hospital School of Radiologic Techn	800	2,502	4,420			
Winifred B Baldwin School of Nursing	2,500			600		
- The second of the second of	2,500			000		
New Mexico						
State average+-	6,191	705	1,461	940	1,341	17
(H) Albuquerque Technical Vocational Institute		606	1,686			
Aztech College	10,064	606	1,000			
H) Clovis Community College	10,004		1 500			
H) Eastern New Mexico University - Roswell Campus		574 660	1,558	1 004	1 000	
H) Eastern New Mexico University - Ruidoso		528	1,812	1,034	1,226	<u>v</u>
H) Institute of American Indian Arts			1,584	1 470	1 71 6	
International Business College	2 600	1,915	1,915	1,470	1,716	20
H) ITT Technical Institute	3,600	_ _				
Luna Vocational Technical Institute***	5,651					
New Mexico Academy of Massage and Adv Healing Arts**		620	1,292		620	5
H) New Mexico Junior College***						
H) New Mexico Junior College		740	860	1,450	1,750 1,800	19 21



	Tuition ar	nd require				Mosts	
	Pub					Meals per	
man and the state of the	Deliverha	in-	Out-of- state	Room	Board	week	
State or other area, and institution	Private	state	– State – Dollars – –	HOOM	Dualu	WESK	
New Mayies a partirused							
New Mexico continued							
H) New Mixico State University – Alamogordo***		792	1,896				
H) New Mexico State University - Carlsbad***		840	1,944				
H) New Mexico State University - Dona Ana***		864	1,968	1,486	1,486	17	
H) New Mexico State University - Grants***		720	1,824				
H) Northern New Mexico Community College		838	1,518	640	2,128	19	
H) Parks College	6,350						
Pima Medical Institute	5,479						
H) San Juan College		360	600				
H) Santa Fe Community College***		506	1,106				
Southwestern Indian Polytechnic Institute		60	60	0	0	21_	
The Art Center	6,000						
Tucumcari Area Vocational School		80	80				
H) University of New Mexico – Gallup Branch		624	1,536				
H) University of New Mexico - Los Alamos		653	1,186				
H) University of New Mexico - Valencia Campus		648	1,632				
New York							
				2 / 22			
State average+-	5,066	2,119	3,914	2,180	1,706	18	
		4 700	0.400				
H) Adirondack Community College		1,798	3,498		871	5	
Albany Memorial Hospital School of X-Ray Techn	600				0/1		
Allie I I I I I I I I I I I I I I I I I I I	1,250	_					
Allied Health Program in Orthoptics and Opth Techn	4,500						
Alvin Ailey American Dance Center H) American Academy McAlister Inst of Funeral Serv	5,135						
H) American Academy of Dramatic Arts	7,975						
American Musical and Dramatic Academy	7,750			3,800			
H) Arnot-Ogden Medical Center School of Nursing	7,742			2,737	2,300	V	
Arnot-Ogden Medical Center School of Rad Techn	3,425			.,,			
Bayley Seton Hospital School Physicians Assistant	7,850					İ	
Bellevue Hospital Center School of Rad Techn		2,100	2,100			 	
H) Berkeley College	9,195			2,700	2,400	٧	
(H) Berkeley School of New York	9,150						
H) Bramson Ort Technical Institute	5,520					<u> </u>	
H) Briarcliffe School	7,100						
H) Broome Community College		1,940	3,770				
(H) Bryant and Stratton Bus Inst-Syracuse Penn Can	5,760			ļ	-	ļ	
(H) Bryant and Stratton Business InstMain Syracuse	5,785			2,400	1,980	18	
H) Bryant and Stratton Business Institute – Albany	5,760			_		ļ	
H) Bryant and Stratton Business Institute – Buffalo	6,960		ļ	ļ		ļ	
H) Bryant and Stratton Business Institute – Estn Hills	7,680					ļ	
H) Bryant and Stratton Business Institute - Lackawanna	7,865		ļ			 	
H) Bryant and Stratton Business Institute - Rochester	5,760		ļ	ļ	ļ	ļ	
Business Informatics Center Inc**			-		L	ļ	
H) Catholic Medical Center School of Nursing	4,000			<u> </u>			
Catholic Medical Center - Program of Radiography	2,000				ļ	 	
(H) Cayuga County Community College		2,179	4,169	·	 	 -	
(H) Central City Business Institute	4,975			3,000	*	15	
Central Suffolk School of Radiologic Technology	1,625		<u> </u>			<u> </u>	
Circle in the Square Theater School	5,250		1	1	1	1	

	Tuition and required fees		d fees			
		Pub		j		Meals
		In-	Out-of-	}		bet
State or other area, and institution	Private	state	state	Room	Board	week
New York - continued			-Dollars			
New York — Continued						<u> </u>
(H) Clinton Community College	- +	1,845	3,580			
(H) Cochran School of Nursing	8,390	1,010	0,000			
(H) Columbia - Greene Community College	0,000	1,856	3,596			-
(H) Corning Community College		2,240	4,340			
Crouse Irving Memorial Hospital School of Nursing	4,503			1,800	1,000	. 10
(H) CUNY Borough of Manhattan Community College		2,182	2,758		.,	
(H) CUNY Bronx Community College		2,202	2,778			
(H) CUNY Hostos Community College		2,144	2,720			
(H) CUNY Kingsborough Community College		2,194	2,770			
(H) CUNY La Guardia Community College		2,204	2,780			
(H) CUNY Queensborough Community College		2,202	2,778			
CVPH Medical Center School of Radiologic Techn	3,000					
Dance Theatre of Harlem Inc	990					
Dorothea Hopfer School of Nursing-Mt Vernon Hosp	7,269			2,200		
Drake Business School - New York	6,140			2,115		
Drake Business School – Flushing	6,140			2,115		
Drake Business School - Bronx	6,140			2,115		
Druke Business School-Staten Island	6,140			2,115	*	v
(H) Dutchess Community College		1,845	3,595			
Elim Bible Institute	3,622			3,360	*	21
Ellis Hospital School of Nursing	3,222					
Elmira Business Institute	6,100					
Elohim Bible Mission Incorporated (H) Empire State Baptist Seminary	2,000			2,500		
(H) Erie Community College – City Campus	2,925	2.050	4.000			
(H) Erie Community College - North Campus	- 	2,050 2,050	4,030			
(H) Erie Community College – South Campus	 	2,050	4,030			
Febbraio School of Music**		2,000	4,030			
(H) Finger Lakes Community College		2,010	3,890			
(H) Fulton-Montgomery Community College		2,071	4,045			
(H) Genesee Community College		2,050	3,750			
Genesee Hospital School of Radiologic Technology		1,025	1,025		-	
Glens Falls Hospital Radiologic Technology Program	650	1,020	1,020			
(H) Helene Fuld School of Nursing	6,325					
(H) Herkimer County Community College	9,500	2,060	4,880		900	
(H) Hudson Valley Community College		1,661	3,411			
(H) Institute of Design and Construction	3,290					
(H) Interboro Institute	8,100					
Interfaith Medical Center School of Nursing	4,950			750		
(H) Jamestown Business College	5,125					
(H) Jamestown Community College		2,180	4,160			
(H) Jamestown Community College - Catiaraugus County		2,180	4,160			
(H) Jefferson Community College		1,833	3,441			
Joffrey Ballet School - American Ballet Center	6,700					
(H) Katharine Gibbs School - Melville	8,196					
(H) Katharine Gibbs School - New York City	8,065]		
Long Island Business Institute	6,800					
(H) Long Island College Hospital School of Nursing	6,614					
Long Island College Hospital School of Radiology	3,200					
Machine Shorthand Institute	1,800					
Machon Chana Jewish Womens College**						



		nd required Publ				Meals
	-	ln-	Out-of-	Room		per week
t to attachtom	Private	state	state		Board	
State or other area, and institution			Dollars -			
New York continued						
New York Continued						
H) Maria Coilege of Albany	4,700					
Martha Graham School of Contemporary Dance Inc	4,000				1 222	
H) Mater Dei College	5,645			1,770	1,820	20
Memorial Hospital School of Nursing	3,520					
Memorial Hospital School of Radiation Ther Techn	1,250					
H) Merce Cunningham Studio	3,395					
Mercy Medical Center School of Radiography	2,500			1.000		
H) Millard Fillmore Hospital School of Nursing	3,360			1,000	*	21
Millard Fillmore Hospital School of Rad Techn	2,200	0.045	4.045	5,300 2,100	1,660	14
H) Mohawk Valley Community College		2,215	4,315	2,100	1,000	
H) Mohawk Valley Community College Rome Branch		2,215	4,315			
H) Monroe College Main Campus	5,040					
(H) Monroe College – New Rochelle	5,040	0.004	A 20A			
(H) Monroe Community College		2,284	4,384 3,868			
(H) Nassau Community College	7.700	2,018	3,000			
National Academy School of Fine Arts	5,700					
Neighborhood Playhouse School of the Theater	5,800					
New York Institute of Credit**						
New York University Medical Center Allied Hith Ed	6,500					i
Newspapers Institute of America - Writers Institute**		2.050	4,020			
(H) Niagara County Community College	4.500	2,050	4,020			
Nikolais and Louis Dance Lab	1,500	2,115	4,115			
(H) North Country Community College		2,115	4,115			
(H) North Country Community College - Malone		2,115	4,115			
(H) North Country Community College - Ticonderoga	4,685	2,110	7,110			ļ — — —
(H) Olean Business Institute	4,000					
On the Record School of Reporting**		2,092	6,092			
(H) Onondaga Community College		1,885				T
(H) Orange County Community College		4,900	 			
Oswego County Boces	9,810	4,500	1,000	1,975	2,190	19
(H) Paul Smiths College of Arts and Science	3,000					
Peninsula Hospital Center School of Rad Technology	6,710					
(H) Phillips Beth Israel School of Nursing	4,710		 			
(H) Plaza Business Institute	4,030		 	2,950	*	15
Practical Bible Training School	13,298		-	4,076) V
(H) Pratt Manhattan—A Division of Pratt Institute	10,200	 	 	 		
Queensboro Institute of Music**						
Rabbinical College of Queens**	18,000	†				
Richmor Aviation Flight School	10,000	 				
Rika Breuer Teachers Seminary**	5,100	 				
(H) Rochester Business Institute		2,257	4,307			
(H) Rockland Community College	6,826		1	2,420	2,42	0 1
(H) Sage Junior College of Albany	4,710	+	 	2,000		
(H) Saint Elizabeth Hospital School of Nursing	5,100			1	1	
Saint James Mercy Hospital – School of Nursing	2,400		1	1		
Saint Lukes Memorial Hospital Center	6,700		+	1		
Saint Vincents Hospital School of Nursing	900				0	0 2
Salvation Army School for Officers Training	3,950			3,48		2
Samaritan Hospital School of Nursing	2,050			3,00		2
(H) Sara Schenirer Teachers Seminary (H) Schenectady County Community College		1,89	3 3,69		1	



	Tuition and required fees					
State or other area, and institution	Pub			ļ		Meals
	D.	ln-	Out-of-			per
Citate of other area, and institution	Private	state	state -Dollars	Room	Board	week
New York — continued			-Dollars	 		
School of Horticulture	4.500					
Simmons Institute of Funeral Service Inc	4,500					
Simmons School	6,250					
Sisters of Charity Hospital School of Nursing	7,900					
South Nassau Community Hospital Sch of Xray Techn	3,887					
Spanish – American Institute	1,500					
Spencer Business Institute	4,800					
St Elizabeth Hospital School of Radiology	5,200					
St James Mercy. Hospital School of Radiography	2,000			1,600	*	21
St Josephs Hospital Health Center School of Nurs	3,000					
St Vincents Medical Center of Richmond Sch of Nurs	3,631			1,700		
Stenograhic Institute – Western New York**	2,740					
(H) Stenotype Academy						
(H) Suffolk County Community College—Ammerman Campus	6,300					
(H) Suffolk County Community College - Ammerman Campus		1,972	3,822			
(H) Suffolk County Community College – Eastern Campus (H) Suffolk County Community College – Western Campus		1,972	3,822			
(H) Sullivan County Community College — Western Campus		1,972	3,822			
(H) SUNY College of Agric and Techn at Morrisville		2,050	3,950			
(H) SUNY College of Technology at Canton		2,905	6,805	2,640	1,860	19
(H) SUNY College of Technology at Canton	+	2,919	6,819	2,620	1,870	19
(H) SUNY College of Technology at Deini		2,945	6,845	2,604	2,150	19
(H) SUNY Ulster County Community College		1,984	3,854			
SUNY Westchester Commmunity College Taylor Business Institute		2,168	5,093			
H) Technical Career Institutes	6,720					
The Pace Business School	5,550					
	4,995					
The Sonia Moore Studio of the Theatre@						
Tompkins Community Hospital School of Rad Techn	1,000					
H) Tompkins - Cortland Community College	-i	2,245	4,345			
H) Trocaire College	5,600					
United Hospital Medical Center Sch of Rad Techn	2,420					
H) Utica School of Commerce	4,400					
Veteran Administration Hospital Sch of Rad Techn		500	500			
H) Villa Maria College Buffalo	5,830					
H) Westchester Business Institute	9,405					
Winthrop-University Hospital Prog of Radiography	2,000					
Womens Christian Assoc Hospital Sch of Xray Techn	750					
H) Wood-Tobe-Coburn School	8,160					
Yeshiva Gedolah of Midwood	4,500			2,000	*	21
North Carolina						
·	 					
State average+-	3,926	590	4,416	2,007	1,751	19
d) Alamance Community College						
H) Anson Community College	 -	578	4,536			
Asheville Buncombe Technical Community College	·	577	4,536			
Atlantic Aero**	 	578	4,535			
H) Beaufort County Community College						
Bladen Community College Bladen Community College	 	575	4,533			
	ļ- <u></u>	587	4,545			
H) Blue Ridge Community College H) Brevard College		587	4,545			
1) DIEVAIU COIlege	6,545		1-	1,600	2,050	21



			uition and required fees Public			Manda
	- } - ⊢					Meals
	.	In-	Out-of-	Poom	D	per week
State or other area, and institution	Private	state	state	Room	Board	Week
			–Dollars––			
North Carolina - continued						
D. Davinski Community College		581	4,539			
Brunswick Community College Caldwell Community College and Technical Insti ⁻⁺	- - - - - - - - -	578	4,536			
H) Cape Fear Community College		575	4,534			
Carolinas Medical Center	400		4,004			
H) Carteret Community College		572	4,530			
H) Catawba Valley Community College		575	4,533			
H) Cecils Junior College	4,150	0,0	- 1,000			
H) Central Carolina Community College	1,100	578	4,536			
Central Piedmont Community College		572	4,530			
H) Cleveland Community College	-	585	4,543		_	
H) Coastal Carolina Community College		578	4,536			
d) College of the Albemarie	<u> </u>	585	4,543	-		
d) Craven Community College		584	4,542			
H) Davidson County Community College		579	4,538			_
H) Durham Technical Community College		575	4,533			
H) Edgecombe Community College		575	4,533			
H) Fayetteville Technical Community College		569	4,527			
H) Forsyth Technical Community College		577	4,535		-	
H) Gaston College		575	4,533			
H) Guilford Technical Community College		587	4,546			
H) Halifax Community College		577	4,536			_
H) Haywood Community College	<u> </u>	576	4,535			
H) Isothermal Community College		585	4,543			
H) James Sprunt Community College		580	4,539			
H) Johnston Community College		578	4,536			
H) Lenoir Community College		584	4,543			,
H) Louisburg College	6,249			1,575	1,460	19
H) Louise Harkey School of Nursing-Cabarrus Mem Hosp	3,880			1,000		
H) Martin Community College		575	4,533			
H) Mayland Community College		581	4,539			
H) McDowell Technical Community College@						
Mercy School of Nursing	2,558			1,800		
H) Mitchell Community College		582	4,540			[
H) Montgomery Community College		569	4,527			<u> </u>
Moses H Cone Memorial Hospital School of Rad Techn	125					
H) Nash Community College		578	4,536			
North Carolina Center for Applied Textile Techn		559	4,515			
Northern Hospital of Surry Co Sch of Med Lab Tech**						
H) Pamlico Community College		572	4,530			
H) Peace College	5,220			3,160	1,280	2
H) Piedmont Community College		584	4,542			ļ
H) Pitt Community College		578	4,536			
Presbyterian Hospital School of Nursing	3,620			1,800		1
(H) Randolph Community College		578	4,537			<u> </u>
(H) Richmond Community College		584	4,542			
(H) Roanoke - Chowan Community College		581	4,539			<u> </u>
(H) Robeson Community College		575	4,533			
(H) Rockingham Community College		584	4,542	<u> </u>	1	
(H) Rowan-Cabarrus Community College		581	4,539			L
(H) Saint Marys College	6,680	<u> </u>	1	3,620	2,215	2



North Carolina — continued (H) Sampson Community College (H) Southeastern Community College (H) Southwestern Community College (H) Stanly Community College (H) Surry Community College (H) Tri—County Community College (H) Vance—Granville Community College (H) Wake Technical Community College (H) Wayne Community College (H) Wayne Community College (H) Western Piedmont Community College (H) Wilkes Regional Medical Center (H) Wilson Technical Community College North Dakota State average+—	Frivate	Fub In- state 587 578 585 575 578 575 569 584 566 1,400 584 578 583 450 578	1ic Out-of- state	1,500	1,750	Meals per week
North Carolina — continued (H) Sampson Community College (H) Southeastern Community College (H) Southwestern Community College (H) Stanly Community College (H) Surry Community College (H) Tri—County Community College (H) Vance—Granville Community College (H) Wake Technical Community College (H) Wayne Community College (H) Wayne Community College (H) Western Piedmont Community College (H) Wilkes Regional Medical Center (H) Wilson Technical Community College North Dakota State average+—		587 578 585 575 578 575 569 584 566 1,400 584 578 583 450 578	4,545 4,536 4,534 4,536 4,533 4,528 4,542 4,524 1,400 4,542 4,536 4,536 4,536 4,536 4,536	1,500		week
North Carolina — continued (H) Sampson Community College (H) Southeastern Community College (H) Southwestern Community College (H) Stanly Community College (H) Surry Community College (H) Tri—County Community College (H) Vance—Granville Community College (H) Wake Technical Community College (H) Wayne Community College (H) Wayne Community College (H) Western Piedmont Community College (H) Wilkes Regional Medical Center (H) Wilson Technical Community College North Dakota State average+—		587 578 585 575 578 575 569 584 566 1,400 584 578 583 450 578	4,545 4,536 4,544 4,536 4,533 4,528 4,542 4,524 1,400 4,542 4,536 4,541 450 4,536	1,500		
(H) Sampson Community College (H) Sandhills Community College (H) Southeastern Community College (H) Southwestern Community College (H) Stanly Community College (H) Surry Community College (H) Tri – County Community College (H) Vance – Granville Community College (H) Wake Technical Community College Watts School of Nursing (H) Wayne Community College (H) Western Piedmont Community College (H) Wilkes Community College (H) Wilkes Regional Medical Center (H) Wilson Technical Community College North Dakota State average+—	1,425	578 585 575 578 575 569 584 566 1,400 584 578 583 450 578	4,545 4,536 4,544 4,534 4,536 4,533 4,528 4,542 4,524 1,400 4,542 4,536 4,541 450 4,536		1,750	15
H) Sampson Community College H) Sandhills Community College H) Southeastern Community College H) Southwestern Community College H) Stanly Community College H) Surry Community College H) Tri – County Community College H) Vance – Granville Community College H) Wake Technical Community College Watts School of Nursing H) Wayne Community College H) Western Piedmont Community College H) Wilkes Community College Wilkes Regional Medical Center H) Wilson Technical Community College North Dakota State average + –	1,425	578 585 575 578 575 569 584 566 1,400 584 578 583 450 578	4,536 4,544 4,534 4,536 4,533 4,528 4,542 4,524 1,400 4,542 4,536 4,541 450 4,536		1,750	15
H) Sandhills Community College H) Southeastern Community College H) Southwestern Community College H) Stanly Community College H) Surry Community College H) Tri—County Community College H) Vance—Granville Community College H) Wake Technical Community College Watts School of Nursing H) Wayne Community College H) Western Piedmont Community College H) Wilkes Community College Wilkes Regional Medical Center H) Wilson Technical Community College North Dakota State average+—	1,425	578 585 575 578 575 569 584 566 1,400 584 578 583 450 578	4,536 4,544 4,534 4,536 4,533 4,528 4,542 4,524 1,400 4,542 4,536 4,541 450 4,536		1,750	15
H) Sandhills Community College H) Southeastern Community College H) Southwestern Community College H) Stanly Community College H) Surry Community College H) Tri-County Community College H) Vance-Granville Community College H) Wake Technical Community College Watts School of Nursing H) Wayne Community College H) Western Piedmont Community College H) Wilkes Community College H) Wilkes Community College Wilkes Regional Medical Center H) Wilson Technical Community College North Dakota State average+-	1,425	578 585 575 578 575 569 584 566 1,400 584 578 583 450 578	4,536 4,544 4,534 4,536 4,533 4,528 4,542 4,524 1,400 4,542 4,536 4,541 450 4,536		1,750	15
H) Southeastern Community College H) Southwestern Community College H) Stanly Community College H) Surry Community College H) Tri—County Community College H) Vance—Granville Community College H) Wake Technical Community College Watts School of Nursing H) Wayne Community College H) Western Piedmont Community College H) Wilkes Community College Wilkes Regional Medical Center H) Wilson Technical Community College North Dakota State average+—	1,425	585 575 578 575 569 584 566 1,400 584 578 583 450 578	4,544 4,534 4,536 4,533 4,528 4,542 4,524 1,400 4,542 4,536 4,541 450 4,536		1,750	15
H) Southwestern Community College H) Stanly Community College H) Surry Community College H) Tri—County Community College H) Vance—Granville Community College H) Wake Technical Community College Watts School of Nursing H) Wayne Community College (H) Western Piedmont Community College Wilkes Community College Wilkes Regional Medical Center (H) Wilson Technical Community College North Dakota State average+—	1,425	578 575 569 584 566 1,400 584 578 583 450 578	4,534 4,536 4,533 4,528 4,542 4,524 1,400 4,542 4,536 4,541 450 4,536		1,750	15
H) Stanly Community College H) Surry Community College H) Tri—County Community College H) Vance—Granville Community College H) Wake Technical Community College Watts School of Nursing H) Wayne Community College (H) Western Piedmont Community College (H) Wilkes Community College Wilkes Regional Medical Center (H) Wilson Technical Community College North Dakota State average+—	1,425	578 575 569 584 566 1,400 584 578 583 450 578	4,536 4,533 4,528 4,542 4,524 1,400 4,542 4,536 4,541 450 4,536		1,750	15
H) Surry Community College H) Tri—County Community College H) Vance—Granville Community College Watts School of Nursing H) Wayne Community College Wattern Piedmont Community College (H) Wilkes Community College Wilkes Regional Medical Center (H) Wilson Technical Community College North Dakota State average+—	1,425	575 569 584 566 1,400 584 578 583 450 578	4,533 4,528 4,542 4,524 1,400 4,542 4,536 4,541 450 4,536		1,750	15
(H) Tri-County Community College (H) Vance-Granville Community College (H) Wake Technical Community College Watts School of Nursing (H) Wayne Community College (H) Western Piedmont Community College (H) Wilkes Community College Wilkes Regional Medical Center (H) Wilson Technical Community College North Dakota State average+-	1,425	569 584 566 1,400 584 578 583 450 578	4,528 4,542 4,524 1,400 4,542 4,536 4,541 450 4,536		1,750	15
H) Vance-Granville Community College H) Wake Technical Community College Watts School of Nursing H) Wayne Community College (H) Western Piedmont Community College (H) Wilkes Community College Wilkes Regional Medical Center (H) Wilson Technical Community College North Dakota State average+-	1,425	566 1,400 584 578 583 450 578	4,542 4,524 1,400 4,542 4,536 4,541 450 4,536		1,750	15
H) Wake Technical Community College Watts School of Nursing H) Wayne Community College H) Western Piedmont Community College H) Wilkes Community College Wilkes Regional Medical Center H) Wilson Technical Community College North Dakota State average+-	1,425	566 1,400 584 578 583 450 578	4,524 1,400 4,542 4,536 4,541 450 4,536		1,750	15
Watts School of Nursing H) Wayne Community College H) Western Piedmont Community College H) Wilkes Community College Wilkes Regional Medical Center H) Wilson Technical Community College North Dakota State average+-	1,425	1,400 584 578 583 450 578	1,400 4,542 4,536 4,541 450 4,536		1,750	15
H) Wayne Community College H) Western Piedmont Community College H) Wilkes Community College Wilkes Regional Medical Center H) Wilson Technical Community College North Dakota State average+-	1,425	584 578 583 450 578	4,542 4,536 4,541 450 4,536		1,750	15
H) Western Piedmont Community College H) Wilkes Community College Wilkes Regional Medical Center H) Wilson Technical Community College North Dakota State average+-	1,425	578 583 450 578	4,536 4,541 450 4,536		1,750	15
H) Wilkes Community College Wilkes Regional Medical Center H) Wilson Technical Community College North Dakota State average+-	1,425	583 450 578	4,541 450 4,536		1,750	15
Wilkes Regional Medical Center H) Wilson Technical Community College North Dakota State average+-	1,425	450 578	450 4,536		1,750	15
H) Wilson Technical Community College North Dakota State average+-	1,425	578	4,536			
North Dakota State average+-	1,425			050		
State average+-	1,425	1,578	2,971	050		
State average+-	1,425	1,578	2,971	050		
	1,425	1,578	2,971	050		
	.,,	.,,,,,		958	1,333	17
18 D: 10 10 1				300	1,000	
H) Bismarck State College		1,665	4,173	770	1,390	15
H) Fort Berthold Community College		1,580	1,580	- 110	1,000	
Interstate Business College – Fargo**	-	1,000	1,000			
Interstate Business College – Bismarck**						
(H) Little Hoop Community College		1,160	1,160			
Medcenter One Q & R Radiologic Technology Program	1,500		1,122			
Meritcare Saint Lukes Hospital School of Rad Techn	800					
Minot School for Allied Health	1,300					
(H) North Dakota State College of Science		1,650	4,158	750	1,480	21
(H) North Dakota State University of Bottineau		1,692	4,200	788	1,398	15
(H) Standing Rock College		1,870	1,870		1,000	
H) Turtle Mountain Community College		1,176	1,176			
H) United Tribes Technical College	2,100	- 1,170	1,170	1,800	1,998	19
(H) University of North Dakota-Lake Region		1,698	4,206	2,375	*	15
(H) University of North Dakota – Williston		1,710	4,218	680	400	V 13
TI) OTHERSKY OF HOLLI DANGE TVIIISOFF	+	1,710	4,210		400	V
Ohio						
State average+-	4,499	2,457	4,912	1,726	1,075	21
ACA Callage of Decima	0.700					
ACA College of Design	6,780					-
Academy of Court Reporting - Cleveland	4,375					
Academy of Court Reporting – Akron	4,375					
Academy of Court Reporting - Columbus	4,375					ļ
Akron General Medical Center School of Rad Techn	1,750					<u></u>
(H) Antonelli Institute of Art - Photography	7,400					1
Art Advertising Academy Inc	6,000					
Aultman Hospital School of Nursing	5,635					ļ
H) Belmont Technical College		1,512	2,016			ļ
(H) Boheckers Business College (H) Bowling Green State University – Firelands	5.600	2,734	6,908			



Tuition and required			d required fees		<u>year 1993-94</u>	
	blic				Mode	
		' <u>181</u>	Out-of-			Meals
State or other area, and institution	Private	et.	state	Baam	Doord	per
one or one area, and monator	FILAGE	sta	-Dollars	Room	Board	week
Ohio - continued			-Dullais			ĺ
(H) Bradford School	8,450			2,640		
(H) Bryant and Stratton Business Institute-Parma	5,760					
Bryant and Stratton Business Institute - Richmond Height	6,985					
Cambridge Beauty College**						
Centerville Bible College	1,440					
(H) Central Ohio Technical College		2,124	3,024	2,869		
(H) Chatfield College	3,722				<u> </u>	
Childrens Hospital Radiography School**						
(H) Christ Hospital School of Nursing	6,000			2,400		
Cincinnati School of Court Reporting and Business	5,000					
(H) Cincinnati Technical College		2,310	4,326			
(H) Clark State Community College		2,107	4,199			
(H) Cleveland Institute of Electronics@						-
(H) Columbus S*ate Community College		2,448	5,280			
Community Hospital School of Nursing	3,232			1,125		
Community Hospital School of Radiologic Technology		500	500			
(H) Cuyahoga Community College District***		1,968	3,937			-
(H) Davis Junior College	5,568					
Dayton School of Court Reporting**						
Eastern Hills Academy of Hair Design	4,275					
(H) Edison State Community College		2,064	3,840			
(H) ETI Technical College - Niles	4,050					
ETI Technical College - North Canton	5,400					
(H) Fairview General Hospital School c Nursing	3,680					
Good Samaritan Hospital School or Nursing	6,272					
(H) Hocking Technical College		2,461	4,922	546		
Hondros Career Centers - Columbus	560					
Hondros Career Centers - Cincinnati	560					_
Hondros Career Centers – Dayton	560				•	
Hondros Career Centers-Independence	560					
(H) International College of Broadcasting	5,350					
(H) ITT Technical Institute	7,824					
(H) ITT Technical Institute - Har Branch	7,824					
(H) Jefferson Technical College		1,755	2,295			
(H) Kent State University – Ashtabula Regional Campus		2,885	6,625			
(H) Kent State University - East Liverpool Regional Cam		2,385	6,625			
(H) Kent State University - Geauga Campus		2,885	6,625			
(H) Kent State University-Salem Regional Campus		2,885	6,625			
(H) Kent State University—Stark Campus		2,885	6,625			
(H) Kent State University-Trumbull Regional Campus		2,885	6,625			
(H) Kent State University - Tuscaraws Regional Campus		2,887	6,627			
(H) Kettering College Medical Arts	6,959			1,920	1,800	21
(H) Lakeland Community College***		2,156	4,530			
Lawrence County Joint Vocational School		1,800	1,800			
(H) Lima Technical College		1,968	3,876			
Lorain Business College	4.825					
(H) Lorain County Community College***		2,452	5,197			
Mansfield General Hospital School of Nursing	3,859			705	350	V
Mar-Pels Beauty Academy**						·
Maranatha Bible College and Institute@						
Marietta Memorial Hospital Program of Rad Techn	600					



	i uition ar	Tuition and required fees Public				Meals
	-					per
4 (44) -4	Private	In- state	state	Room	Board	week
State or other area, and institution	FILAGIA		-Dollars			-
ma v Atuum A		1				
Ohio continued						
Marion General Hospital School of Radiologic Techn	425					
(H) Marion Technical College		2,430	4,014			
Mercy College of Northwest Ohio	5,370			1,150		
(H) Meridia Huron School of Nursing	3,708					<u> </u>
Metrohealth Medical Center School of Nursing		4,000	4,000			
		3,000	7,872			
H) Miami University – Hamilton (H) Miami University – Middletown		3,000	7,872			L
(H) Miaml-Jacobs Junior College of Business	3,555					
Middletown Hospital School of Radiologic Techn	500					
	6.600					
MTI Business College		2,040	3,390			
(H) Muskingum Area Technical College	_	1,692	3,168			
(H) North Central Technical College Northside Medical Center – School of Xray Technology	400					
		2,422	4,335			
(H) Northwest Technical College	7,280			2,240		
(H) Northwestern College Ohio Diesel Technical Inst-Ohio Auto Diesel Tech	6,750			2,250		
Onio Diesei Technical Inst-Onio Auto Diesei Technology	7,380					
Ohio Institute of Photography and Technology						
Ohio Real Estate Institution Inc@		2,835	8,766	2,115		
(H) Ohio State University Agricultural Technical Inst	3,380					
Ohio Valley Business College Inc	5.008		 	1,950	T	
(H) Ohio Valley Hospital School of Nursing	0,000	1,910	3,374	<u> </u>		
(H) Owens Technical College		1,910			<u> </u>	
Owens Technical College Findlay Campus	4,949					
(H) Penn-Ohio Coilege	7,545	4,565	4,565		 	
Portage Lakes Career Center	4,124	- 1,000	1,000			
Professional Skills Institute	6,433			765		
Providence Hospital School of Nursing	1,200			1,020		
Providence Hospital School of Radiologic Techn	1,200			1,,,,,,,,,,,,,,,,,,,,,,,,,,,,,,,,,,,,,,		-
RETS institute of Technology**	4.950		·	 		
(H) RETS Tech Center	4,859		 	 -	 	
Saint Elizabeth Hospital Medical Center Sch of Nrs			 	1,750	,	
Saint Vincent Medical Center School of Nursing	5,299		+	1,742		
Sawyer College of Business	4,980 5,005		 	 		
Sawyer College of Business - West			 	 	+	-
School of Advertising Art Inc	7,075	0 1 1 5	3,420		 	
(H) Sinclair Community College***	4.505	2,115	3,420		+	
(H) Southeastern Business College - Gallipolis	4,585			 -		-
Southeastern Business College - New Boston	4,800		 	+		
Southeastern Business College - Lancaster	4,875		+	+		
Southeastern Business College - Chillicothe	4,800		+			
Southeastern Business College - Lorain	5,465	 		+ -		
(H) Southern Ohio College	4,770		 -	+		
(H) Southern Ohio College - Fairfield	6,175			+		
(H) Southern Ohio College - Northeast	5,780	ļ <u>.</u> .=	4.45	1		
(H) Southern State Community College		2,45	3 4,45		+	
Southwest General Hospital School of Rad Techn	2,150		 	 -		
Southwestern College of Business - Middletown**		ļ		-	+-	
Southwestern College of Business-Cincinnati**				-	+	_
Southwestern College of Business-Cincinnati**						
Southwestern College of Business-Dayton**		<u> </u>	_			
Southwestern College of Business - Cincinnati** Southwestern College of Business - Dayton** (H) St Elizabeth Hospital Medical Ctr Sch of Rad Techn	500					

See footnotes at end of table

	Tuition and					Monle
	-	Public			Ì	Meals per
Ot to the state of the state of	Drivete	In- state	Out-of-	Room	Board	week
State or other area, and institution	Private	state	-Dollars	1100111 ;		WOOK
Ohio continued		i]	
Ono - continued						
H) Stark Technical College		2,220	3,120			
Stautzenberger College-Toledo	5,208					
Stautzenberger College-Toledo	5,208					
Stautzenberger College - Findlay	5,208					
Summa Health System School of Radiologic Techn	250			1,300		
Summa St Thomas School of Nursing	5,410					
Technology Education Center	6,300			2,600		
H) Terra Technical College		1,950	4,650			
The Stenotype Institute of Cincinnati	5,325					
The Stenotype Institute of Columbus	5,325					_
The Stenotype Institute of Lima@						
The Stenotype Institute of Springfield	5,325					
The Stenotype Institute of Toledo	5,325					
Timken Mercy Medical Center School of Rad Techn	875					
Tri-State Bible College	626					
Trumbull Business College	7,600					
University Hospital School of Radiologic Techn	625					
(H) University of Akron - Wayne College		2,775	6,802			
(H) University of Cincinnati-Clermont College		2,916	7,200			
(H) University of Cincinnati - Raymond Walters College		3,168	8,064			
Victor George Beauty Academy**						_
(H) Virginia Marti College of Fashion and Art**						
(H) Washington State Community College		2,494	4,978			
(H) West Side Institute of Technology	7,160					
(H) Wright State University - Lake Campus		2,757	5,841			
Yavne College for Women**						
				ļ		
Oklahoma				!		<u> </u>
						<u> </u>
State average+-	4,501	1,314	2,047	904	1,537	18
			 			-
(H) Bacone College	3,300		4 050	1,000	1,900	20
Caddo-Kiowa Area Vocational Technical School		1,050	1,050		4 700	
(H) Carl Albert State College		1,075	2,724	600	1,700	_20
City College Inc	5,990	4 04=	0.700		4 000	-
(H) Connors State College		1,017	2,702	544	1,292	V 21
(H) Eastern Oklahoma State College		1,499	3,222	764	1,360	├
Francis Tuttle Area Vocational Technical Center	_	1,060	1,060			
Great Plains Area Vocational Technical School		900	900	 	 	
HCA Presbyterian Hospital School of Rad Technology	1,350			 		-
Indian Meridian Vocational Technical Sch Dist 16***		2,000			 	
Kiamichi Area Voc Tech School SD 7-Atoka***		2,040		+	 	
Kiamichi Area Voc Tech School SD 7-Durant		1,020			ļ	1
Kiamichi Area Voc Tech School SD 7-Hugo		1,020			ļ	
Kiamichi Area Voc Tech School SD 7-McAlester***		2,040		· · · · · · · · · · · · · · · · · · ·	ļ	ļ
Kiamichi Area Voc Tech School SD 7 McCurtain***		2,040		 		-
Kiamichi Area Voc Tech School SD 7-Poteau***		2,040		+	<u> </u>	
Kiamichi Area Voc Tech School SD 7-Spiro Campus***		2,040			 	ļ <u> </u>
Kiamichi Area Voc Tech School SD 7-Talihina***		2,040		4		
Metro Tech Vocational Technical Center***		1,600		·	ļ	
Moore-Norman Area Vocational Technical School***	1 1	1,060	1,060	1	1 _	1

	Tuition and required fees					
		Public				Meals
Chair an athermore and to attack	n	ln-	Out-of-	Dans		per
State or other area, and institution	Private	state	state -Dollars	Room	Board	<u>weak</u>
Oklahoma continued			-Dollars			
(H) Murray State College		1,024	2,720	640	1,610	10
H) National Education Center-Spartan School of Aero	6,750					
H) Northeastern Oklahoma Agricultural and Mech Coll		1,015	2,813	810	1,404	17
H) Northern Oklahoma College	ļ	968	2,653	760	1,120	20
O T Autry Area Vocational Technical Center***		1,258	1,258		_	
(H) Oklahoma City Community College		1,067	2,752			
H) Oklahoma Junior College	4,670					
Oklahoma Northwest Area Vocational Technical Sch-Alva***		625	625			
Oklahoma Northwest Area Vocational Technical Sch-Fairview*	-	625	625			
H) Oklahoma State University – Oklahoma City		1,373	3,403			
H) Oklahoma State University-Okmulgee	<u> </u>	1,274	3,304	778	1,480	20
Platt College	4,925				_	
Red River Area Vocational Technical School	 	1,060	1,060			
H) Rediand Community College**	 -					
H) Rogers State College H) Rose State College	 	1,930	2,780	1,600	1,940	17
	4.500	952	2,637			
(H) Saint Gregorys College	4,520			1,540	1,560	21
(H) Seminole Junior College**		4 000	4 000			~
Southern Oklahoma Area Vocational Technical Center	ļ	1,200	1,200			
Tulsa County Area Voc Tech School Dist 18-SE H) Tulsa Junior College	 	1,300	1,300	-	_	
Tulsa Junior Conege Tulsa Lease – A – Plane@	 -	930	2,520			
(H) Western Oklahoma State College	 	4.004	0.050			
TI) Western Oklahoma State College	-	1,204	3,250			
Oregon						-
State average+-	5,660	1,262	3,508	1,157	2,615	17
H) Blue Mountain Community College		1,032	2,472			
H) Central Oregon Community College***		1,512	4,032	1,114	2,229	19
H) Chemeketa Community College		1,080	4,140			
H) Clackamas Community College		1,170	1,170	-		
H) Clatsop Community College		1,008	3,600			
College of Legal Arts	6.180		0,000			
Delta College of Business and Technology**						
Dove Bible Institute	1,840					
H) Lane Community College		990	3,300			-
H) Linn-Benton Community College		1,280	5,195			
McCain Institutes	7,780					
(H) Mt Hood Community College		1,350	4,545			
Oregon Denturist College	7,000					
H) Oregon Polytechnic Institute	8,950					
Oregon School of Arts and Crafts	8,155					
Portland Bible College	2,001			1,820	*	14
H) Portland Community College		1,305	4,140			
H) Rogue Community College***		1,686	3,486			
Salem Bible College	3,375					
H) Southwestern Oregon Community College		1,188	3,564			
(H) Treasure Valley Community College***		1,722	2,268	1,200	3,000	V
(H) Umpqua Community College		1,080	3,696	.,		
Western Business College**						



	luition at	Tuition and required fees Public				Meais
	' -	In- Out-of-				Meals per
State or other area, and institution	Private	state	state	Room	Board	week
· · · · · · · · · · · · · · · · · · ·			-Dollars			1
Pennsylvania						
State average+ -	5,244	3,486	5,013	1,913	1,327	18
	_					
Abington Memorial Hospital School of Nursing	4,796					
H) Albert Einstein Medical Center	1,500					
Aliquippa Hospital School of Radiologic Techn	1,325					
Altoona Hospital School of Nursing	1,800					<u> </u>
Altoona School of Commerce	4,750				-	 -
H) American Institute of Design	6,000			2,800		
(H) Antonelli Institute	7,300			2,800		ļ
Armstrong County Memorial Hosp Sch of Rad Techn (H) Art Institute of Philadelphia**	/50					
H) Art Institute Pittsburgh	8,175			6,240	*	21
Automotive Training Center	4,800			J,270		
(H) Berean institute	2,850					
Berks Technical Institute	2,244					
(H) Bradford School	7,840			2,800		 -
(H) Bradley Academy for the Visual Arts	7,740					
Brandywine Hospital and Trauma Ctr Sch of Rad Tech	900					
Brandywine Hospital School of Nursing	3,628					
(H) Bucks County Community College***		4,209	6,439			
Business Careers Inc	5,121					
(H) Butler County Community College***		2,322	3,462			
Cambria Rowe Business College	4,600					
Carlisle Hospital School of Radiologic Techn	1,250					
(H) Central Pennsylvania Business School	7,875			3,885		
Chester County Hospital School of Nursing	3,300			1,650		ļ
(H) CHI Institute	6,450					
Churchman Business School	4,485					
Citizens General Hospital School of Nursing	4,098					ļ
(H) Clarissa School of Fashion Design	4,960					ļ
Clearfield Hospital School of Radiologic Techn	1,075					ļ
(H) Community College of Allegheny County***		3,010	4,504			
(H) Community College of Beaver County***		3,745	5,755			
(H) Community College of Philadelphia***	005	3,705	5,535			
Community General Hospital School of Xray Techn Community Hospital of Chester Program of Diag Rad	225 675					
Community Medical Center School of Radiography**	6/5					
Computer Learning Center—Philadelphia**						
Computer Tech	6,975			2,700		
Conemaugh Valley Memorial Hospital	1,130			2,700		
Consolidated School of Business-York	4,725					
Consolidated School of Business - Lancaster	4,725					
Court Reporting Institute of Orleans Techn Inst	5,670	_				
Crozer - Chester Medical Center - Allied Health Prog	1,810					
(H) Dean Institute of Technology	5,346					
(H) Delaware County Community College***		3,195	4,575			
Douglas School of Business	4,500	-,100	.,,,,,			
Doylestown Hospital School of Radiologic Techn	2,025					
(H) Du Bois Business College	4,800			_		†
Duffs Business Institute	5,285					1
Eastern Montgomery County Area Vocational Tech Sch		6,295	6,295			



	Tuition and required fees					
		Public		į		Meals
		In- Out-of-				per
State or other area, and institution	Private	_ state	state	Room	Board	week
Demonstration continued			-Dollars			
Pennsylvania continued				_		
H) Electronic Institute - Middletown	4,950		•			
H) Electronic Institutes	4,950					
Episcopal Hospital - School of Nursing	12,060			900		
H) Erie Business Center	7,320			2,850	1,875	17
H) Erie Business Center-South	4,135					
Erie County Technical Institute**						
H) Erie Institute of Technology Inc	5,400					
Fayette Institute of Commerce and Technology Inc	7,590				-,,	
Frankford Hospital School of Nursing	5,000					
Free Gospel Bible Institute	385			0	0	21
Gateway Technical Institute	6,050					
Geisinger Medical Center	6,140			1,450	600	15
Germantown Hospital and Medical Center Sch of Nrsg	7,390	·		882	1,080	21
Germantown Hospital and Medical Center Sch of Rad	1,500					
H) Harcum Junior College	7,472			4,516	*	19
H) Harrisburg Area Community College-Harrisburg***		3,090	4,635	- 10.0		
H) Harrisburg Area Community College - Lancaster***		3,090	4,635			
H) Harrisburg Area Community College - Lebanon***		3,090	4,635			
Holy Spirit Hospital School of Radiologic Techn	925	5,000	4,000			
Horizon House Clerical Preparation**						
H) Hussian School of Art	6,200					
ICM School of Business	6,315					
H) ICS-Center for Degree Studies@	0,515					
H) Indiana University of Pennsylvania – Armstrong**						
H) Indiana University of Pennsylvania - Punxsutawney**						
H) Information Computer Systems Institute	3,800					
H) Jameson Memorial Hospital	7,103					
Johnson Technical Institute			-	007		
Johnson Technical Institute – Moshannon Valley	5,236			237		
	5,296					
H) Keystone Junior College	8,260			2,450	2,450	19
1) Lackawanna Junior College	5,870					
Lancaster General Hospital – Education and Training	5,451			1,230		
Lansdale School of Business	4,800					
Laurel Business Institute	5,325					
Lee Hospital School of Xray Technology	100					
H) Lehigh County Community College***		3,300	5,040			
Lehigh Valley Hospital	700			1,500		
Liberty Academy of Business	4,700					
H) Lincoln Technical Institute - Allentown	5,480					
H) Lincoln Technical Institute - Philadelphia	10,600					
Lion Investigation Academy@						
H) Luzerne County Community College***		3,030	4,470			
H) Manor Junior College	6,726			1,248	1,872	15
Martin School of Business	1,950					
McCann School of Business - Mahandy City	5,850			1,200		
McCann School of Business - Wyoming	5,850					
H) McCarrie School of Health Sciences and Techn Inc	5,915					_
H) Median School of Allied Health Careers**						
Medical College Hospital – Elkins Park – Sch Rad Techn	1,385					
Mercy Hospital - School of Radiologic Technology	1,000					
Methodist Hospital School of Nursing	7,758					



	Tuition and required fees					
	<u> </u>	Pub				Meals
· · · · · · · · · · · · · · · · · · ·		In-	Out-of-	_		per
State or other area, and institution	Private	state	state	Room	Board	week
		 I	-Dollars			
Pennsylvania continued						
H) Monroeville School of Business	5,120					
H) Montgomery County Community College***	0,120	3,690	5,490			
National Education Center – Allentown Business Sch	5,175	0,000	0,450			
National Education Center - Thompson Institute - Philadelphia	5,060					
National Education Center - Thompson Institute - Harrisburg	7,514			2,400		
H) National Education Center-Vale Technical Institute	5,681			960		
New Castle School of Trades	6,534					
New Kensington Commercial School	5,600					
Northampton County Area Community College***		3,660	5,460	2,100	1,340	14
Northampton County Area Community College - Monroe	1	3,000	5,460			
Northeast Institute	6,300					
H) Northeastern Christian Junior College**	1					
Northeastern Hospital School of Nursing	6,044			2,200	*	21
Northwest Medical Center Rad Tech Prog - Franklin	1	1,100	1,100	600		
Oakridge Academy of Arts	6,900					
Ohio Valley Hospital School of Nursing	6,424					
Ohio Valley Hospital School of Radiologic Tech	7,125			5,646	*	٧
Pace Institute	3,500					
H) Peirce College	6,298			3,000		
H) Penn Technical Institute	6,720					
H) Pennco Tech	6,615			3,600		
Pennsylvania Business Institute	5,160					
Pennsylvania Business Institute - Carbon Campus	10,200					
Pennsylvania Commercial Business School	9,200					
Pennsylvania Gunsmith School	4,400					
H) Pennsylvania Institute of Culinary Arts	8,665			3,400		
H) Pennsylvania Institute of Technology	7,061					
Pennsylvania School of Art and Design	6,520					
Philadelphia Wireless Technical Institute	8,000					
Pittsburgh Beauty Academy Greenburg	4,998					
Pittsburgh Beauty Academy - Charleroi	4,669					
(H) Pittsburgh Institute of Aeronautics	5,976					
(H) Pittsburgh Institute of Mortuary Science	6,900					I
(H) Pittsburgh Technical Institute	8,400					
Pottsville Hospital	5,500					
(H) Reading Area Community College***		3,360	5,010			
Restaurant School	14,000					
(H) RETS Education Center	7,920					L
Ros ale Technical Institute	5,475					
Rox ough Memorial Hospital School of Nursing	6,800			2,000		
Saint Francis Hospital School of Nursing	7,751					
Saint Joseph Medical Center - Hazelton**						
Saint Vincent Health Center	5,680				L	
Savonarola Theo Sem of the Polish Natl Catholic Ch	2,000					
(H) Sawyer School	5,990			4,860		
School of Radiography - Bradford Regional Med Center	1,400				I	
Schuylkill Business Institute	5,050			1		
Sewickley Valley Hospital School of Nursing	8,016			1,575		
Sewickley Valley Hospital School of Xray Techn	2,585			1	1	7
Shadyside Hospital School of Nursing	5,400					7
Sharon Regional Health System School of Nursing	5,237			1,920	1	1

	Tuition and required fees					
	Public				Meals	
		In	Out-of-	_		per .
State or other area, and institution	Private	state	state -Dollars	Room	Board	week
Pennsylvania continued			- Pollars			
Shenango Valley School of Business	4,075					
Shenango Valley School of Business - New Castle	3,963					
Shenango Valley School of Business - Titusville	4,075					
South Hills Business School	6,420					
St Francis Medical Center School of Nursing	6,240					
St Lukes Hospital School of Nursing	10,107			1,050		
St Margaret Memorial Hospital School of Nursing	2,680					
State Beauty School**	1					
H) Thaddeus Stevens State School of Technology	1	3,845	3,845	1,390	2,025	19
The Chubb Institute - Keystone School	7,800				~	
The Craft Institute	4,765					
Tri-State Business Institute	5,850					
H) Triangle Tech Inc-Dubois	5,893					
H) Triangle Tech Inc-Erie	5,983					
(H) Triangle Tech Inc - areensburg	5,850					
(H) University of Pittsburgh-Titusville		4,992	10,294	2,040	1,830	19
Upper Bucks County Area Vocational Technical Sch		4,960	4,960			
(H) Valley Forge Military College	12,650			2,640	1,530	21
WashIngton Hospital School of Nursing	4,500					
Washington Hospital School of Radiography	1,450					
Washington Institute of Technology	6,000					
Vielder Training and Testing Institute	5,625					
West Virginia Career Institute	6,000					
Western Pennsylvania Hospital School of Nursing	6,418			1,800		
Western School of Health and Business Careers - Pittsburgh	6,500					
Western School of Health and Business Careers - Monroeville	5,000					
H) Westmoreland County Community College***		2,512	3,682			
Wilkes-Barre General Hospital Sch of Nucl Med Tech	800					
Wilkes-Barre General Hospital-School of Anesthesia	150			····		
H) Williamson Free School	145	<u></u>		0	0	14
Williamsport Sci.col of Commerce	4.255					
Wilma Boyd Career Schools Inc**						
York Technical Institute	11,220					
Yorktowne Business Institute	6,118					
Rhode Island						
niiode island	-					
State average -	4,118	1,546	4,392			
H) Community College of Rhode Island		1,546	4,392			
(H) New England Institute of Technology	9,390	1,040	7,032			-
Newp t School of Hairdressing - Branch	5,000					
Rhode Island Hospital School of Radiologic Techn	2,000					
St Joseph Hospital School of Nursing	4,200	·				
Zion Bible Institute	4,200			3,965	*	19
				0,000		
South Carolina						
State average -	2,570	1,279	2,263	1,305	1,538	20
				.,0	1,000	† - -
(H) Aiken Technical College		720	1,020			



	Tuition and required fees Public			}		Meals
	-		Out-of-	1		per week
		in-	state	Room	Board	
State or other area, and institution	Private	state	Dollars			
m is one as in the contract of				1		
South Carolina - continued						
Anderson Area Medical Ctr Sch of Rad Tech	500					
Baptist Medical Center School of Radiologic Techn	350					
f) Central Carolina Technical College***		846	1,170			
H) Chesterfield - Marlboro Technical College		1,275	1,725			
Clinton Junior College	1,355			540	1,400	21
Columbia Junior College of Business	3,465			1,485	4.075	20
H) Denmark Technical College		1,191	2,676	1,365	1,675	20
H) Florence Darlington Technical College***		1,160	1,386			
1) Greenville Technical College		1,080	1,600			<u> </u>
H) Horry-Georgetown Technical College		1,000	2,000			
H) Midlands Technical College***		1,238	1,980			
Museum School of Art		1,650	1,650	1,830	-	
H) Nielsen Electronics Institute	5,900	1,375	1,650	1,000		
H) Orangeburg Calhoun Technical College***		1,925	2,350			<u> </u>
H) Piedmont Technical College***		1,925	2,330			
School of Clock Repair and Restoration	569			3,660	*	19
H) Spartanburg Methodist College	5,850	1,605	2,550	0,000		
H) Spartanburg Technical College***		916	1,316			
H) Technical College of the Lowcountry		900	1,728			
H) Tri-County Technical College		1,074	1,622			
H) Trident Technical College***		1,680	4,200			
H) University of South Carolina at Beaufort		1,780	4,200			
H) University of South Carolina at Lancaster		1,680	4,200			
(H) University of South Carolina at Salkehatchie (H) University of South Carolina at Sumter		1,680	4,200			
(H) University of South Carolina at Union		1,680	4,200			
(H) Williamsburg Technical College		720	720			
(H) York Technical College***		960	1,632			
(CI) TOLK TECHNICAL COMES						
South Dakota					 	
	0.504	0.007	2,207	900	84	0 2
State average	3,534	2,307	2,201	300		
O . I . I Bill Co. II of the Accomplian of God Inc.	2,286			900	84	0 2
Cent Ind Bible Coll of the Assemblies of God Inc		1,583	1,583			
Cheyenne River Community College (H) Kilian Community College	8,995					
Lake Area Technical Institute		1,980	1,980			
McKennan Hospital School Radiologic Technology	500					
Mitchell Technical Institute		2,482	2,482			
Nettleton Junior College	4,810		<u> </u>			
Rapid City Regional Hospital School of Radiography	1,250				<u> </u>	_
Sacred Heart Hospital School of Radiologic Techn	1,050					
(H) Sisseton-Wahpeton Community College		2,640	2,640	<u> </u>	<u> </u>	
Southeast Vocational Technical Institute		2,172	2,172	<u> </u>		
Stenotype Institute	5,850		ļ			
Western Dakota Technical Institute		2,382	2,382	!		
Troubling whom received the second			<u> </u>	-		
		ļ	 			_
		 	 			
		ļ				



	Tuition and required fees		7500 04		continued	
		Pub				Meals
		In-	Out-of-			Det
State or other area, and institution	Private	state	state	Room	Board	week
_			-Dollars			
Tennessee						
Chata						
State average+-	4,175	597	1,843	1,392	1,615	19
(H) Aquinas Junior College						
Baptist Memorial Hospital School of Nursing	5,075					
(H) Chattanooga State Technical Community College	5,065			1,400		
(H) Cleveland State Community College		952	3,630			
(H) Columbia State Community College		938	3,616			
Court Reporting Acad and Sch of Prof Studies Inc	7 000	968	3,600			
Crossville State Area Vocational Technical School	7,200					
Dickson State Area Vocational Technical School	-	308	308			
Draughons Junior College		308	308			
(H) Draughons Junior College of Business	3,240					
(H) Dyersburg State Community College	3,240	074				
East Tennessee School of Preaching and Missions		974	3,652			
(H) Electronic Computer Program Institute Chattanooga	0					
Erlanger Medical Center - School of Nurse Anesthesia**	4,416					
(H) Fort Sanders School of Nursing	0.000					
Fugazzi College**	2,230					
Hartsville State Area Vocational Technical School						
(H) Hiwassee College	4.400	308	308			
(H) ITT Technical Institute – Nashville	4,430			1,380	1,680	21
(H) ITT Technical Institute - Knoxville	8,316					
Jacksboro State Area Vocational Technical School	7,535					
(H) Jackson State Community College		308	308			
(H) John A Gupton College	7.040	916	3,516			
(H) Knoxville Business College	7,040					
(H) Knoxville College - Morristown Campus	4,800					
Knoxville Legal Education Center	5,470			1,600	1,550	21
Knoxville State Area Vocational Technical School	2,600					
Livingston State Area Vocational Technical School	 	308	308			
McKenzie State Area Vocational Technical School		308	308			
McMinnville State Area Vocational Technical School		308	308			
Memphis School of Preaching	0	308	308			
Methodist Hospital School of Nursing	1,898					
Miller - Motte Business College	3,600			1,290		
(H) Motlow State Community College	3,000	928	0.000			
Nashville Auto Diesel College Inc	10,700	920	3,606	4.050	*	
Nashville Memorial Hospital School of Prac Nursing	2,400			1,859		15
Nashville Metro General Hospital School Rad Techn	2,400	. 0				
Nashville State Area Vocational Technical School		308	0			
(H) Nashville State Technical Institute	 	944	308			
Newbern State Area Vocational Technical School			3,614			
(H) Northeast State Technical Community College	 	308 962	308			
Nossi College of Art	5,475	902	3,640			
Oneida State Area Vocational Technical School	3,473	308				
(H) Pellissippi State Technical Community College	+		308			
Pulaski State Area Vocational Technical School	 	1,002	3,680			
Ripley Area Vocational Technical School		308	308			
(H) Roane State Community College	 	308 968	308			
Saint Joseph Hospital School of Nursing	3,150	300	3,646	4 000		
(H) Shelby State Community College	 3,130 	928	2 606	1,290		
		320	3,606			



Tuition and required fees		d fees	- 1			
	Public		1		Meals	
		In-	Out-of-]		per
State or other area, and institution	Private	state	state	Room	Board	week
			-Dollars-			
Tennessee continued						
Shelbyville State Area Vocational Technical School		308	308			
(H) State Technical Institute of Memphis		928	3,606			
(H) Tennessee Institute of Electronics	3,546		0,000		_	
(H) Volunteer State Community College	0,010	938	3,616			
(H) Walters State Community College		943	3,621			
Watkins Institute	2,500	0.0	0,021			
Whiteville State Area Vocational Technical School	2,000	318	318			
William Moore School of Technology	455					
T						
Texas						
State average+-	5,632	891	1,926	1,176	1,516	18
(H) Alvin Community College***		720	1,560			
(H) Amarillo College***		708	1,541			
(H) Angelina College***		868	1,226	2,840	-	15
Arlington Court Reporting School	5,700		1,220	2,010		io
(H) Art Institute of Dallas	8,740			2,925		
Art Institute of Houston	8,175			2,955		
(H) Austin Community College***		1,186	3,482	2,500		
Baptist Memorial Hospital System - Inst of Health Ed	3.856		0,402	675		
(H) Bauder Fashion College	6,590			1,580	1,800	17
Baylor University Medical Center - Sch of Rad Techn	0,030			3,000	1,000	- 17
(H) Bee County College***		730	1,370	1,060		
(H) Blinn College***		1,038	2,448	850	1,562	18
(H) Brazosport College***		610	2,110	000	1,002	
(H) Brookhaven College***		842	1,850			
Capitol City Trade and Technical Careers	5,660		1,000			
(H) Cedar Valley College***	1 - 0,000	842	1.850			
(H) Central Texas College		576	1,744	3,158		21
Christ for the Nations Institute	2,125			1,500	1,870	20
(H) Cisco Junior College***	2,120	810	1,116	500	1,650	20
Citizen Medical Center School of Radiological Tech	1,000		.,,,,,		1,000	
(H) Clarendon College	1,1000	926	950	600	1,060	17
(H) College of the Mainland***		500	1,059		1,000	<u>-</u> '
(H) Collin County Community College - Central Park***		672	1,512	-		
(H) Collin County Community College - Spring Creek***		672	1,512			
(H) Commonwealth Institute of Funeral Service	6,075		1,012			
(H) Cooke County College	3,3,3	660	960	550	1,254	14
Cothron Aviation Inc	2,500			300	.,201	
Court Reporting Institute - Wheeler Institute of TX	4,500					
Dalfort Aircraft Tech	12,000					
Dallas Institute of Funeral Services	5,200					
(H) Del Mar College***		558	1,104			
(H) Eastfield College***	+	842	1,850	_		
(H) El Centro College***		842	1,850			
(H) El Paso Community College		1,076	3,280			
(H) Frank Phillips College	+	562	610	600	1,300	20
(H) Galveston College		558	894	900	1,300	20
(ii) cartaton conego	.	556	094			
Goble Aviation**	1					



	l uition a	nd require				Meals
	-	Public				1
	D	In-	Out-of-	P	B	per week
State or other area, and institution	Private	state	state -Dollars	Room	Board	week_
Texas - continued						
Hallmark Institute of Technology	13,172					
Hendrick Medical Center School of Radiography	1,132					
H) Hill College***	1 1,100	900	1,300	700	1,800	19
Houston Bible Institute	1,885					
H) Hauston Community College System***		960	2,088			
H) Howard County Junior College District		708	908	850	1,590	20
International Aviation and Travel Academy	5,680			1,105		
H) ITT Technical Institute - Arlington	7,935					
H) ITT Technical Institute - Houston	7,680					
H) ITT Technical Institute – Garland	7,824					
ITT Technical Institute – San Antonio	6,998					
H) ITT Technical Institute – Austin	7,824					
H) ITT Technical Institute—Houston	7,542					
Iverson Institute of Court Reporting	5,856					
H) Jacksonville College-Main Campus	2,520		_	898	1,598	19
Kd Studio	9,995		4 744	4.000	4 000	00
H) Kilgore College***		820	1,744	1,000	1,200	20
H) Lamer University-Orange		1,536	5,738			
H) Lamar University – Port Arthur	-	1,186	4,450 3,004	1,600		
H) Laredo Community College***	1,750	1,912	3,004	800	1,200	18
Latin American Bible Insitute	1,750			000	1,200	- 10
Le Chef College of Hospitality Careers** (H) Lee College***	-	671	1,055			
H) Lon Morris College	5,280	0/1	1,000	1,650	1,990	20
H) McLennan Community College***	0,200	810	2,580	1,000		
Memorial Hospital School of Radiologic Technology	500		2,555		_	
Methodist Hospital School of Nursing	2,410			-		
Methodist Hospital School of Radiologic Technology**						
Microcomputer Technology Institute - Houston	5,300					
Microcomputer Technology Institute - Friendswood	4,988					
H) Midland College		638	1,223			
(H) Miss Wades Fashion Merchandising	4,985			1,870		
(H) Mountain View College***		842	1,850			
National Education Center	5,230					
National Education Center - Bryman Campus - Houston	8,562		<u></u>			
National Education Center-Bryman Campus-Huoston	5,610					L
National Education Center-National Inst of Techn	5,495					ļ
(H) Navarro College***		860	924	1,170	1,654	18
(H) North Harris Montgomery Community College District***		936	1,176			
(H) North Lake College***		842	1,850			
(H) Northeast Texas Community College***		932	1,092	1,500	1,300	†
(H) Odessa College***		698	794	820	2,163	19
(H) Palo Alto College***		620	1,450		ļ	<u> </u>
(H) Panola College		420	800	250	790	+
(H) Paris Junior College***		984	1,374	995	1,746	19
(H) Phillips School of Business and Technology	4,900		ļ		 	-
Professional Court Reporting Inc	4,455			1.00-		
(H) Ranger College		620	716	1,000	1,400	20
(H) Richland College***		842		 	 	
(H) San Antonio College*** San Antonio Court Reporting Institute Inc-San Antonio	4,275	670	1,450		 	



sidence status, control of institution, state or other	Tuition an	<u>u required</u> Publ	1000			Meals	
	-		Out-of-			per	
		In-	state	Room	Board	week	
State or other area, and institution	Private	state	-Dollars				
•			-Dollars -		į		
Texas - continued							
	4 075						
San Antonio Court Reporting Institute Inc-Austin	4,275	2,800	2,800				
San Antonio Training Division		780	1,516				
H) San Jacinto College-Central Campus***		780	1,516				
1) San Jacinto College – North Campus***		500	1,556				
H) San Jacinto College – South Campus		890	1,338	1,010	1,240	21	
H) South Plains College***		030	1,000				
Southwest Bible Institute		708	908	850	1,590	20	
Southwest College Institute for the Deaf	3,850						
d) Southwest Institute of Merchandising and Design	12,320						
Southwest School of Electronics	12,320	1,114	2,330	1,980	*	14	
H) Southwest Texas Junior College***		620	1,450				
H) St Philips College***	3,950	320					
Stenograph Institute of Texas	3,950	620	2,924				
H) Tarrant County Junior College***		888	1,704	1,018	1,612	15	
H) Temple Junior College***		718	1,038				
H) Texarkana College***	12 200	710	1,000				
Texas Aero Tech	13,290			2,625	*	17	
Texas Bible College	1,731	1,456	2,872				
(H) Texas Southmost College***		1,205	4,175	930	1,050	10	
(H) Texas State Technical College - Amarillo Campus		1,256	4,424	1,560	1,868	15	
(H) Texas State Technical College - Harlingen Campus		1,562	5,522	1,920	2,720	21	
(H) Texas State Technical College - Sweetwater Campus		1,532	5,456	2,040	2,240	٧	
(H) Texas State Technical College - Waco Campus		740		800	1,556	19	
(H) Trinity Valley Community College***		950		1,200	1,100	19	
(H) Tyler Junior College***	10.050		1,200	,,,,,,,,,,,,,,,,,,,,,,,,,,,,,,,,,,,,,,,			
Universal Technical Institute Inc	12,950	870	1,265	585	1,343	15	
(H) Vernon Regional Junior College***		830					
(H) Victoria College***	050		2,000				
Wadley Regional Medical Center - School of Rad Techn	350	505	1,360	550	770	V	
(H) Weatherford College***	7.000	503	1,000				
Western Technical Institute - EL Paso	7,980		 		 	1	
Western Technical Institute - EL Paso	10,275	818	978	990	1,060	15	
(H) Western Texas College***		1,290		+			
(H) Wharton County Junior College***		1,290	2,400	000	7		
Utah						-	
State average+-	4,580	1,164	4 3,841	1,570	1,470	19	
						+	
Certified Careers Institute Salt Lake City	11,550			+	 		
Certified Careers Institute - Ogden	5,835		0 511	2.05	*	\	
(H) College of Eastern Utah		1,12					
(H) Dixie College		1,28	2 4,19	99	1,4/	<u> </u>	
Intermountain College of Court Reporting	3,840			100	_		
(H) Latter Day Saints Business College	1,790			1,32	<u> </u>		
LDS Hospital School of Radiation Therapy Techn	600						
Phillips Junior College – Salt Lake City	4,725	<u>i </u>				-	
Provo College**						+	
(H) Salt Lake Community College		1,35				<u> </u>	
Sevier Valley Applied Technology Center		92			YO *		
(H) Snow College		1,12	25 4,68	0 2,80	N .	1	

See footnotes at end of table

	l uition a	nd require	d fees	1			
	· L	Put	olic			Meals	
State or other area and the state		ln-	Out-of-			per	
State or other area, and institution	Private	state	state	Room	Board	week	
Utah - continued			-Dollars				
(H) Stevens-Henager College of Business-Ogden	7,950			0.400			
(H) Stevens - Henager College of Business - Provo**	7,500			2,400			
Utah Valley Hospital School of Radiologic Techn	350						
V							
Vermont							
State average -							
Julio avolugo	12,060	3,349	6,265	2,034	1,976	19	
(H) Community College of Vermont		2.072	4.004				
(H) Landmark College	22,550	2,072	4,064	0.000			
New England Culinary Institute	14,460		<u>-</u>	2,600	2,600	19	
New England Culinary Institute at Essex	14,460			1,315	1,215	16	
Rutland Regional Medical Center	700			1,323	1,005	16	
H) Sterling College	12,170			2,180	2,967	21	
H) Vermont Technical College		4,625	8,465	2,548	2,092	21	
Woodbury College	8,020						
Virginia							
- Vilginia							
State average -	4.070						
	4,878	1,406	4,392	1,385	738	18	
Apprentice School Newport News Shipbuilding	0						
ATI Hollywood	6,084						
H) Blue Ridge Community College	0,001	1,320	4,350				
Career Training Center-Richmond	3,040		4,000				
Career Training Center-Lynchburg	2,850						
Career Training Center-Roanoke	3,750						
H) Central Virginia Community College		1,330	4,360				
H) Commonwealth College	5,960						
H) Commonwealth College—Hampton H) Commonwealth College—Richmond	5,960						
Commonwealth College - Virginia Beach	5,960						
H) Community Hosp of Roanoke Valley Coll of Hith Sci	5,960			2,475			
H) Dabney S Lancaster Community College	2,880			1,200			
H) Danville Community College		1,342	4,372				
Danville Regional Medical Center School of Nursing	3,600	1,320	4,350				
De Paul Medical Center School of Nursing@	3,000				675	15	
De Paul Medical Center School of Radiologic Techn	1,600						
Dominion Business School	8,825						
Eastern Shore Community College	,,,,,,,,,,,,,,,,,,,,,,,,,,,,,,,,,,,,,,,	1,365	4,395				
t) ECPI Computer Institute - Capital Center	5,925	.,555					
f) ECPI Computer Institute - Main Campus	5,925				· · ·		
ECPI Computer Institute - Peninsula Center	5,925						
) ECPI Computer Institute – Roanoke Center	5,925				1		
) Germanna Community College		1,254	4,082		i		
ITT Technical Institute	6,633						
) J Sargeant Reynolds Community College) John Tyler Community College		1,347	4,377		†		
) Johnson & Wales University – Norfolk	-	1,320	4,350		1		
	9,885	1		2 685	† -		
) Lord Fairfax Community College		1,320	4,350	2,685			

See footnotes at end of table

	Tuition a	nd required				
		Pub			_	Meals per
		In-	Out-of-	į		
State or other area, and institution	Private	state	state	Room	Board	week
			-Dollars			
Virginia - continued						
Lynchburg General Hosp Sch of Nursing	1,815			1,386	0	21
Memorial Hospital School of Radiologic Technology	698			720	800	21
(H) Mountain Empire Community College		1,338	4,368			
(H) New River Community College		1,320	4,350			
NNPS RRMC School of Radiologic Technology	1,950					
(H) Northern Virginia Community College		1,320	4,350			
H) Patrick Henry Community College		1,320	4,350			
H) Paul D Camp Community College		1,320	4,350			
Phillips Business College	3,600	.,,===				
H) Piedmont Virginia Community College	0,000	1,320	4,350			
		1,340	4,370	_		
(H) Rappahannock Community College	5,600	1,040	1,010			
Reporting Academy of Virginia – Virginia Beach	5,600					
Reporting Academy of Virginia – Richmond	5,600					
Reporting Academy of Virginia – Springfield	5,000	1,900	5,450			
(H) Richard Bland College of William and Mary	3,099	1,500	J,450	850		
Richmond Memorial Hospital School of Nursing	4,215			990		
Riverside Regional Med Center-Sch of Prof Nursing				1,800	1,475	15
Roanoke Memorial Hospital School of Rad Technology	1,700			1,000	1,475	13
Sentara Norfolk General Hospital Sch of Rad Techn	1,750					
Sentara Norfolk General Hospital School of Nursing	2,840					
Sentara Norfolk Hospital School of Anesthesia	21,000			E 000	*	19
(H) Southern Virginia College for Women	10,600		7.070	5,000	<u> </u>	19
Southside Regional Medical Center		3,372	7,972	1,325		
(H) Southside Virginia Community College		1,341	4,371			
(H) Southwest Virginia Community College		1,320	4,350			
St Marys Hospital School of Radiologic Sciences	1,000					
TESST Electronics and Computer Institute	7,900					
The Catholic Home Study Institute@	_					
(H) Thomas Nelson Community College		1,333	4,363		ļ	
(H) Tidewater Community College		1,320	4,350		ļ	
University of VA Hosp-Sch of Rad Tech		800	800		ļ	
(H) Virginia College	5,350			-		
(H) Virginia Highlands Community College		1,320	4,350	ļ		
(H) Virginia Western Community College		1,320	4,350			
Winchester Medical Center Inc	1,500					
(H) Wytheville Community College		1,335	4,365		<u> </u>	ļ
Washington						ļ
				ļ		
State average+-	5,829	1,161	3,933	2,192	1,958	17
Amasia College**						
(H) Art Institute of Seattle	8,175			3,261	1,395	1
Bates Technical College		1,497	1,497			<u> </u>
(H) Bellevue Community College		1,164	4,464			
Bellingham Technical College		1,296		1		
(H) Big Bend Community College		1,125	†		*	1:
Capitol Business College	4,698					
(H) Centralia College		1,125	4,425	1		
(H) Clark College		1,125				
Clover Park Technical College		945				7



residence status, control of institution, state of c		Tuition and required fees				Continue
		Pub	olic			Meals per week
State or other area, and institution	Private	In- state	Out-of- state	Room	Board	
Oute of Jules died, and mandion	Tilvale	State	-Dollars	NOOM	DOMIG	WOOK
Washington continued			Donais			
(H) Columbia Basin College		1,158	4,458			
Court Reporting Institute and Agency**						
(H) Edmonds Community Coilege		1,125	4,425	4,050	*	14
Emil Fries Piano Hospital and Training Center	4,750					
(H) Everett Community College		1,167	4,374			
Executive Flight	3,000					
(H) Grays Harbor College		1,125	4,425			
(H) Green River Community College		1,147	4,432			
(H) Highline Community College		1,125	4,425			
(H) Holy Family Hospital School of Radiologic Techn	1,000					
(H) ITT Technical Institute-Spokane	7,824				_	_
Lake Washington Technical College		1,368	1,368			
Lakeside Court Reporting Tutoring Inc@						
(H) Lower Columbia College		1,152	4,452			
(H) North Seattle Community College		1,110	4,410			
Northwest Indian College**					_	
(H) Olympic College		1,125	4,425			
(H) Peninsula College		1,119	4,419	1,246	2,604	V
Perry Technical Institute	6,200					
Phillips Junior College	11,000		1			
(H) Pierce College		1,155	4,428			
Pima Medical Institute	5,136					
(H) Renton Technical College		1,480	1,480			
Resource Center for the Handicapped	5,850			-	_	
(H) Seattle Central Community College		1,110	4,410			
(H) Seattle Community College - South Campus		1,110	4,410			
Seattle Midwifery School	5,720					-
(H) Shoreline Community College		1,110	4,410			
(H) Skagit Valley College		1,125	4,425			_
(H) South Puget Sound Community College		1,125	4,425		_	
(H) Spokane Community College		1,122	4,422			
(H) Spokane Falls Community College .		1,122	4,422			
(H) Tacoma Community College		1,134	4,434			
Trend College-Yakima**						
Trend College-Spokane	4,995	_			-	
Trend College Tri Cities**			,			_
(H) Walla Walla Community College		1,155	4,455		-	
(H) Wenatchee Valley College		1,131	4,158	3,519	*	19
Western Business College	7,425		- 1,100	- 0,0.0		
(H) Whatcom Community College		1,140	4,440			
(H) Yakima Valley Community College		1,125	4,455	2,070	1,875	19
		.,,20	7,700	2,070	1,073	13
West Virginia						
State average+ –	4,602	1,388	2,189	1,640	1,700	19
Cabell County Vocational Technical Center**						
Clarke Memorial Hospital Sch of X-Ray Techn		500	500			
Computer Tech	5,800					
(H) Huntington Junior College	3,375					
James Rumsey Vocational Technical Center		1,100	1,200			



	T GILLOTT AL	nd require				Meals
		Pub		ļ		
State or other group and institution	Private	In- state	Out-of-	Room	Board	per week
State or other area, and institution	Filvate	SIGIE	-Dollars	NOUIII	Doard	WOOK
West Virginia - continued		[Donara	1		
Work Vilginia Certainace						
Logan-Mingo School of Practical Nursing		3,596	3,596			
Mineral County Vocational Technical Center		1,000	1,000			
Mountain State College	4,600					
H) National Education Center-National Inst of Techn	11,750					
Ohio Valley General Hospital School of Xray Techn		750	750			
H) Potomac State College of West Virginia University		1,600	4,686	1,640	1,700	19
Raleigh County Vocational - Technical Center		1,600	1,600			
Saint Marys Hospital School of Nursing	3,818					
H) Southern West Virginia Community College		1,030	2,900			
United Hospital Center School of Radiologic Techn	1,000					
Webster College	7,900					
West Virginia Business College-Clarksburg**						
West Virginia Business College - Wheeling	5,875					
West Virginia Career College - Charleston	2,000					
West Virginia Career College - Morgantown	7,200			_		
H) West Virginia Northern Community College		1,312	3,472			
West Virginia University Hospital Sch of Rad Techn	1,400	7,5 1				
Wheeling Hospital Program of Radiologic Technology	500		-			
Whiteling hospital hospital of hadrong to redillionary	1 000					
Wisconsin						
State average+-	3,845	1,706	8,211	1,150		
Acme Institute of Technology – West Allis	6,713					
Acme Institute of Technology - Manitowoc	4,980	_				
Beloit Memorial Hospital School of Rad Techn	300					
H) Blackhawk Technical College	1 333	2,400	8,750		·	
(H) Chippewa Valley Technical College	 	1,515	9,400			
Columbia Hospital School of Radiologic Technology	400					
(H) Fox Valley Technical College		1,716	11,356			l
(H) Gateway Technical College		1,620	12,243		-	
H) ITT Technical Institute - Greenfield	8,016	1,020				
Lac Courte Oreilles Ojibwa Community College	0,010	2,590	2,590		-	
(H) Lakeshore Vocational Technical Adult Educ District		1,510	10,074			
Luther Hospital School of Radiologic Technology	800	1,010	10,074			
(H) Madison Junior College of Business	4,975	-		2,150	*	
Mercy Medical Center School of Radiologic Techn**	4,973					
(H) Mid-State Technical College-Main Campus	-	1,380	10,400			<u> </u>
	15 505	1,300	10,400			
Mildwest Center for the Study of Oriental Medicine	15,595	4 700	0.000			ļ
(H) Milwaukee Area Technical College		1,733	8,823			
Milwaukee County Medical Complex Radiologic Techn		500	500			ļ ——
Milwaukee County Medical Complex School of Nursing***	_	3,929	3,929			-
(H) Moraine Park Technical College	 	1,467	10,232			
(H) Nicolet Vocational Technical Adult Educ District		1,785	6,041			
(H) Northcentral Technical College		1,536	9,488			1
(H) Northeast Wisconsin Technical College		1,498	10,228			
Saint Catherines Hospital School of Rad Technology	1,295					<u> </u>
Saint Lukes Hospital – St Marys School of Rad Techn	300					
Saint Marys Hospital School of Xray Technology	450	. ===				
(H) Southwest Wisconsin Technical College	1	1,500	4,000		I	1



	I UIUOII A	and required fees Public				Meals
		In-	Out-of-			per
State or other area, and institution	Private	state	state -Dollars	Room	Board	week
Wisconsin continued			- nolista			
Charles Mad Ob Oak of Pad The Teak De LOcales						
St Lukes Med Ctr Sch of Rad Ther Tech-Rad Oncology	34			_		
St Lukes Medical Center School of Radiologic Techn	1,065					
(H) Stratton College Theda Clark Regional Medical Ctr-Sch of Xray Techn	5,670					
(H) University of Wisconsin Centers	1,500	4.050	F 050	-		_
(H) Waukesha County Technical College	 	1,650	5,350			
H) Western Wisconsin Technical College	- +	1,588	10,075	4.50		
H) Wisconsin Area Vocational Tech Adult Educ Dist 4	-	1,500	10,800	1,150		
(H) Wisconsin Indianhead Technical College		1,047	8,059			
(H) Wisconsin Indiametal Technical College	0.070	1,647	11,890			
H) WISCONSIN SCHOOL OF ELECTIONICS	6,276					
Wyoming						
State average+	9,500	887	2,287	1,145	1,459	17
					-,	
Career Development Center**						
H) Casper College		820	2,220	1,000	1,330	20
H) Central Wyoming College		976	2,376	1,012	<u>1,</u> 800	17
H) Eastern Wyoming College		892	2,292	1,200	1,200	17
H) Laramie County Community College		868	2,268	3,236	*	٧
H) Northwest Community College		944	2,344	1,340	1,350	10
H) Sheridan College		880	2,280	970	1,530	19
H) Western Wyoming Community College		832	2,232	990	1,544	18
H) Wyoming Technical Institute	9,500			1,500		
United States Service Schools						
H) Community College of the Air Force		0	0	0	0	21
American Samoa						
H) American Samoa Community College**						
Federated States of Micronesia						
H) College of Micronesia – FSM		2 210	2 210	700	0.140	04
		2,310	2,310	728	2,148	21
Guam						
(H) Guam Community College		325	325			
Marshall Islands						
H) College of the Marshall Islands		2,310	2,310	728	2,184	21
Northern Marianas						
(H) Northern Marianas College	_	1,853	3,053			
						



	Tuition and required fees Public					Meals
		In-	Out-of-			per
State or other area, and institution	Private	state	state	Room	Board	week
- .			-Dollars			1
Palau			_	·		
H) Micronesian Occupational College**						
Puerto Rico						
Area average+-	2,508	1,534	1,534			
H) Colegio Tecnologico del Municipio de San Juan	 	1,190	1,190	·		
H) Colegio Universitario del Este-Carolina	3,220		1,,,50			
H) Colegio Universitario del Este-Rio Piedras	3,220					
Columbia College - Yauco	2,880					
Columbia College – Rio Grande	2,880					
H) Electronic Data Processing Col of PR Inc-San Sbstn**						
Emory College of Puerto Rico	2,300					
H) Huertas Junior College	2,495		-		 	
Humacao Community College	2,233					
Humacao Community College – Fajardo Campus	2,400					
H) ICPR Junior College – Arecibo	2,448					
H) ICPR Junior College - General Institutional	2,448					
H) ICPR Junior College-Mayaguez	2,448					1
Instituto de Educacion Universal – Rio Piedras	2,505			-		
Instituto de Educacion Universal-Hato Rey	2,505					
H) Instituto Tecnico Comercial Junior College**						
Instituto Tecnologico de PR-Recinto de Manati	530					
Instituto Tecnologico de PR-Recinto de Ponce		1,190	1,190			
Instituto Tecnologico de PR-Recinto de San Juan		1,900	1,900			
Instituto l'ecnologico de Puerto Rico**						
International College of Business and Technology-San Juan	3,504					
International College of Business and Technology-Santurce	2,336					
(H) National College of Business & Technology – Bayamon	2,535					1
H) Ponce College of Technology**						
Puerto Rico Technical Junior College Inc.	3,900					
H) Ramirez College of Business and Technology	2,260					
San Juan City College	2,415					
San Juan City College-Juana Diaz	2,415					
San Juan School of Interior Design	1,350					
Technical and Vocational School**						
Tool & Die Training School@						
H) University of Puerto Rico-Aguadilla Regional Col		1,494	1,494			
(H) University of Puerto Rico-Carolina Regional Col		1,860	1,860			
H) University of Fuerto Rico-La Montana Regional Col		1,570	1,570			j
	<u> </u>					
	<u> </u>					
	<u> </u>					
						T
	1					



	Tuition					
	Public				Meals	
		ln-	Out-of-			per
State or other area, and institution	Private	state_	state	Room	Board	week
			Dollars			
Virgin Islands (#)						
					İ	1

Note: Data are not present in every column for responding institutions because the item was not applicable or the data were not reported.

- (H) Higher education institution, that is, accredited at the college level by an agency recognized by the Secretary, U.S. Department of Education.
- * Indicates that there is a combined charge for room and board. The combined charge is listed in the Room column, but is not part of the state average calculations.
- ** Nonrespondent Institution did not provide information on basic student charges.
- *** Tuition and required fees for in-district students are at least 10 percent lower than the charges shown for in-state students.
- V Indicates that the number of meals per week varies by meal plan.
- (#) No 2-year postsecondary institutions were identified in this state or area.
- @ Indicates that the school has no full-time students, thus tuition charges will be blank.
- + Indicates that the state average is the average of respondent institutions only. It will differ from the state average for all institutions to the degree that respondents are not representative of nonrespondents.

SOURCE: U.S. Department of Education, National Center for Education Statistics, Integrated Postsecondary Education Data System (IPEDS), "Institutional Characteristics" survey, 1993—94.



Public less-than-2-year institutions



135

Table 3.—Basic charges for full—time, full—year students at public less—than—2—year postsecondary institutions, by student residence status, state or other area, and institution: Academic year 1993—94

	Tuition and required fees		}		Meals	
	ln-	Out-of-			per	
State or other area and institution	state	state	Room	Board	week	
Alabama		Doll	ars			
y -1925 041100						
State average+-	0	0				
Central Alabama Skills Center	0	0				
East Alabama Skills Center	0	0				
North Alabama Skills Center	0	0				
South Alabama Skills Center	0	0				
Southeast Skills Center	0	0				
West Central Alabama Skills Center**						
Alaska						
State average -	2,567	2,567				
Alaska Vocational Institute	3,000	3,000				
Alaska Vocational Technical Center	1,200	1,200	4,200	*		
Elmendorf Aero Club	3,500	3,500				
Arizona						
State average+ -	2.898	2.898		378		
	2,000	2,000				
Maricopa Skill Center	2,898	2,898		378		
Phoenix Job Corps Center**						
Arkansas						
State average -	756	756				
Arkansas Valley Technical Institute	600	600				
Cotton Boll Technical Institute	750	750				
Crowleys Ridge Technical Institute	750	750				
Great Rivers Vocational Technical School	600	600				
Northwest Technical Institute	765	765				
Ozarka Technical College	792	792				
Quapaw Technical Institute	900	900				
Red River Technical College	891	891				
California						
State average+-	1248	1248				
Abraham Freidman Occupational Center	100	100				
Capistrano Laguna Beach ROP@						
Chicanna Service Action Center Inc	0	0				
Clovis Adult Education	315	315				
Colton Redlands Yucaipa ROP	10	10				
East Los Angeles Occupational Center@						
East Los Angeles Skill Center	35	35				
Hacienda La Puente Unified Sch Dist-Valley Voc Ctr	3,684	3,684				
Harbor Occupational Center	120	120				
Lynwood Adult School	1,600	1,600				
Marin Regional Occupational Program@	1,000	1,000				
Martinez Adult School	800	800				



Table 3.—Basic charges for full—time, full—year students at public less—than—2—year postsecondary institutions, by student residence status, state or other area, and institution: Academic year 1993—94—continued

Tuition and required fees Meals In-Out-ofper State or other area and institution state state Room Board week --Dollars California - continued Maxine Waters Employment Preparation Center@ Mt Diablo Adult Education Loma 2,000 2,000 North Valley Occupational Center@ Pacoima Skills Center/Lausd 45 45 Pomona Unified School District Adult and Career Ed 35 35 Regional Occupational Program-Grossmont HS Dist@ ROP Career Center** San Pedro-Wilmington Skills Center@ Sierra Hi-Tech 8,775 8,775 Simi Valley Adult School 1,155 1,155 West Valley Occupational Center 40 40 Colorado State average -3,383 Boulder Valley Area Vocational Technical Center 3,964 1,204 Delta-Montrose Area Vocational Technical Center 1,184 2,192 MTA Schools 3,500 3,500 San Juan Basin Area Vocational School 1,230 2,180 San Luis Valley Area Vocational School 5,700 1,676 T H Pickens Technical Center 1,380 2,760 Connecticut (#) Delaware Wilmington Skills Center** District of Columbia (#) Florida State average+-H W Brewster Technical Center 550 4,070 James Lorenzo Walker Vocational Technical Center 625 1,250 Jones Community School@ Lee County Vocational Technical Center-Central 450 900 Lewis M Lively Area Vocational Technical Center 486 3,952 980 Lindsey Hopkins Technical Education Center 519 519 Manatee Vocational Technical Center 4,136 Maynard A Travis Vocational Technical Center 403 781 Miami Lakes Technical Education Center 519 4,131 Miami Skill Center 174 174 Orlando Vocational Technical Center 600 600 Ridge Technical Center 414 3,294 Robert Morgan Vocational Technical Center 474 474 Saint Augustine Technical Center 640 4.970 South Dade Skill Center 524 South Technical Education Center**



Table 3.—Basic charges for full—time, full—year students at public less—than—2—year postsecondary institutions, by student residence status, state or other area, and institution: Academic year 1993—94——continued

Tuition and required fees Meals per Out-of-Inweek state state Room Board State or other area and institution - - Dollars Florida - continued 823 5.211 Thomas P Haney Vocational Technical Center 4,186 Westside Vocational Technical Center 540 486 2,214 Withlacoochee Technical Institute Georgia (#) Hawaii 0 0 **Employment Training Center UH Community Colleges** Idaho (#) Illinois 3.606 3,606 State average + -4,675 4,675 Belleville Barber College Capital Area School of Practical Nursing 2,700 2,700 Chicago Public Schools Practical Nursing Program*** 5,276 5,276 Columbus Hospital - Emergency Medical Techn Program** 1,600 1,600 Decatur School of Practical Nursing F W Olin Vocational School of Practica! Nursing 2,094 2,094 2.700 2,700 Jacksonville School of Practical Nursing Joliet Township High School Practical Nursing 3,300 3,300 6,500 6,500 Washburne Trade School*** Indiana 4,400 4,400 State average Anderson Area Vocational Technical School 4,800 4,800 Charles A Prosser School of Technology@ Fort Wayne Regional Vocational School Continued Ed@ J Everett Light Career Center 4,000 lowa (#) Kansas Central Kansas Area Vocational Technical School Kansas School of Floral Design*1 Kentucky State average+ 534 1,046 Adult Learning Center* 1,050 Harry Sparks Area Vocational Education 550 1,000 500 Kentucky Department for Adult and Tech Ed-Glasgow 1,000 Kentucky Tech - Davies County Voc Tech School 500 Kentucky Tech-Elizabethtown State Voc Tech School 500 1,000 550 1,085 Kentucky Tech - Hazard State Voc Tech School Kentucky Tech-Letcher County Area Voc Ed Center 550 1,085



Table 3.—Basic charges for full-time, full-year students at public less-than-2-year postsecondary institutions, by student residence status, state or other area, and institution: Academic year 1993-94—continued

	Tuition and required fees				Meal
State or other area and institution	In-	Out-of-	D	D 1	per
	state	state Dolla	Room	Board	weel
Kentucky - continued		 	115		
	505				
Kentucky Tech - Madisonville State Voc Tech School	585	1,080			
Northern Kentucky Health Occupations Center	535	1,070			
Louisiana					
State average	409	778			
Alexandria Regional Technical Secretarial School	320	320			
Bastrop Vocational Technical Institute	420	840	1		
Delta-Ouachita Regional Technical Institute	425	850			
Hammond Area Technical Institute	420	840			
Jefferson Davis Technical Institute	425	850			i
Ruston Technical Institute	425	845			
Tallulah Technical Institute – Margaret Surles Brnch	420	840			
Young Memorial Technic :: Institute	420	840			
Maine (#)					
Maryland (#)					
Massachusetts					
	0.540	0.540			
State average+-	3,512	3,512	110		
Assabet Valley Regional Vocational Technical Sch**					
Blue Hills Regional Technical School**					
Diman Regional Technical Institute	4,275	4,275			
Lemuel Shattuck Hospital School of Practical Nrsg	4,800	4,800			
Massachusetts Career Development Institute Inc	2,750	2,750			
Massachusetts Soldiers Home School of Pract Nrsg**					
Tewksbury State Hospital School of Practical Nrsg	2,236	2,236	110		ļ
Upper Cape Cod Regional Vocational Technical Sch	3,500	3,500			
Michigan					
State average -	1,150	1,150			
Muskegon Area Skill Training Center		0			
Saint Joseph Beauty College	3,150	3,150			 -
Transitions School of Cosmetology	300	300			
Minnesota (#)					
Mississippi (#)					
Missouri					
State average+-	3,040	3,042			
					ļ
Boonslick Area Vocational Technical School	3,425	3,425			ļ
Cape Girardeau Area Vocational Technica! School	3,457	3,457			
Carrollton Area Vocational Technical School	3,500	3,500	1		ļ <u>-</u>
Chillicothe Area Vocational Technical School	2,300	2,300			<u> </u>



State or other area and institution	Tuition and required fees				Meal: per
	state	state	Room	Board	wee
		Doll			
Missouri - continued					
O Lasti Assays at a straight at a las	3,941	3,941			
Columbia Area Vocational Technical School Davis H Hart Mexico Area Vocational Technical Sch	2,500	2,500			
	3,000	3,000		 	
Excelsior Spring Area Career Center Four Rivers Area Vocational Technical School	3,400	3,400		 	
Gibson Technical Center**	0,400	0,400		-	
Hannibal Area Vocational Technical School	3200	3200			
Kennett Area Vocational Technical School	2400	2400			
Laclede Area Vocational Technical School	2835	2835			
Lamar Area Vocational Technical School	2990	2990			
Lex La-Ray Technical College	2850	2850			
Macori Area Vocational School@					
Mexico Public School Practical Nursing	2,680	2,680			
New Madrid County R1 Area Vocational Technical Sch	1,700	1,700			
Nichols Career Center	3,962	3,962			
Northwest Missouri Area Vocational Technical Sch	3,000	3,000			
Perryville Area Career and Technology Center	1,800	1,800			
Pike-Lincoln Technical Center	3,545	3,545			
Poplar Bluff School District Practical Nurse Prog	2,838	2,838			
Sikeston Area Vocational Technical School	4,600	4,600			
St Louis Board of Education - Practical Nursing Prog	4,640	4,690			
Waynesville Area Vocational School	1,350	1,350			
Montana					
	4.750	0.100		-	
Flathead Valley Community College - Lincoln City***	1,750	2,100			
Nebraska (#)					
Nevada (*)					
New Hampshire (♣)					
New Jersey	ļi			ļ	
New Jersey					
State average+-	2,667	2,667			
Adult and Continuing Education – Bergen Co Tech Schs	5,000	5,000			
Bergen Pines County Hospital School of Prac Nrsg***	5,000	5,000			
Hudson County Area Vo Tech School - Bayonne Center**	<u> </u>				ļ
Hudson County Area Vo Tech School - Earl W Byrd Camp	250	250		<u> </u>	
Hudson County Area Vo Tech School North Hudson Ctr**				_	<u> </u>
Monmouth County Vocational School District	2500	2500		 	
Morris County Vocational School District	850	850			-
Salem County Vocational Technical Schools	2,400	2,400		 	<u> </u>
New Mexico (#)					
New York					ļ
State average+-	3,308	3,308			
	0,000	0,000			
Buffalo Vocational Technical Center - Practical Nrs	3,965	3,965			ļ
Delaware Chenango Madison Ostego Boces	5,891	5,891	1	1	1



Table 3.—Basic charges for full-time, full-year students at public less-than-2-year postsecondary institutions, by student residence status, state or other area, and institution: Academic year 1993-94—continued

Tuition and required fees Meals рег In-Out-of-Room State or other area and institution state state Board week ----Dollars-New York - continued Education Opportunity Center of Manhattan of Bmcc@ Educational Opportunity Center-Syracuse 0 0 0 Educational Opportunity Center-Yonkers 0 Erie II Chautauqua-Cattaraugus Boces** Lewis Wilson Technical Center - School of Pract Nurs 5.600 5.600 Madison Oneida Boces - Continuing Education 3,500 3,500 Schuyler-Chemung-Tioga Practical Nursing Program 4,200 4,200 North Carolina Wildlife Enforcement Officers Basic Training Sch@ North Dakota (#) Ohio State average + -3,106 3.128 725 Akron Adult Vocational Services 3,202 3,202 Akron School of Practical Nursing** Apollo School of Practical Nursing 3,460 3,460 Ashland County-West Home Joint Vocational School@ Ashtabula County Joint Vocational School@ Auburn Career Center 2,150 2.150 Bowling Green Area School of Practical Nursing 3,205 3,205 **Buckeye Joint Vocational School** 2,700 2.700 Butler County JVS District-D Russel Lee Career Ctr 3,965 3,965 Canton City School Practical Nurse Program 3290 3290 Choffin Career Center 3000 3000 Columbiana County Career Center** Community Services Division-Alliance City 2,400 2.400 Coshocton County Joint Vocational School District** Delaware Joint Vocational School District** Diagnostic Medical Sonography School 500 500 725 Eastland Career Center** Ehove Career Center** Ehove School of Practical Nursing - Ehove Career Ctr 3.400 3,400 Fairfield Career Center** Gallia Jackson Vinton Joint Vocational School Dist 3,450 3,700 Greene County Vocational School District 2,085 2,085 Hannah E Mullins School of Practical Nursing 3,800 3,800 Health Occupations Program Columbus Public School 4,330 4,330 Knox County Career Center 3.500 3,500 Lorain County Joint Vocational School District** Madison Lo .al Schools - Madison Adult Education 1,700 1,700 Mahoning County Joint Vocational School District* Maplewood Area Joint Vocational School District** Medina County Career Center** Mid-East Ohio Vocational School District Adult Ed 3,345 3,345 Ohio Hi Point Joint Vocational School District** Parma School of Practical Nursing 4,400 4,400



Table 3.—Basic charges for full—time, full—year students at public less—than—2—year postsecondary institutions, by student residence status, state or other area, and institution: Academic year 1993—94——continued

	Tuition and re				Meal
State or other area and institution	In-	Out-of-	Room	Board	per
	state	Dol		_ Board	week
Ohio continued			1413	1	
Onto - continued	 				
Pickaway Ross Joint Vocational School District**					<u> </u>
Pioneer Joint Vocational School District**					
Queen City Vocational Center**					
Scioto County Joint Vocational School District**					
Southern Hills Joint Vocational School District@					
Toledo School of Practical Nursing	2,950	3,300			
Tri-County Vocational School	2,250	2,250			
Tri - Rivers Career Center	4,036	4,036			İ
Trumbull County Joint Vocational School District	4,031	4,031			
Upper Valley Joint Vocational School	1,500	1,500			
US Grant Joint Vocational School	2,400	2,400			†
W Howard Nicol School of Practical Nurs	4,565	4,565			†
Warren County Career Center**	1 1,000	.,,			—
Wayne Adult School of Practical Nursing	4,235	4,235			
	1				
Oklahoma					
State average+-	1,821	1,975_			
					ļ
Central Oklahoma Area Vocational Tech Sch-Drumright***	2,100	2,100		ļ	ļ
Central Oklahoma Area Vocational Tech Sch-Sapulpa	1,050	1,050			
Chisholm Trail Area Vocational Technical Center***	750	750			
De Marge College	4,560	4,560			ļ <u>.</u>
Gordon Cooper Area Vocational Technical School***	1,000	1,000			
High Plains Area Vocational Technical School***	2,100	2,100			
Kiamichi Area Voc Tech School SD 7-Stigler	1,050	2,100		ļ	<u> </u>
Metro Tech-Foster Estes Campus	800	1,600			
Pioneer Area Vocational Technical School***	800	800			<u> </u>
Pontotoc Area Vocational Technical School***	2,600	2,600			
Southwest Area Vocational Technical Center***	3,938	3,938			
Tulsa County Area Voc Tech School Dist 18-Peoria	1,102	1,102			
W P Bill Willis Skill Center**			<u> </u>		
Oregon (#)					ļ
			 		
Pennsylvania	 		-	-	
State average+-	4,599	4,599	 		
State average + -	-4,555	7,030			-
Altoona Area Vocational Technical School**		i			
Center for Arts and Technical School**		İ			
Centre County Vocational Technical School	5,000	5,000			·
Danville Area School Practical Nursing Program	5,450				1
Erie County Technical School	3,962				
Fayette County Area Voc Tech School of Prac Nrsg	2,400	2,400			T
Franklin Co Area Voc Tech School Prac Nurs Prog	3,449				
Lawrence County Vocational Technical Sch Pract Nur	5,563	5,563			1
Mercer County Area Vocational Technical School	4,666	· 			
Practical Nursing Prog of Lackawanna Voc Techn Sch	4,800			-	+
		5,300		-	
Practical Nursing Program Schuykill County Area Vocational Technical School	5,300 4,212			·· +	
Warren County Area Voc Tech School Prac Nrs Prog	5,000				
				i i	



Table 3.—Basic charges for full—time, full—year students at public less—than—2—year postsecondary institutions, by student residence status, state or other area, and institution: Academic year 1993—94—continued

	Tuition and red	Out-of-			Meal
State or other area and institution	state	state	Poom	Board	рег
	State	Doll	Room	Doard	week
Pennsylvania – continued					
Wilkes – Barre Area Vo Tech School of Practical Nurs	5,060	5,060			
Rhode Island (#)					
South Carolina (#)					
South Dakota (#)					-
Tennessee					
State average -	532	532			
Athens State Area Vocational Technical School	308	308			
Covington State Area Vocational Technical School	308	308		-	
Elizabethton State Area Vocational Technical Sch	308	308			-
Harriman State Area Vocational Technical School	308	308		 	
Hohanwald State Area Vocational Technical School Jackson State Area Vocational Technical School	308	308			 -
Jackson State Area Vocational Technical School Memphis Area Vocational Technical School	308	308		 	
	3,000			<u> </u>	
Metro Nashville General Hospital Sch of Prac Nurs Morristown State Area Vocational Technical School	3,000	3,000		-	
Murfreesboro Area Vocational Technical School	308	308	·		
Paris State Area Vocational Technical School	308	308			-
Savannah State Vocational Technical School	308	308		 	┼
Shelton School of Floral Design Inc@	300	300		 	<u> </u>
Online Control of Cont				 	
Texas					
State average+-	1,700	3,650			
Ft Worth Skills Center ISD**					 -
Jasper Memorial Hospital School of Vocational Nrsg	1,800	1,800			† -
South Texas Community College	1,600	5,500			
Utah					
State average -	1,233	3,053			
Bridgerland Applied Technology Center	1,158	3,474	 -	ļ	ļ
Davis Applied Technology Center	1,115	2,787			
Odgen - Weber Applied Technology Center	772	2,257			1
Salt Lake Community College - Skills Center	1,870	5,499	-	 	1
Uintah Basin Applied Technology Center	1,248	1,248			
Vermont					-
State average -	4,265	7,115			<u> </u>
Fanny Allen School of Practical Nursing	3,903	6,753			
Putnam Memorial School of Practical Nursing	4,381	7,231		1	İ -
Thompson School for Practical Nurses	4,510	7,360			
	1				1



Table 3.—Basic charges for full—time, full—year students at public less—than—2—year postsecondary institutions, by student residence status, state or other area, and institution: Academic year 1993—94—continued

State or other area and institution	Tuition and re	Out-of-			Meals per
	In- state	state	Room	Board	week
		Doil			
Virginia	1				
State average -	1,971	1,992			
Central School of Prac Nrs at Norfolk Tech Voc Ctr	1,215	1,390			
Norfolk Public Schools Skills Center	0	0			
Petersburg Public Schools Practical Nursing Prog	3,160	3,160		<u> </u>	
Richmond Public School of Practical Nursing	2,589	2,589			
Southside School of Practical Nursing	4,500	4,500			
Southside Training Skill Center Nottoway County	0	0			
Virginia Beach City Public Schools Sch of Prac Nrs	400	400			
Washington County Adult Skill Center	3,900	3,900			
Wise County Manpower Training Skills Center@					
Washington (#)					
West Virginia				-	
State average -	1,216	1,249			
Ben Franklin Career Center	1,100	1,100			-
	1,400	1,400			
Bluefield Regional Medical Center	1,500	1,500			1
Boone County Career and Technical Center	1,500	1,500			
Computer Training Center@	2,000	2,000		 	
Fayette County School of Practical Nursing	2,000	900			-
Marion County Technical Center	300	300		 	<u> </u>
Mercer County Technical Education Center@	1,080	1,080		 	
Monongalia County Technical Education Center	0	0			<u> </u>
Mountain CAP of West Virginia Inc					
Mountaineer Mine Safety and Training@ Roane-Jackson Technical Center	1,800	1,800			
Wood County Vocational School of Practical Nursing	1,160	1,460			
Wisconsin					
Nuclear Medicine Technology Program - Milwaukee Co	1000	1000			ļ <u>-</u>
Wyoming (#)					
Amarican Samoa (#)					
Federated States of Micronesia (#)					ļ
Guam (#)					
			ļ		
Marshall Islands (#)			<u> </u>		
Northern Marianas (#)					
Palau (#)	-				
			-		
Puerto Rico (#)					
			1		1



Table 3.—Basic charges for full—time, full—year students at public less—than—2—year postsecondary institutions, by student residence status, state or other area, and institution: Academic year 1993—94—continued

-	Tuition and	required fees			Meals
	ln-	Out-of-			per
State or other area and institution	state	state	Room	Board	week
	Dollars				
Virgin Islands (#)					

Note: Data are not present in every column for responding institutions because the item was either not applicable or the data were not reported.

- Indicates that there is a combined charge for room and board. The combined charge is listed in the Room column, but is not part of the state average calculations.
- ** Nonrespondent Institution did not provide information on basic student charges.
- *** Tuition and required fees for in-district students are at least 10 percent lower than the charges shown for in-state students.
- (#) No public less-than-2-year postsecondary institutions were identified in this state or area.
- @ indicates that the school has no full-time students, thus tuition charges will be blank.
- + Indicates that the state average is the average of respondent institutions only. It will differ from the state average for all institutions to the degree that respondents are not representative of nonrespondents.

SOURCE: U.S. Department of Education, National Center for Education Statistics, Integrated Postsecondary Education Data System (IPEDS), "Institutional Characteristics" survey, 1993–94.



First-professional programs



First-professional program and institution	State	Control of institution	Tuition and required fees
			Dollars
Chiropractic			
(H) Cleveland Chiropractic College of Los Angeles	CA	Nonprofit	12,840
(H) Life Chiropractic College-West	CA	Nonprofit	10,050
(H) Los Angeles College of Chiropractic	CA	Nonprofit	13,116
(H) Palmer College of Chiropractic-West	CA	Nonprofit	14,280
(H) Southern California College of Chiropractic	CA	Nonprofit	12,000
(H) University of Bridgeport	СТ	Nonprofit	10,225
(H) Life College	GA	Nonprofit	10,900
(H) Palmer College of Chiropractic	IA	Nonprofit	12,735
(H) National College of Chiropractic	IL	Nonprofit	8,360
(H) Northwestern College of Chiropractic	MN	Nonprofit	13,325
(H) Cleveland Chiropractic College	MO	Nonprofit	9,690
(H) Logan College of Chiropractic	MO	Nonprofit	8,330
(H) New York Chiropractic College	NY	Nonprofit	12,330
(H) Western States Chiropractic College	OR	Nonpro∄t	11,010
(H) Penrisylvania College of Straight Chiropractic	PA	Nonprofit	8,220
(H) Sherman College of Straight Chiropractic	SC	Nonprofit	8,994
(H) Parker College of Chiropractic	TX	Nonprofit	12,000
(H) Texas Chiropractic College	TX	Nonprofit	12,000
N. C.			
Dentistry			
(H) University of Alabama at Birmingham	AL_	Public	4,357
(H) Loma Linda University**	CA	Nonprofit	
(H) University of California-Los Angeles	CA	Public	4,087
(H) University of California-San Francisco	CA	Public	3,839
(H) University of Southern California	CA	Nonprofit	28,787
(H) University of the Pacific**	CA	Nonprofit	
(H) University of Colorado Health Sciences Center	CO	Public	6,673
(H) The University of Connecticut Sch of Med and Dent (H) University of Connecticut	CT CT	Public	9,525
		Public	9,525
<u>· · ·</u>	DC FL	Nonprofit	10,805
<u> </u>	GA I	Public Public	7,704
	IA	Public	4,635
(H) University of Iowa (H) Northwestern University	IL.		5,158 20,834
(H) Southern Illinois University-Edwardsville	- IL	Nonprofit Public	4,369
(H) University of Illinois at Chicago	IL IL	Public	5,652
(H) University of Kentucky	KY	Public	5,348
(H) University of Louisville	KY	Public	5,240
(H) Louisiana State University-Medical Center	LA	Public	5,736
(H) Boston University	MA	Nonprofit	24,990
(H) Harvard University	MA	Nonprofit	21,874
(H) Tufts University	MA	Nonprofit	22,535
(H) University of Maryland Baltimore Professional Schs	MD	Public	9,310
(H) University of Detroit Mercy	MI	Nonprofit	16,500
(H) University of Michigan-Ann Arbor		Public	11,683
(H) University of Minnesota Twin Cities	MN	Public	8,199
(H) University of Missouri-Kansas City	MO	Public	9,589
(H) University of Mississippi Medical Center	MS	Public	4,510
(H) University of North Carolina at Chapel Hill	NC NC	Public	2,635
(H) Creighton University	NE NE	Nonprofit	17,249
(H) University of Nebraska Medical Center	NE NE	Public	6,300
(H) University of Medicing and Dentistry of New Jersey	NJ NE	Public	12,128
(H) Columbia University in the City of New York	NY	Nonprofit	+
(H) New York University	NY	Nonprofit	19,616 27,668
(19 11011 TOIR OTHERSON)		Hompton	27,008

First-professional program and institution	State	Control of institution	Tuition and required fees
			Dollars
Dentistry - continued			
		D L !! -	0.010
(H) SUNY at Buffalo	NY NY	Public Public	8,813 10,401
(H) SUNY at Stony Brook	OH	Nonprofit	21,690
(H) Case Western Reserve University (H) Ohio State University-Main Campus	ОН	Public	6,810
(H) Ohio State University-Main Campus (H) University of Oklahoma Health Sciences Center	ок	Public	8,116
(H) University of Oklahoma Norman Campus	ок	Public	6,116
(H) Oregon Health Science University	OR ·	Public	7,935
(H) Temple University	PA	Public	18,216
(H) University of Pennsylvania	PA	Nonprofit	31,422
(H) University of Pittsburgh-Main Campus	PA	Public	15,830
(H) Medical University of South Carolina	SC	Public	3,390
(H) Meharry Medical College	TN	Nonprofit	17,040
(H) University of Tennessee-Memphis	TN	Public	5,947
(H) Baylor College of Dentistry	TX	Nonprofit	5,560
(H) The University of Texas Health Science Center	TX	Public	6,448
(H) The University of Texas Health Science-San Antonio	TX	Public	8,841
(H) Virginia Commonwealth University	VA	Public	10,100
(H) University of Washington	WA	Public	6,480
(H) West Virginia University	W∨	Public	4,302
(H) Marquette University	WI	Nonprofit	11,990
(H) University of Puerto Rico-Medical Sciences Campus	PR	Public	5,516
			
Law			<u> </u>
Birmingham School of Law	AL	For-profit	1,570
(H) Faulkner University	AL	Nonprofit	4,185
(H) Samford University	AL	Nonprofit	13,850
(H) The University of Alabama	AL	Public	2,938
(H) University of Arkansas at Fayetteville	API	Public	2,834
(H) University of Arkansas at Little Rock	AR	Public	2,884
(H) Arizona State University-Main Campus	AZ	Public	1,844
(H) Nova University**	AZ	Nonprofit	
(H) University of Arizona	AZ		2,778
California Northern School of Law		Public	
	CA	For-profit	4,100
(H) California Western School of Law	CA	For-profit Nonprofit	
City University-Los Angeles and School of Law**	CA CA	For-profit Nonprofit Nonprofit	4.100 7.885
City University-Los Angeles and School of Law** (H) Golden Gate University-San Francisco	CA CA CA	For-profit Nonprofit Nonprofit Nonprofit	4,100
City University-Los Angeles and School of Law** (H) Golden Gate University-San Francisco (H) Humphreys College**	CA CA CA	For-profit Nonprofit Nonprofit Nonprofit Nonprofit	4,100 7,885
City University-Los Angeles and School of Law** (H) Golden Gate University-San Francisco (H) Humphreys College** (H) John F Kennedy University	CA CA CA CA	For-profit Nonprofit Nonprofit Nonprofit Nonprofit Nonprofit	4,100 7,885 12,084 5,931
City University-Los Angeles and School of Law** (H) Golden Gate University-San Francisco (H) Humphreys College** (H) John F Kennedy University Kensington University	CA CA CA CA CA CA CA	For-profit Nonprofit Nonprofit Nonprofit Nonprofit Nonprofit Nonprofit For-profit	4,100 7,885 12,084 5,931 2,500
City University-Los Angeles and School of Law** (H) Golden Gate University-San Francisco (H) Humphreys College** (H) John F Kennedy University Kensington University (H) Loyola Law School	CA CA CA CA CA CA CA CA CA	For-profit Nonprofit Nonprofit Nonprofit Nonprofit Nonprofit For-profit Nonprofit	4,100 7,885 12,084 5,931 2,500 16,792
City University-Los Angeles and School of Law** (H) Golden Gate University-San Francisco (H) Humphreys College** (H) John F Kennedy University Kensington University (H) Loyola Law School (H) Loyola Marymount University	CA Nonprofit Nonprofit Nonprofit Nonprofit Nonprofit For-profit Nonprofit Nonprofit	4,100 7,885 12,084 5,931 2,500 16,792 16,252	
City University-Los Angeles and School of Law** (H) Golden Gate University-San Francisco (H) Humphreys College** (H) John F Kennedy University Kensington University (H) Loyola Law School (H) Loyola Marymount University Monterey College of Law	CA Nonprofit Nonprofit Nonprofit Nonprofit Nonprofit For-profit Nonprofit Nonprofit Nonprofit Nonprofit	4,100 7,885 12,084 5,931 2,500 16,792 16,252 5,300	
City University-Los Angeles and School of Law** (H) Golden Gate University-San Francisco (H) Humphreys College** (H) John F Kennedy University Kensington University (H) Loyola Law School (H) Loyola Marymount University Monterey College of Law (H) National University	CA Nonprofit Nonprofit Nonprofit Nonprofit Nonprofit For-profit Nonprofit Nonprofit Nonprofit Nonprofit Nonprofit Nonprofit	4,100 7,885 12,084 5,931 2,500 16,792 16,252	
City University-Los Angeles and School of Law** (H) Golden Gate University-San Francisco (H) Humphreys College** (H) John F Kennedy University Kensington University (H) Loyola Law School (H) Loyola Marymount University Monterey College of Law (H) National University (H) New College of California**	CA Nonprofit Nonprofit Nonprofit Nonprofit Nonprofit For-profit Nonprofit Nonprofit Nonprofit Nonprofit Nonprofit Nonprofit Nonprofit	4,100 7,885 12,084 5,931 2,500 16,792 16,252 5,300 9,310	
City University-Los Angeles and School of Law** (H) Golden Gate University-San Francisco (H) Humphreys College** (H) John F Kennedy University Kensington University (H) Loyola Law School (H) Loyola Marymount University Monterey College of Law (H) National University (H) New College of California** (H) Pepperdine University	CA Nonprofit Nonprofit Nonprofit Nonprofit Nonprofit For-profit Nonprofit Nonprofit Nonprofit Nonprofit Nonprofit Nonprofit Nonprofit Nonprofit Nonprofit	4,100 7,885 12,084 5,931 2,500 16,792 16,252 5,300	
City University-Los Angeles and School of Law** (H) Golden Gate University-San Francisco (H) Humphreys College** (H) John F Kennedy University Kensington University (H) Loyola Law School (H) Loyola Marymount University Monterey College of Law (H) National University (H) New College of California** (H) Pepperdine University (H) San Joaquin College of Law**	CA	For-profit Nonprofit Nonprofit Nonprofit Nonprofit Nonprofit For-profit Nonprofit Nonprofit Nonprofit Nonprofit Nonprofit Nonprofit Nonprofit Nonprofit Nonprofit Nonprofit Nonprofit	4,100 7,885 12,084 5,931 2,500 16,792 16,252 5,300 9,310
City University-Los Angeles and School of Law** (H) Golden Gate University-San Francisco (H) Humphreys College** (H) John F Kennedy University Kensington University (H) Loyola Law School (H) Loyola Marymount University Monterey College of Law (H) National University (H) New College of California** (H) Pepperdine University (H) San Joaquin College of Law** Santa Barbara College of Law	CA	For-profit Nonprofit Nonprofit Nonprofit Nonprofit Nonprofit For-profit Nonprofit Nonprofit Nonprofit Nonprofit Nonprofit Nonprofit Nonprofit Nonprofit Nonprofit Nonprofit Nonprofit Nonprofit Nonprofit	4,100 7,885 12,084 5,931 2,500 16,792 16,252 5,300 9,310 17,830
City University-Los Angeles and School of Law** (H) Golden Gate University-San Francisco (H) Humphreys College** (H) John F Kennedy University Kensington University (H) Loyola Law School (H) Loyola Marymount University Monterey College of Law (H) National University (H) New College of California** (H) Pepperdine University (H) San Joaquin College of Law (H) Santa Clara University (H) Santa Clara University	CA	For-profit Nonprofit Nonprofit Nonprofit Nonprofit Nonprofit For-profit Nonprofit Nonprofit Nonprofit Nonprofit Nonprofit Nonprofit Nonprofit Nonprofit Nonprofit Nonprofit Nonprofit Nonprofit Nonprofit Nonprofit	4,100 7,885 12,084 5,931 2,500 16,792 16,252 5,300 9,310 17,830 4,000 15,540
City University-Los Angeles and School of Law** (H) Golden Gate University-San Francisco (H) Humphreys College** (H) John F Kennedy University Kensington University (H) Loyola Law School (H) Loyola Marymount University Monterey College of Law (H) National University (H) New College of California** (H) Pepperdine University (H) San Joaquin College of Law** Santa Barbara College of Law (H) Santa Clara University (H) Southwestern University School of Law	CA	For-profit Nonprofit Nonprofit Nonprofit Nonprofit Nonprofit For-profit Nonprofit Nonprofit Nonprofit Nonprofit Nonprofit Nonprofit Nonprofit Nonprofit Nonprofit Nonprofit Nonprofit Nonprofit Nonprofit Nonprofit Nonprofit	4,100 7,885 12,084 5,931 2,500 16,792 16,252 5,300 9,310 17,830 4,000 15,540 16,140
City University-Los Angeles and School of Law** (H) Golden Gate University-San Francisco (H) Humphreys College** (H) John F Kennedy University Kensington University (H) Loyola Law School (H) Loyola Marymount University Monterey College of Law (H) National University (H) New College of California** (H) Pepperdine University (H) San Joaquin College of Law** Santa Barbara College of Law (H) Santa Clara University (H) Southwestern University School of Law (H) Stanford University	CA	For-profit Nonprofit Nonprofit Nonprofit Nonprofit Nonprofit For-profit Nonprofit Nonprofit Nonprofit Nonprofit Nonprofit Nonprofit Nonprofit Nonprofit Nonprofit Nonprofit Nonprofit Nonprofit Nonprofit Nonprofit Nonprofit Nonprofit Nonprofit Nonprofit	4,100 7,885 12,084 5,931 2,500 16,792 16,252 5,300 9,310 17,830 4,000 15,540
City University-Los Angeles and School of Law** (H) Golden Gate University-San Francisco (H) Humphreys College** (H) John F Kennedy University Kensington University (H) Loyola Law School (H) Loyola Marymount University Monterey College of Law (H) National University (H) New College of California** (H) Pepperdine University (H) San Joaquin College of Law** Santa Barbara College of Law (H) Santa Clara University (H) Southwestern University School of Law (H) Stanford University The Simon Greenleaf School of Law**	CA	For-profit Nonprofit Nonprofit Nonprofit Nonprofit Nonprofit For-profit Nonprofit	4,100 7,885 12,084 5,931 2,500 16,792 16,252 5,300 9,310 17,830 4,000 15,540 16,140 20,186
City University-Los Angeles and School of Law** (H) Golden Gate University-San Francisco (H) Humphreys College ** (H) John F Kennedy University Kensington University (H) Loyola Law School (H) Loyola Marymount University Monterey College of Law (H) National University (H) New College of California ** (H) Pepperdine University (H) San Joaquin College of Law** Santa Barbara College of Law (H) Santa Clara University (H) Southwestern University School of Law (H) Stanford University	CA	For-profit Nonprofit Nonprofit Nonprofit Nonprofit Nonprofit For-profit Nonprofit Nonprofit Nonprofit Nonprofit Nonprofit Nonprofit Nonprofit Nonprofit Nonprofit Nonprofit Nonprofit Nonprofit Nonprofit Nonprofit Nonprofit Nonprofit Nonprofit Nonprofit	4,100 7,885 12,084 5,931 2,500 16,792 16,252 5,300 9,310 17,830 4,000 15,540 16,140



First-professional program and institution	State	Control of institution	Tuition and required fees
			Dollars
Law - continued			
(II) Helicardo et Celiferale Las Appeles	CA	Public	4,503
(H) University of California-Los Angeles	CA	Nonprofit	10,350
(H) University of Laverne (H) University of San Diego	CA	Nonprofit	16,480
(H) University of San Diego (H) University of San Francisco	CA	Nonprofit	15,802
(H) University of Southern California	CA	Nonprofit	19,476
(H) University of the Pacific**	CA	Nonprofit	
(H) University of the Pacific, McGeorge School of Law**	CA	Nonprofit	
(H) University of West Los Angeles	CA	Nonprofit	8,324
Ventura College of Law**	CA	Nonprofit	
(H) Western State University College of Law-Fullerton	CA	For-profit	
(H) Western State University College of Law-Irvine	CA	For-profit	11,770
(H) . Western State University College of Law-San Diego	CA	For-profit	11,770
Whittier College School of Law	CA	Nonprofit	7,980
(H) University of Colorado at Boulder	co	Public	4,056
(H) University of Denver	со	Nonprofit	14,730
(H) Quinnipiac College	ст	Nonprofit	13,455
(H) University of Bridgeport**	СТ	Nonprofit	
(H) University of Connecticut	CT	Public	8,766
(H) Yale University	СТ	Nonprofit	19,780
(H) American University	DC	Nonprofit	17,906
(H) Catholic University of America	DC	Nonprofit	18,105
District of Columbia School of Law	DC	Public	2,990
(H) George Washington University	DC	Nonprofit	18,990
(H) Georgetown University	DC	Nonprofit	18,995
(H) Howard University	DC	Nonprofit	10,030
(H) Widener University-Delaware Campus	DE	Nonprofit	14,150
(H) Florida State University	FL	Public	2,971
(H) Nova University-Ft Lauderdale	FL	Nonprofit	15,660
(H) Saint Thomas University	FL	Nonprofit	13,980
(H) Stetson University	FL	Nonprofit	16,475
(H) University of Florida	FL	Public	3,790
(H) University of Miami	FL	Nonprofit	17,280
(H) Emory University	GA	Nonprofit	17,000
(H) Georgia State University	GA GA	Public	2,454
(H) Mercer University	GA GA	Nonprofit	13,800
(H) University of Georgia	GA I	Public	2,677
(H) University of Hawaii at Manoa	HI	Public	2,297
(H) Drake University	IA	Nonprofit	13,780
(H) University of Iowa	IA ID	Public	3,784 2,300
(H) University of Idaho (H) DePaul University		Public	
	IL.	Nonprofit	14,115
_`	IL II	Nonprofit	16,540
(H) John Marshall Law School	L	Nonprofit	13,280
(H) Loyola University of Chicago (H) Northern Illinois University	IL IL	Nonprofit Public	13,950
	IL IL	Nonprofit	
	IL	Public	18,170 3,594
(H) Southern Illinois University-Carbondale (H) University of Chicago	IL IL	Nonprofit	19,392
(H) University of Ullinois at Urbana	- IL	Public	5,056
(H) Indiana University-Bloomington	IN	Public	4,513
(H) Indiana University-Purdue University-Indianapolis	IN	Public	4,359
(H) University of Notre Dame	IN	Nonprofit	16,400
(H) Valparaiso University	IN	Nonprofit	13,710
(H) University of Kansas Main Campus	KS	Public	2,328
(H) Washburn University of Topeka	KS	Public	5,220
(H) Northern Kentucky University	KY	Public	3,500

Table 4.--Tuition and required fees for full-time, full-year students in first-professional programs in postsecondary institutions, by program, institution, state or other area, and control of institution: Academic Year 1993-94 - continued

	First-professional program and institution	State	Control of institution	Tuition and required fees
	Law - continued			Dollare
	Law - Columbed			
(H) Un	iversity of Kentucky	KY	Public	3,598
	iversity of Louisville	KY	Public	3,490
	ulsiana St Univ & Agrl & Mech & Hebert Laws Ctr	LA	Public	3,912
	yola University in New Orleans	LA	Nonprofit	13,469
(H) So	uthern University and A & M College-Baton Rouge	LA	Public	3,088
(H) Tu	fane University of Louisiana	LA	Nonprofit	19,085
(H) Bo	ston College	MA	Nonprofit	17,770
(H) Bo	ston University	MA	Nonprofit	17,560
(H) Ha	rvard University	MA	Nonprofit	18,364
Ma	ssachusetts School of Law	MA	Nonprofit	9,750
	w England School of Law	MA	Nonprofit	11,150
	rtheastern University	MA	Nonprofit	17,123
	uthern New England School of Law	MA	Nonprofit	10,866
	ffolk University	MA	Nonprofit	14,380
	estern New England College	MA	Nonprofit	12,285
	iversity of Southern Maine	ME	Public	6,994
	iversity of Baltimore	MiD	Public	4,600
	iversity of Maryland Baltimore Professional Schs	MD	Public	7,826
	troit College of Law	MI	Nonprofit	12,000
	omas M Cooley Law School	MI	Nonprofit	12,045
	iversity of Detroit Mercy	MI	Nonprofit	11,200
	iversity of Michigan-Ann Arbor	MI	Public	12,475
	lyne State University	MI	Public	4,628
	mline University	MN	Nonprofit	12,587
	iversity of Minnesota Twin Cities	MN	Public	7,023
	lliam Mitchell College of Law	MN	Nonprofit	12,894
	int Louis University-Main Campus	МО	Nonprofit	13,520
	iversity of Missouri-Columbia	MO	Public	6,060
	iversity of Missouri-Kansas City	MO	Public	6,281
	ashington University	MO	Nonprofit	17,750
	ssissippi College	MS	Nonprofit	7,994
	iversity of Mississippi Main Campus	MS	Public	2,806
	e University of Montana	MT	Public	3,471
	mpbell University Inc	NC NC	Nonprofit	11,942
	ke University	NC	Nonprofit	18,600
	rth Carolina Central University	NC NC	Public	1,338
	iversity of North Carolina at Chapel Hill	NC	Public	1,477
	ake Forest University	NC NC	Nonprofit	14,200
	iversity of North Dakota-Main Campus	ND	Public	2,718
	eighton University	NE	Nonprofit	12,376
	iversity of Nebraska at Lincoln	NE NE	Public	3,468
	anklin Pierce Law Center	NH	Nonprofit	12,100
	tgers University-Camden	NJ	Public	6,933
	tgers University-Newark	NJ	Public	6,949
	tc.1 Hall University	NJ	Nonprofit	15,954
	iversity of New Mexico-Main Campus	NM	Public	2,466
	party Law School	NY	Nonprofit	16,275
	booklyn Law School	NY	Nonprofit	16,900
	fumbia University in the City of New York	NY	Nonprofit	20,000
	rnell University-Endowed Colleges	NY	Nonprofit	19,232
	INY School of Law at Queens College	NY	Public	5,274
	rdham University	NY	Nonprofit	17,900
	fstra University	NY	Nonprofit	18,440
	w York Law School	NY	Nonprofit	18,920
	w York University	NY	Nonprofit	19,740
(H) Pa	ce University-White Plains	NY	Nonprofit	18,080

First-professional program and institution	State	Control of institution	Tuition and required fees
			Dollars
Law continued			
an a training to the second of	NY	Nonprofit	15,500
(H) Saint John's University New York	NY	Public	5,363
(H) SUNY at Buffalo		Nonprofit	17,280
(H) Syracuse University-Main Campus	NY NY	Nonprofit	14,170
(H) Touro College (H) Yeshiva University	NY	Nonprofit	16,545
(H) Yeshiva University (H) Capital University	ОН	Nonprofit	12,152
(H) Case Western Reserve University	ОН	Nonprofit	16,680
(H) Cleveland State University	ОН	Public	5,404
(H) Ohio Northern University	ОН	Nonprofit	16,960
(H) Ohio State University-Main Campus	ОН	Public	4,932
(H) University of Akron Main Campus	ОН	Public	4,691
(H) University of Cincinnati-Main Campus	ОН	Public	5,796
(H) University of Dayton	ОН	Nonprofit	13,504
(H) University of Toledo	ОН	Public	5,349
(H) Oklahoma City University	ОК	Nonprofit	10,660
(H) University of Oklahoma Norman Campus	ОК	Public	2,967
(H) University of Tulsa	ок	Nonprofit	7,470
(H) Lewis and Clark College	OR	Nonprofit	13,900
(H) University of Oregon	OR	Public	6,964
(H) Willamette University	OR	Nonprofit	12,850
(H) Dickinson Saltool of Law	PA ,	Nonprofit	12,200
(H) Duquesne University	PA	Nonprofit	10,813
(H) Temple University	PA	Public	7,318
(H) University of Pennsylvania	PA	Nonprofit	19,767
(H) Un'versity of Pittsburgh-Main Campus	PA	Public	9,994
(H) Villanova University	PA _	Nonprofit	15,410
(H) Widener University-Harrisburg Campus	PA	Nonprofit	14,150
(H) Widener University-Pennsylvania Campus**	PA	Nonprofit	10.500
(H) Roger Williams University School of Law	RI	Nonprofit	13,500
(H) University of South Carolina at Columbia	SC	Public	4,970 3,515
(H) University of South Dakota	SD TN	Public Public	2,932
(H) Memphis State University	TN	Nonprofit	2,832
Nashville School of Law**	TN	Public	2,912
(H) University of Tennessee-Knoxville	TX	Nonprofit	7,896
(H) Baylor University	TX	Nonprofit	12,868
(H) Saint Mary's University (H) South Texas College of Law	TX	Nonprofit	12,600
(H) South Texas College of Law (H) Southern Methodist University	TX	Nonprofit	17,900
(H) Texas Southern University	TX	Public	3,338
(H) Texas Tech University	TX	Public	4,370
(H) Texas Wesleyan University	TX	Nonprofit	13,680
(H) University of Houston-University Park	TX	Public	3,558
(H) University of Texas at Austin	TX -	Public	4,235
(H) Brigham Young University	UT	Nonprofit	4,200
(H) University of Utah	UT	Public	3,657
(H) College of William and Mary	VA	Public	5,264
(H) George Mason University	VA	Public	6,384
(H) Regent University	VA	Nonprofit	9,921
(H) University of Richmond	VA	Nonprofit	14.040
(H) University of Virginia-Main Campus	VA	Public	7,570
(H) Washington and Lee University	VA	Nonprofit	13,791
(H) Gonzaga University	WA_	Nonprofit	12,750
(H) University of Puget Sound	WA	Nonprofit	13,800
(H) University of Washington	WA	Public	3,978
(H) West Virginia University	WV	Public	3,786
(H) Marquette University	WI	Nonprofit	12,600



Table 4.--Tuition and required fees for full-time, full-year students in first-professional programs in postsecondary institutions, by program, institution, state or other area, and control of institution: Academic Year 1993-94 - continued

First-professional program and institution	State	Control of institution	Tuition and required fees
Law - continued			Dollars
			
(H) University of Wisconsin-Madison	WI	Public	4,348
(H) University of Wyoming	WY	Public	2,994
(H) Inter American Univ of Puerto Rico-School of Law	PR	Nonprofit	6,579
(H) Pontifical Catholic Univ of Puerto Rico-Ponce	PR	Nonprofit	5,325
(H) University of Puerto Rico-Rio Piedras Campus	PR	Public	2,574
Medicine			
(H) The University of Alabama	AL	Public	E 504
(H) University of Alabama at Birmingham	AL	Public	5,564
(H) University of Alabama in Huntsville	AL	Public	5,569
(H) University of South Alabama	AL AL	Public	6,035 6,411
(H) University of Arkansas for Medical Sciences	AR	Public	6,660
(H) University of Arizona	AZ	Public	6,580
(H) Charles R Drew University of Medicine and Science	CA	Nonprofit	
(H) Loma Linda University**	CA	Nonprofit	3,833
(H) Stanford University	CA	Nonprofit	21,915
(H) University of California-Davis	CA	Public	5,224
(H) University of California-irvine	CA	Public	4,841
(H) University of California-Los Angeles	CA	Public	4,524
(H) University of California-Riverside	CA	Public	4,740
(H) University of California-San Diego	CA	Public	4,723
(H) University of California-San Francisco	CA	Public	4,276
(H) University of Southern California	CA	Nonprofit	23,180
Yuin University	CA	For-profit	4,800
(H) University of Colorado Health Sciences Center	CO	Public	9,809
(H) The University of Connecticut Sch of Med and Dent	CT	Public	10,275
(H) University of Connecticut	CT	Public	10,275
(H) Yale University	СТ	Nonprofit	20,450
(H) George Washington University	DC	Nonprofit	29,540
(H) Georgetown University	DC	Nonprofit	22,500
(H) Howard University	DC	Nonprofit	13,305
(H) University of Florida	FL	Public	8,146
(H) University of Miami	FL	Nonprofit	20,964
(H) University of South Florida	řL	Public	8,152
(H) Emory University	GA	Nonprofit	18,500
(H) Medical College of Georgia	GA	Public	4,635
(H) Mercer University	· GA	Nonprofit	17,000
(H) Morehouse School of Medicine	GA	Nonprefit	16,841
(H) University of Hawaii at Manoa	HI	Public	5,577
(H) University of Iowa	IA	Public	7,900
(H) Loyola University of Chicago	IL	Nonprofit	18,090
(H) Northwestern University	IL	Nonprofit	23,244
(H) Rush University	IL	Nonprofit	20,868
(H) Southern Illinois University-Carbondale	IL	Public	9,853
(H) University of Chicago	IL	Nonprofit	20,797
(H) University of Health Sciences-Chicago Medical Sch	IL	Nonprofit	27,615
(H) University or Illinois at Chicago	IL	Public	7,238
(H) Indiana University-Purdue University-Indianapolis	IN	Public	8,220
(H) University of Kansas Medical Center	KS	Public	7,850
(H) University of Kentucky	KY	Public	6,798
(H) University of Louisville	KY	Public	6,690
(H) Louisiana State University-Medical Center	LA	Public	6,776
(H) Tulane University of Louisiana	LA	Nonprofit	24,840
(H) Boston University	MA	Nonprofit	27,600

		Control of	Tuition and
First-professional program and institution	State	institution	required fees
			Dollars
Medicine - continued			-
(H) Harvard University	MA	Nonprofit	21,874
(H) Massachusetts Institute of Technology	MA	Nonprofit	21,250
(H) Tufts University	MA	Nonprofit	26,700
(H) University of Massachusetts Medical Sch Worcester**	MA	Public	
(H) Johns Hopkins University	MD	Nonprofit	19,500
(H) Uniformed Services University of the Health Sci	MD	Public	0
(H) University of Maryland Baltimore Professional Schs	MD	Public	10,413
(H) Michigan State University	MI	Public	9,030
(H) University of Michigan-Ann Arbor*	MI	Public	14,275 8,760
(H) Wayne State University	MI	Public	
(H) Mayo Medical School	MN MN	Nonprofit Public	9,925
(H) University of Minnesota Duluth	MN	Public	8,094
(H) University of Minnesota Twin Cities (H) Saint Louis University-Main Campus	MO	Nonprofit	20,510
(H) Saint Louis University-Main Campus (H) University of Missouri-Columbia	MO	Public	10,370
(H) University of Missouri–Columbia (H) University of Missouri–Kansas City	MO	Public	11,435
(I-I) Washington University	MO	Nonprotit	21,600
(H) University of Mississippi Medical Center	MS	Public	6,710
(H) Duke University	NC NC	Nonprofit	18,500
(H) East Carolina University	NC NC	Public	2,442
(H) University of North Carolina at Chapel Hill	NC	Public	2,385
(H) Wake Forest University	NC	Nonprofit	16,500
(H) University of North Dakota-Main Campus	ND	Public	8,622
(H) Creighton University	NE	Nonprofit	19,691
(H) University of Nebraska Medical Center	NE_	Public	9,493
(H) Dartmouth College	NH	Nonprofit	21,918
(H) University of Medicine and Dentistry of New Jersey	NJ NJ	Public	12,128
(H) University of New Mexico-Main Campus	NM	Publin	4,022
(H) University of Nevada-Reno	NV	Public	6,067
(H) Albany Medical College	NY	Nonprofit	20,843
(H) Columbia University in the City of New York	NY	Nonprofit	21,304
(H) Cornell University Medical College	NY	Nonprofit	20,700
(H) Mount Sinal School of Medicine	NY NY	Nonprofit Nonprofit	20,625
(H) New York Medical College (H) New York University	NY	Nonprofit	23,160
(H) New York University (H) SUNY at Buffalo	NY	Public	8,803
(H) SUNY at Stony Brook	NY	Public	8,755
(H) SUNY Health Science Center at Brooklyn	NY	Public	8,670
(H) SUNY Health Science Center at Syracuse	NY	Public	8,665
(H) University of Rochester	NY	Nonprofit	20,975
(H) Yeshiva University	NY	Nonprofit	23,365
(H) Case Western Reserve University	OH	Nonprofit	20,920
(H) Medical College of Ohio	ОН	Public	9,058
(H) Northeastern Ohio University College of Medicine	ОН	Public	9,480
(H) Ohio State University-Main Campus	ОН	Public	8,310
(H) University of Cincinnati-Main Campus	ОН	Public	10,404
(H) Wright State University-Main Campus	ОН	Public	8,880
(H) University of Oklahoma Health Sciences Center	ОК	Public	6,673
(H) University of Oklahoma Norman Campus	OK	Public	6,874
(H) Oregon Health Science University	OR	Public	11,757
(H) Hahnemann University	PA	Nonprofit	21,300
(H) Pennsylvania State University-M Hershey Med Center	PA	Public	15,238
(H) Temple University	PA	Public	18,720
(H) The Medical College of Pennsylvania	PA	Nonprofit	20,010
(H) Thomas Jefferson University	PA PA	Nonprofit Nonprofit	22,625



Table 4.--Tuition and required fees for full-time, full-year students in first-professional programs ir postsecondary institutions, by program, institution, state or other area, and control of institution: Academic Year 1993-94 - continued

First-professional program and institution	State	Control of institution	Tuition and required fee
			Dollars
Medicine - continued			
(H) University of Pittsburgh-Main Campus	PA	Public	17,209
H) Brown University		Nongrofit	22,498
H) Medical University of South Carolina	sc	Public	4,760
(H) University of South Carolina at Columbia	SC	Public	6,290
H) University of South Dakota	SD	Public	8,598
(H) East Tennessee State University	TN	Public	8,380
(H) Meharry Medical College	TN	Nonprofit	15,916
(H) University of Tennessee-Memphis	TN	Public	8,746
(H) Baylor College of Medicine	TX	Nonprofit	8,109
(H) Texas A & M University	TX	Public	7,433
(H) Texas Tech University Health Sciences Center	TX	Public	7,218
(H) The University of Texas Health Science Center	TX	Public	6,957
(H) The University of Texas Health Science-San Antonio	TX	Public	6,786
H) The University of Texas Medical Branch-Galveston	TX	Public	6,827
(H) University of Texas Southwestern Med Ctr Dallas	TX	Public	7,034
H) University of Utah	UT	Public	6,309
H) Eastern Virginia Medical School	VA	Nonprofit	12,000
H) University of Virginia-Main Campus	VA	Public	8,872
H) Virginia Commonwealth University	VA	Public	10,079
H) University of Vermont and State Agricultural Coll	Vī	Public	13,200
H) University of Washington	WA	Public	6,480
(H) Medical College of Wisconsin	WI	Nonprofit	10,209
(H) University of Wisconsin-Madison	WI	Public	11,062
(H) Marshall University	WV	Public	7,400
(H) West Virginia University	WV	Public	7,272
Escuela de Medicina San Juan Bautista	PR	Nonprofit	9,700
(H) Ponce School of Medicine	PR	Nonprofit	16,998
(H) Universidad Central del Caribe	PR	Nonprofit	15,789
(H) University of Puerto Rico-Medical Sciences Campus	PR	Public	5,516
(H) University of Sacred Heart**	PR	Nonprofit	
Optometry			
(H) University of Alabama at Birmingham	AL	Public	3,498
(H) Southern California College of Optometry	CA	Nonprofit	13,725
(H) University of California-Berkeley	CA	Public	3,969
(H) Southeastern University of the Health Sciences	FL	Nonprofit	8,900
(H) Illinois College of Optometry	IL	Nonprofit	17,992
(H) Indiana University-Bloomington	IN	Public	4,241
(H) New England College of Optometry	MA	Nonprofit	17,460
(H) Ferris State University	M!	Public	6,728
(H) University of Missouri-Saint Louis		Public	9,776
(H) SUNY College of Optometry	NY	Public	8,570
(H) Ohio State University-Main Campus	ОН	Public	6,810
(H) Northeastern State University	ок	Public	3,703
(H) Pacific University	OR	Nonprofit	15,350
(H) Pennsylvania College of Optometry	PA	Nonprofit	13,585
(H) Southern College of Optometry	TN	Nonprofit	12,100
(H) University of Houston-University Park	TX	Public	2,550
(H) Inter American University School of Optometry	PR	Nonprofit	12,200

First-professional program and institution	State	Control of institution	Tuition and required fees
			Dollars
Osteopathic Medicine			
(H) College of Osteopathic Medicine of the Pacific	CA	Nonprofit	18,380
(H) Southeastern University of the Health Sciences	FL	Nonprofit	13,600
(H) University of Osteopathic Medicine and Health Sci	IA IA	Nonprofit	17,720
(H) Chicago College of Osteopathic Medicine	1 IL	Nonprofit	15,618
(H) University of New England	ME	Nonprofit	18,200
(H) Michigan State University	MI	Public	9,030
(H) Kirksville College of Osteopathic Medicine	МО	Nonprofit	19,600
(H) University of Health Sciences	. MO	Nonprofit	16,545
(H) University of Medicine and Dentistry of New Jersey	NJ	Public	12,128
(H) New York Institute of Technology-Old Westbury	NY	Nonprofit	17,000
(H) Ohio University Main Campus	ОН	Public	9,840
(H) The College of Osteopathic Medicine of OSU**	ОК	Public	
Lake Erie College of Osteopathic Medicine	PA	Nonprofit	18,500
(H) Philadelphia College of Osteopathic Medicine	PA	Nonprofit	20,670
(H) University of North Texas-Hith Sci Ctr at Ft Worth	TX	Public	7,075
(H) West Virginia School of Osteopathic Medicine	wv	Public	7,400
Pharmacy			
(H) Auburn University Main Campus	AL	Public	2,388
(H) Samford University	AL	Nonprofit	10,000
(H) University of Arkansas for Medical Sciences	AR	Public	3,020
(H) University of Arizona	AZ	Public	1,778
(H) University of California-San Francisco	CA	Public	3,839
(H) University of Southern California	CA	Nonprofit	17,256
(H) University of the Pacific**	CA	Nonprofit Public	1 044
(H) University of Colorado riealth Sciences Center	CO	Nonprofit	4,344 8,705
(H) Howard University (H) Florida Agricultural and Mechanical University	FL	Public	2,725
(H) Southeastern University of the Health Sciences	FL.	Nonprofit	8,850
(H) University of Florida	FL	Public	2,720
(H) Mercer University	GA	Nonprofit	10,755
(H) University of Georgia	GA	Public	2,528
(H) Drake University	IA IA	Nonprofit	13,430
(H) University of lowa		Public	2,992
(H) Idaho State University	ID ID	Public	2,430
(H) University of Illinois at Chicago	IL	Public	4,368
(H) Butler University	IN	Nonprofit	13,360
(H) Purdue University-Main Campus	IN	Public	2,696
(H) University of Kansas Main Campus	KS	Public	1,920
(H) University of Kentucky	КҮ	Public	2,278
(H) Xavier University	LA	Nonprofit	8,700
(H) Massachusetts College of Pharmacy & Allied Hith Sc	MA	Nonprofit	11,520
(H) Northeastern University**	, MA	Nonprofit	
(H) University of Maryland Baltimore Professional Schs	MD	Public	5,424
(H) Ferris State University	MI	Public	6,728
(H) University of Michigan-Ann Arbor	MI	Public	8,813
(H) University of Minnesota Twin Cities	MN	Public	5,536
(H) St Louis College of Pharmacy	МО	Nonprofit	8,850
(H) University of Missouri-Kansas City	МО	Public	5,476
(H) University of Mississippi Main Campus	MS	Public	1,996
(H) Campbell University Inc	NC	Nonprofit	9,561
(H) University of North Carolina At Chapel Hill	NC NC	Public	2,376
(H) North Dakota State University Main Campus	ND ND	Public	1,796
(H) Creighton University	NE NE	Nonprofit	10,782

First-professional program and institution	State	Control of institution	Tuition and required fees
			Dollars
Pharmacy - continued .		-	
(II) Heiseselts of Nebeselts Medical Conto	NIT!	Public	4 000 -
(H) University of Nebraska Medical Center (H) Rutgers University-New Brunswick	NE NJ	Public	4,223 5,429
(H) Rutgers University-New Brunswick (H) University of New Mexico-Main Campus	NM	Public	1,788
(H) Albany College of Pharmacy	H NY	Nonprofit	9,100
(H) Saint John's University-New York	NY	Nonprofit	16,612
(H) SUNY at Buffalo	NY	Public	5,063
(H) Ohio State University-Main Campus	ОН	Public	4,932
(H) University of Cincinnati-Main Campus	ОН	Public	5,688
(H) University of Toledo	ОН	Public	4,564
(H) University of Oklahoma Health Sciences Center	ок	Public	5,140
(H) Duquesne University	PA	Nonprofit	9,000
(H) Philadelphia College of Pharmacy and Science	PA	Nonprofit	11,250
(H) Temple University	PA	Public	7,608
(H) University of Pittsburgh-Main Campus	PA	Public	7,700
(H) University of Rhode Island	RI	Public	3,882
(H) Medical University of South Carolina	SC	Public	2,200
(H) University of South Carolina at Columbia	SC	Public	3,484
(H) University of Tennessee-Memphis	TN	Public	3,677
(H) Texas Southern University	TX	Public	2,164
(H) The University of Texas at Austin	TX	Public	2,051
(H) University of Utah	UT	Public	1,868
(H) Virginia Commonwealth University	VA	Public	4,575
(H) University of Washington	WA	Public	3,978
(H) University of Wisconsin-Madison	_ wi	Public	3,530
(H) West Virginia University	wv	Public	2,942
Podiatry			
(H) California College of Podiatric Medicine**	CA	Non-rofit	
(H) Barry University	FL	Nonprofit Nonprofit	18,540
(H) University of Osteopathic Medicine and Health Sci	IA	Nonprofit	16,640
(H) Dr William Scholl College of Podiatric Medicine	in in	Nonprofit	16,060
(H) New York College of Podiatric Medicine	NY	Nonprofit	18,940
(H) Ohio College of Podiatric Medicine	ОН	Nonprofit	16,500
(H) Pennsylvania College of Podiatric Medicine	PA	Nonprofit	18,442
Thestory			
Theology			
(H) Samford University	AL	Nonprofit	5,720
(H) Selma University**	AL	Nonprofit	
(H) Southern Christian University	AL	Nonprofit	4,095
(H) Fuller Theological Seminary**	AZ	Nonprofit	†
Western Seminary-Phoenix	AZ	Nonprofit	2,400
(H) American Baptist Seminary of the West	CA	Nonprofit	6,045
Armenian Bible College**	CA	Nonprofit	
(H) Azusa Pacific University	CA	Nonprofit	3,438
Bernadean University**	CA	Nonprofit	
Bethel Theological Seminary West	CA	Nonprofit	6,360
Bethesda Christian University	CA	Nonprofit	2,600
(H) Biola University	CA	Nonprofit	6,456
Booker T Crenshaw Christian Col & Sch Ministry Inc**	CA	Nonprofit	
California Union University	CA	Nonprofit	1,600
Chinese for Christ Theological Seminary	CA	Nonprofit	2,520
Chong Shim College & Theological Seminary	CA	Nonprofit	2,600



First-professional program and institution	State	Control of institution	Tuition and required fees
			Dollars
Theology - continued			
Christian Witness Theological Seminary**	CA	Nonprofit	
H) Church Divinity School of the Pacific	CA	Nonprofit	7,100
H) Dominican School of Philosophy and Theology	CA	Nonprofit	5,640
H) Franciscan School of Theology	CA	Nonprofit	5,690
H) Fuller Theological Seminary	CA	Nonprofit	7,596
H) Golden Gate Baptist Seminary**	CA	Nonprofit	
Great Commission Theological Seminary**	CA	Nonprofit	
H) Hebrew Union College California Branch**	CA	Nonprofit	
Institute of Buddhist Studies, Inc	CA	Nonprofit	3,600
International Christian Education College**	CA	For-profit	
International Christian University and Seminary	CA	Nonprofit	1,140
(H) International School of Theology	CA	Nonprofit	6,330
International Theological Seminary**	CA	Nonprofit	
H) Jesuit School of Theology at Berkeley	CA	Nonprofit	6,800
K P C A Presbyterian Theological Seminary	CA	Nonprofit	2,240
Kernel University**	CA	Nonprofit	
Logos Evangelical Seminary**	CA	Nonprofit	
(H) Mennonite Brethren Bible Seminary	CA	Nonprofit	5,563
(H) Pacific Lutheran Theological Seminary	CA	Nonprofit	4,400
(H) Pacific School of Religion	CA	Nonprofit	5,898
Reformed Presbyterian Seminary**	CA	Nonprofit	
Saint Johns Seminary	CA	Nonprofit	7,400
(H) Saint Patrick's Seminary	CA	Nonprofit	6,050
(H) San Francisco Theological Seminary	CA	Nonprofit	5,250
(H) School of Theology at Claremont	CA	Nonprofit	7,090
Shiloh Bible College	CA	Nonprofit	1,350
(H) Sierra University**	CA	Nonprofit	
Son Light School of Theology**	CA	Nonprofit	
(H) Starr King School for Ministry	CA	Nonprofit	5,544
(H) The Master's College * *	CA	Nonprofit	
Vision Christian University**	CA	Nonprofit	
Western Conservative Baptist Seminary-San Jose	CA	Nonprofit	5,400
(H) Westminster Theological Seminary	CA	Nonprofit	6,053
World Evangelism Bible Col & Sem**	CA		
World Mission Theological Seminary**	CA	Nonprofit	
Yuin University	CA	For-profit	2,300
(H) Denver Conservative Baptist Seminary	co	Nonprofit	5,688
(H) Iliff School of Theology	со	Nonprofit	7,320
(H) Saint Thomas Seminary	co	Nonprofit	6,600
(H) Holy Apostles College and Seminary	СТ	Nonprofit	3,900
(H) Yale University	СТ	Nonprofit	10,350
(H) Catholic University of America	DC	Nonprofit	13,534
(H) De Sales School of Theology	DC	Nonprofit	4,500
(H) Dominican House Studies	DC	Nonprofit	4,500
(H) Howard University	DC	Nonprofit	8,705
(H) Oblate College	DC	Nonprofit	4,560
(H) Wesley Theological Seminary	DC	Nonprofit	7,455
Evangelical Bible Seminary**	FL	Nonprofit	1
Faith Theological Seminary and Christian College	FL	Nonprofit	1,500
Florida Baptist Schools	FL	Nonprofit	680
Gulf Coast Seminary**	FL	Nonprofit	-
International Seminary	FL	Nonprofit	2,000
Reformed Theological Seminary	FL	Nonprofit	4,500
(H) Saint Vincent de Paul Regional Seminary	FL	Nonprofit	6,500
St Petersburg Theological Seminary**	FL	Nonprofit	+
(H) Trinity College of Florida	FL	Nonprofit	3,840

First-professional program and institution	State	Control of institution	Tuition and required fees
			Dollars
Theology - continued			
		Na	5 500
Yeshivah Gedolah Rabbinical College	FL FL	Nonprofit	5,500 1,320
Zoe College Inc	GA	Nonprofit Nonprofit	5,445
(H) Columbia Theological Seminary	GA	Nonprofit	8,200
(H) Entory University	GA	Nonprofit	2,130
Georgia Baptist College Immanuel Baptist Theological Seminary**	GA	Nonprofit	2,100
	GA	Nonprofit	4,155
(H) Interdenominational Theological Center Luther Rice Seminary	GA	Nonprofit	2,512
(H) International College and Graduate School of Theology	—— Hi	Nonprofit	2,325
(H) Faith Baptist Bible College and Seminary	IA I	Nonprofit	4,752
Mid-America Reformed Seminary**	IA I	Nonprofit	
(H) University of Dubuque	IA	Nonprofit	5,410
(H) Wartburg Theological Seminary	IA I	Nonprofit	3,300
(H) Bethany Theological Seminary	IL	Nonprofit	4,608
Brisk Rabbinical College **	IL	Nonprofit	
(H) Catholic Theological Union at Chicago	IL	Nonprofit	7,740
(H) Chicago Theological Seminary	IL.	Nonprofit	4,959
(H) Garrett-Evangelical Theological Seminary	IL IL	Nonprofit	6,840
Hebrew Theological College	IL	Nonprofit	7,320
(H) Lincoln Christian College and Seminary	IL IL	Nonprofit	3,544
(H) Loyola University of Chicago	IL.	Nonprofit	7,080
(H) Lutheran School of Theology at Chicago	IL	Nonprofit	3,500
(H) McCormick Theological Seminary	- IL	Nonprofit	5,055
(H) Meadville-Lombard Theological School	1L	Nonprofit	11,955
(H) North Park College and Theological Seminary	IL	Nonprofit	5,790
(H) Northern Baptist Theological Seminary	IL	Nonprofit	4,500
(H) Seabury-Western Theological Seminary	IL	Nonprofit	8,540
(H) Telshe Yeshiva-Chicago	IL	Nonprofit	7,300
(H) Trinity Evangelical Divinity School	1L	Nonprofit	7,218
(H) University of Chicago	IL	Nonprofit	12,267
(H) University of Saint Mary of the Lake Mundelein Sem	L	Nonprofit	9,925
(H) Anderson University	IN	Nonprofit	5,160
(H) Christian Theological Seminary	IN	Nonprofit	4,152
(H) Concordia Theological Seminary	IN	Nonprofit	5,014
(H) Earlham College	IN	Nonprofit	4,614
(H) Goshen Biblical Seminary	IN	Nonprofit	3,994
(H) Grace Theological Seminary**	IN	Nonprofit	
Indiana Christian University	IN	Nonprofit	2,160
(H) Mennonite Biblical Seminary	IN	Nonprofit	3,994
(H) Saint Meinrad School of Theology	IN_	Nonprofit	6,548
Trinity Theological Seminary & Coll of the Bible	IN_	Nonprofit	1,405
(H) University of Notre Dame	IN	Nonprofit	15,690
(H) Central Baptist Theological Seminary	KS	Nonprofit	4,460
Kansas City College and Bible School	KS	Nonprofit	2,925
(H) Asbury Theological Seminary	KY	Nonprofit	6,090
(H) Lexington Theological Seminary	KY	Nonprofit	3,770
(H) Louisville Presbyterian Theological Seminary	KY	Nonprofit	5,265
(H) Southern Baptist Theological Seminary	KY	Nonprofit	1,475
Louisiana Baptist University**	LA	Nonprofit	1.000
(H) New Orleans Baptist Theological Seminary	LA_	Nonprofit	1,200
(H) Notre Dame Seminary Graduate School of Theology	LA LA	Nonprofit	5,276
Union Baptist Theological Seminary	LA	Nonprofit	380
(H) Andover Newton Theological School	MA	Nonprofit	5,780
(H) Boston University	MA	Nonprofit	7,194
(H) Episcopal Divinity School	MA	Nonprofit	9,200
(H) Gordon-Conwell Theological Seminary	MA	Nonprofit	7,428



First-professional program and institution	State	Control of institution	Tuition and required fees
			Dollars
Theology - continued			
H) Harvard University	MA	Nonprofit	11,684
H) Pope John XXIII National Seminary	MA	Nonprofit	11,700
H) Weston School of Theology	MA	Nonprofit	7,000
H) Mount Saint Marys College	MD	Nonprofit	6,970
H) Ner Israel Rabbinical College**	MD	Nonprofit	
H) Saint Marys Seminary and University	MD	Nonprofit	7,670
H) Washington Bible College	MD	Nonprofit	4,866
H) Washington Theological Union	MD	Nonprofit	7,500
H) Bangor Theological Seminary	ME	Nonprofit	6,351
Bangor Theological Seminary in Portland	ME	Nonprofit	6,351
H) Andrews University	MI	Nonprofit	3,673
H) Calvin Theological Seminary	MI	Nonprofit	4,333
Detroit Baptist Theological Seminary**	MI	Nonprofit	,000
	MI	Nonprofit	5,016
	MI	Nonprofit	5,030
(H) Sacred Heart Major Seminary Ss. Cyril and Methodius Seminary		Nonprofit	4,945
	MI	Nonprofit	1,200
Theological School of the Protestant Reform Church	MI	Nonprofit	4,645
(H) Western Theological Seminary	MI	Nonprofit	3,200
(H) Yeshiva Gedolah Rabbinical College	MN	Nonprofit	4,785
(H) Bethel Theological Seminary	MN	Nonprofit	4,785
Central Baptist Theological Seminary**		Nonprofit	3,975
(H) Luther Northwestern Theological Seminary	MN		8,925
(H) Saint John's University	MN	Nonprofit	
(H) United Theological Seminary	MN	Nonprofit	5,670 9,140
(H) University of St Thomas	MN MO	Nonprofit	6,780
(H) Aquinas Institute of Theology	MO	Nonprofit Nonprofit	4,499
(H) Assemblies of God Theological Seminary	MO MO	Nonprofit	3,770
(H) Calvary Bible College	MO MO	Nonprofit	6,045
(H) Concordia Seminary	MO	Nonprofit	4,693
(H) Covenant Theological Seminary	MO	Nonprofit	5,200
(H) Eden Theological Seminary	MO		7,290
(H) Kenrick Glennon Seminary		Nonprofit Nonprofit	1,200
(H) Midwestern Baptist Theological Seminary	MO	<u>-</u>	
(H) Nazarene Theological Seminary	MO	Nonprofit	1,953
(H) Saint Louis University Main Campus	MO	Nonprofit	3,840
(H) Saint Paul School of Theology	MO	Nonprofit	7,905
(H) Reformed Theological Seminary	MS	Nonprofit	4,435
(H) Wesley Biblical Seminary	MS	Nonprofit	4,110
(H) Duke University	NC	Nonprofit	7,420
(H) Gardner-Webb University	NC NC	Nonprofit	4,500
(H) Livingstone College	NC NC	Nonprofit	2,800
Reformed Theological Seminary	NC NC	Nonprofit	4,435
(H) Southeastern Baptist Theological Seminary	NC NC	Nonprofit	1,100
(H) Beth Medrash Govoha	NJ	Nonprofit	2,875
(H) Drew University	NJ NJ	Nonprofit	8,526
(H) New Brunswick Theological Seminary	NJ	Nonprofit	6,510
(H) Princeton Theological Seminary	NJ	Nonprofit	6,335
(H) Seton Hall University	NJ	Nonprofit	9,888
Academy for Jewish Religion	NY	Nonprofit	6,000
All Saints University of America, Inc.	NY	Nonprofit	1,500
Bnai Arugath Habosem**	NY _	Nonprofit	ļ
(H) Christ the King Seminary	NY	Nonprofit	4,442
(H) Colgate Rochester-Bexley-Crozer	NY	Nonprofit	6,652
(H) Darkei No'Am Rabbinical College**	NY _	Nonprofit Nonprofit	9,086
(H) General Theological Seminary	l NY		



Table 4.--Tuition and required fees for full-time, full-year students in first-professional programs in postsecondary institutions, by program, institution, state or other area, and control of institution: Academic Year 1993-94 - continued

First-professional program and institution	State	Control of institution	Tuition and required fees
			Dollars
Theology – continued	- -		
(H) Kehilath Yakov Rabbinical Seminary	NY	Nonprofit	4,000
(H) Maryknoll School of Theology**	NY	Nonprofit	4,000
(H) Mesivta of Eastern Parkway-Yeshiva Zichron Meilech**	NY	Nonprofit	
(H) Mesivta Torah Vodaath Rabbinical Seminary	NY	Nonprofit	4,515
(H) Mesivtha Tifereth Jer Amr	NY	Nonprofit	2,700
Mid-America Baptist Theological Seminary	NY	Nonprofit	1,000
(H) Mirrer Yeshiva Cent Institute	NY	Nonprofit	2,400
(H) New York Theological Seminary	NY	Nonprofit	6,270
(H) Nyack College	NY	Nonprofit	6,356
(H) Rabbinical Academy Mesivta Rabbi Chaim Berlin	. NY	Nonprofit	4,750
(H) Rabbinical Seminary of America	NY	Nonprofit	4,000
(H) Rabbinical Seminary of M'Kor Chaim	NY	Nonprofit	2,000
(H) Saint Johns University-New York	NY	Nonprofit	8,670
(H) Saint Josephs Seminary and College	NY	Nonprofit	1,100
(H) Saint Vladimirs Orthodox Theological Seminary	NY	Nonprofit	3,320
(H) Seminary of the Immaculate Conception	NY	Nonprofit	6,555
(H) St Bernard's Institute	NY	Nonprofit	6,434
(H) Talmudical Institute of Upstate New York	NY	Nonprofit	4,350
Unification Theological Seminary	NY	Nonprofit	5,160
(H) Union Theological Seminary Yeshiva Eshei Yiroel**	NY	Nonprofit	11,313
	NY	Nonprofit	0.000
(H) Yeshiva Karlin Stolin (H) Yeshiva Shaar Hatorah**	NY NY	Nonprofit	3,600
(H) Yeshivath Zichron Moshe	NY	Nonprofit	
(H) Ashland University	ОН	Nonprofit Nonprofit	0
(H) Athenaeum of Ohio	ОН	Nonprofit	4,410 7,200
(H) Cincinnati Bible College & Seminary	ОН ОН	Nonprofit	4,800
(H) Hebrew Union College-Jewish Institute of Religion	ОН	Nonprofit	7,000
Payne Theological Seminary	ОН	Nonprofit	3,000
(H) Pontifical College Josephinum	OH OH	No profit	6,319
(H) Rabbinical College Telshe	ОН	Nonprofit	4,000
(H) Saint Mary Seminary	ОН	Nonprofit	5,860
(H) Trinity Lutheran Seminary	ОН	Nonprofit	5,927
(H) United Theological Seminary**	ОН	Nonprofit	-
(H) Winebrenner Theological Seminary	ОН	Nonprofit	4,984
(H) Oral Roberts University**	OK	Nonprofit	
(H) University of Biblical Studies and Seminary	ок	Nonprofit	1,320
(H) Mount Angel Seminary	OR	Nonprofit	4,650
Multnomah School of Bible	OR	Nonprofit	6,080
(H) Western Conservative Baptist Seminary	OR	Nonprofit	5,400
(H) Western Evangelical Seminary	OR	Nonprofit	6,555
(H) Academy of the New Church	PA	Nonprofit	3,777
(H) Baptist Bible College and Seminary	PA	Nonprofit	4,248
(H) Biblical Theological Seminary	PA	Nonprofit	4,591
Calvary Baptist Theological Seminary	PA	Nonprofit	3,150
Christ the Saviour Seminary	PA	Nonprofit	2,100
(H) Eastern Baptist Theological Seminary	PA	Nonprofit	6,270
(H) Evangelical School of Theology	PĀ	Nonprofit	4,215
(H) Lancaster Theological Seminary	PA	Nonprofit	5,007
(H) Lutheran Theological Seminary at Gettysburg	PA	Nonprofit	4,494
(H) Lutheran Theological Seminary at Philadelphia	PA	Nonprofit	5,136
Moravian Theological Seminary	PA	Nonprofit	6,500
Philadelphia Theological Seminary	PA PA	Nonprofit	4,020
(H) Pittsburgh Theological Seminary	PA	Nonprofit	5,906
Reconstructionist Rabbinical College (H) Reformed Prochetories The Journal Continues	PA	Nonprofit	6,527
(H) Reformed Presbyterian Theological Seminary	PA	Nonprofit	2,790



First-professional program and institution	State	Control of institution	Tuition and required feet
			Dollars
"heology continued			
H) Saint Vincent Seminary	PA	Nonprofit	6,770
Seminary of the East	PA	Nonprofit	5,610
H) St Charles Borromeo Seminary	PA	Nonprofit	5,500
St Tikhon Theological Seminary	PA	Nonprofit Nonprofit	2,060
H) Trinity Episcopal School for Ministry	PA PA	Nonprofit	4,100 7,600
H) Westminster Theological Seminary	PA·	Nonprofit	4,600
H) Yeshivath Beth Moshe	SC SC	Nonprofit	4,380
Bob Jones University	SC SC	Nonprofit	6,335
H) Columbia Bible College and Seminary	SC SC	Nonprofit	1,220
Cummins Memorial Theological Seminary	sc	Nonprofit	4,260
H) Erskine College and Seminary	SC SC	Nonprofit	3,970
H) Lutheran Theological Southern Seminary	SD	Nonprofit	5,970
H) North American Baptist Seminary H) Church of God School of Theology	TN	Nonprofit	3,960
H) Church of God School of Theology H) Emmanuel School of Religion	TN	Nonprofit	3,420
	TN	Nonprofit	5,661
	TN	Nonprofit	5,130
	TN	Nonprofit	900
H) Mid America Baptist Seminary H) Tennessee Temple University	TN	Nonprofit	2,740
H) University of the South	TN	Nonprofit	8,532
H) Abilene Christian University	TX	Nonprofit	5,736
H) Austin Presbyterian Theological Seminary		Nonprofit	4,675
H) Baptist Missionary Association Theological Sem	TX	Nonprofit	1,260
(H) Criswell College	TX	Nonprofit	2,830
(H) Dallas Theological Seminary	TX	Nonprofit	5,370
(H) Episcopal Theological Seminary of the Southwest	TX	Nonprofit	7,500
(H) Houston Graduate School of Theology	TX	Nonprofit	4,500
Institute/Eastern Orthodox**	TX	Nonprofit	
(H) Oblate School of Theology	TX	Nonprofit	6,035
(H) Southern Methodist University	TX	Nonprofit	6,884
(H) Southwestern Baptist Theological Seminary**	TX	Nonprofit	
H) Texas Christian University	TX	Nonprofit	5,754
Union Baptist Bible College**	TX	Nonprofit	
(H) University of Saint Thomas	TX	Nonprofit	5,000
Baptist Theological Seminary at Richmond	VA	Nonprofit	3,520
(H) Eastern Mennonite College and Seminary	VA	Nonprofit	4,520
(H) Liberty University	VA	Nonprofit	3,960
(H) Protestant Episcopal Theological Seminary in VA	VA	Nonprofit	5,100
(H) Regent University	VA	Nonprofit	6,333
Richmond Virginia Seminary	VA	Nonprofit	2,000
(H) Union Theological Seminary in Virginia	VA	Nonprofit	5,550
Virginia Seminary & College	VA	Nonprofit	1,330
(H) Virginia Union University	VA	Nonprofit	4,222
(H) Fuller Theological Seminary**	WA	Nonprofit	
Northwest Baptist Seminary	· WA	Nonprofit	5,130
Immanuel Lutheran College	WI	Nonprofit	1,020
(H) Maranatha Baptist Bible College Inc**	WI	Nonprofit	
(H) Nashotah House	WI	Nonprofit	7,750
(H) Sacred Heart School of Theology	WI	Nonprofit	6,500
Saint Francis Seminary	WI	Nonprofit	5,200
Evangelical Seminary of P.R.**	PR	Nonprofit	
Seminario Evangelico de Puerto Rico	PR	Nonprofit	4,052
			<u> </u>

First-professional program and institution	State	Control of institution	Tuition and required fees
			Dollars
Veterinary Medicine			
(H) Auburn University Main Campus	AL	Public	2,490
(H) Tuskegee University	AL	Nonprofit	7,780
(H) University of California-Davis	CA	Public	3,967
(H) Colorado State University	co	Public	7,546
(H) University of Florida	FL	Public	6,580
(H) University of Georgia	GA	Public	2,910
(H) Iowa State University	IA	Public	5,160
(H) University of Illinois at Urbana	- IL	Public	6,440
(H) Purdue University-Main Campus	IN	Public	6,760
(H) Kansas State University of Agriculture and App Sci	KS	Public	4,275
(H) Louisiana St Univ & Agrl & Mech & Hebert Laws Ctr	LA	Public	4,452
(H) Tufts University	MA	Nonprofit	23,430
(H) Michigan State University	MI	Public	9,202
(H) University of Minnesota Twin Cities	MN	Public	7,599
(H) University of Missouri-Columbia	MO	Public	7,020
(H) Mississippi State University	MS	Public	5,002
(H) North Carolina State University at Raleigh	NC	Public	2,359
(H) Cornell University-NY State Statutory Colleges	NY	Public	11,582
(H) Ohio State University-Main Campus	ОН	Public	6,810
(H) Oklahoma State University-Main Campus	OK	Public	4.664
(H) Oregon State University	OR	Public	6,603
(H) University of Pennsylvania	PA	Nonprofit	18,150
(H) University of Tennessee-Knoxville	TN	Public	4,158
(H) Texas A & M University	TX	Public	5,836
(H) Virginia Polytechnic Institute and State Univ	VA	Public	7,694
(H) Washington State University	WA	Public	6,480
(H) University of Wisconsin-Madison	ŴI	Public	8,109
Other or Undefined First-Professional Programs			
<u></u>			
(H) National College of Naturopathic Medicine	OR	Nonprofit	11,100
(H) Bastyr College	WA	Nonprofit	12,500

⁽H) Higher education institution, that is, accredited at the college level by an agency recognized by the Secretary, U.S. Department of Education.

SOURCE: U.S. Department of Education, National Center for Education Statistics, Integrated Postsecondary Education Data System (IPEDS), "Institutional Characteristics" survey, 1993–94.



Nonrespondent - Institution did not provide information on basic student charges.

Glossary

<u>Academic year</u>. The period of time generally extending from September to June and usually equated to two semesters or trimesters, three quarters, or the period covered by a 4-1-4 plan.

Board charge. The charge for an academic year for meals, for a specified number of days (or meals) per week. (In this report, when a combined room and board plan is offered at an institution, the cost is reported under "Room," and an asterisk (*) is found under "Board." The combined charge is not part of the calculation to determine average charges.

First-professional program. A program that requires all of the following to satisfy completion: (1) completion of the academic requirements to begin practice in the profession; (2) at least 2 years of college work prior to entering the program; and (3) a total of at least 6 academic years of college work to complete the degree program, including prior required college work plus the length of the professional program itself.

Full-time student.

Undergraduate: A student enrolled for 12 or more semester credits, 12 or more quarter credits, or 24 or more contact hours a week each term.

Graduate: A student enrolled for 9 or more semester credits, or 9 or more quarter credits.

First-Professional: As defined by the institution.

Full-year student. A student who attends an institution for a full academic year (see Academic year).

<u>Graduate student</u>. A student who holds a bachelor's or first-professional degree, or equivalent, and is taking courses at the postbaccalaureate level. These students may or may not be enrolled in graduate programs.

In-district student. A student who is a legal resident of the locality in which he or she attends school and thus is entitled to reduced tuition charges if offered by the institution. (In this report, institutions with a triple asterisk (***) to the right of their name charge tuition and required fees to in-district students that are at least 10 percent lower than the charge to in-state students.) This code is found in the 2-year and public less-than-2-year tables only, since 4-year schools generally do not have separate in-district charges.

In-..tate student. A student who is a legal resident of the state in which he or she attends school.

Meals per week. See Board charge.

Out-of-state student. A student who is not a legal resident of the state in which he or she attends school.

<u>Private</u>, <u>for-profit institution</u>. A private institution in which the individual(s) or agency in control receives compensation other than wages, rent or other expenses for the assumption of risk.



161

<u>Private institution</u>. An educational institution controlled by a private individual(s) or by a nongovernmental agency, usually supported primarily by other than public funds, and operated by other than publicly elected or appointed officials.

<u>Private, nonprofit institution</u>. A private institution in which the individual(s) or agency in control receives no compensation, other than from wages, rent, or other expenses for the assumption of risk. These include both independent nonprofit schools and those affiliated with a religious organization.

<u>Public.</u> An educational institution whose programs and activities are operated by publicly elected or appointed school officials and that is supported primarily by public funds.

Residence. A person's permanent address determined by such evidence as a driver's license or voter registration. For entering freshmen, residence may be the legal residence of a parent or guardian.

Room charge. The charge for an academic year for rooming accommodations of a typical student sharing a room with one other student.

Tuition and required fees.

Tuition: Tuition is the amount of money charged to students for instructional services. Tuition may be charged per term, per course, or per credit. (Note: the tuition charges shown in this publication are for a full academic year.)

Required fees: Required fees are all fixed sum charges to students for items not covered by tuition and that are required of such a large proportion of all students that the student who does not pay the charge is an exception. This figure does not include such items as books, lab fees, or transportation expenses.

<u>Undergraduate student</u>. A student enrolled in a 4- or 5-year bachelor's degree program, in an associate's degree program, or in a vocational or technical program below the baccalaureate.



162

United States
Department of Education
Washington, DC 20208-5652

Official Business Penalty for Private Use, \$300 Postage and Fees Paid
U.S. Department of Education
Permit No. G-17

Fourth Class Special Special Handling

MS-5725 NES-94-223 (57035)
TED BRANDHORST
DIRECTOR, ERIC PROCESSING AND
REFERENCE FACILITY
ARC PROFESSIONAL SERVICES GROUP
1301 PICCARD DRIVE, SUITE 300
ROCKVILLE MD 20850-4305



